Guide to the 2016 Cooperative Congressional Election Survey

Data Release No. $2^1\,$

Stephen Ansolabehere, PI Harvard University Brian Schaffner, co-PI University of Massachusetts Amherst Sam Luks, co-PI

You Gov

August 2017

The 2016 Cooperative Congressional Election Study was supported by the National Science Foundation Award # 1559125.

¹Data Release 1 occurred on March 2017, and corresponds to the 2016 CCES Common Content. Data Release 2 occurred on August 4, 2017 and corresponds to the 2016 CCES Common Content with vote validation appended.

Contents

| Acknowledgments | 4 |
|-----------------------------------------------------------------------------------------------------------------------------------------------------------------------------------------------------------------------------------------------------------------------|------------|
| Referencing the Study | 6 |
| Part I | 7 |
| Introduction | 7 |
| State Sample Sizes | 9 |
| Table of AAPOR Response Rates | 11 |
| Part II | 12 |
| Sampling Methodology Sampling and Sample Matching Theoretical Background for Sample Matching Sampling Frame and Target Sample Stratification and Matching Weighting Using Weights Accuracy of the CCES Sample | |
| Part III | 23 |
| Common Content Sample Identifiers Profile Pre-election Post-election Vote Validation | |
| Part IV | 129 |
| Contextual Variables Pre-Election Survey Contextual Variables Post-Election Survey Contextual Variables Senate Governors | 134 138 |

| House | |
|-----------------|-----|
| Part V | 163 |
| Cross-reference | 163 |

Acknowledgments

This project is the collaborative effort of 60 research teams and organizations. Individual teams had their own principal investigators and research groups and designed their own team surveys. The teams and their Principal Investigators are:

| Team | Principal Investigator |
|---------------------------------------------|-----------------------------------|
| American University | Liz Suhay |
| Arizona State University | Valerie Hoekstra |
| Brigham Young University | Chris Karpowitz, Jeremy Pope |
| Campaign Finance Task Force | Jeff Milyo |
| Columbia University | Alex Hertel-Fernandez |
| Duke University 1 | Alexandra Cooper |
| Duke University 2 | Alexandra Cooper |
| Fordham University | Costas Panagopoulos |
| Florida State University | Brad Gomez |
| George Washington University 1 | John Sides |
| George Washington University 2 | Kim Gross |
| Harvard University 1 | Steve Ansolabehere |
| Harvard University 2 | Steve Ansolabehere |
| Harvard University 3/Stanford University | Dustin Tingley, Mike Tomz |
| Indiana University 1 | Chris DeSante |
| Indiana University 2 | Ted Carmines, Chris DeSante |
| Louisiana State University/Skidmore College | Kathleen Searles, Chris Mann |
| MIT 1 | Charles Stewart |
| MIT 2 | Andrea Campbell |
| Nazarbayev University | Jee-Kwang Park |
| New York University | Pat Egan |
| Notre Dame University | Geoff Layman |
| Notre Dame University | Gary Hollibaugh |
| Reed College | Paul Gronke |
| Rutgers University | David Redlawsk |
| Texas A&M | Kirby Goidel |
| Texas Tech/Appalachian State | Seth McKee, Dan Smith, Will Hicks |
| Tulane University | Mirya Holman |
| UC Davis | Chris Hare |
| UC Merced | Alex Theodoridis |
| UC Riverside | Jennifer Merolla |
| UNC Charlotte | Cherie Maestas |
| University of Colorado | Jennifer Wolak |
| University of Delaware 1 | Paul Brewer |
| • | Continued on next page |

 Table 1: Teams and Principal Investigators

Continued on next page

| Team | Principal Investigator |
|-------------------------------------------------|---------------------------------|
| | |
| University of Delaware 2 | Paul Brewer |
| University of Delaware 3 | David Wilson |
| University of Georgia | Keith Poole |
| University of Houston | Scott Clifford, Justin Kirkland |
| University of Illinois | Cara Wong |
| University of Iowa 2 | Brian Lai |
| University of Maryland | Antoine Banks |
| University of Massachusetts Amherst 1 | Rebecca Lisi |
| University of Massachusetts Amherst 2 | Brian Schaffner |
| University of Massachusetts Boston 3 | Travis Johnston |
| University of Miami | Joseph Uscinski |
| University of Michigan | Nancy Burns, Don Kinder |
| University of Michigan/Duke University | Nancy Burns, Ashley Jardina |
| University of Minnesota | Joanne Miller |
| University of Mississippi | Conor Dowling |
| University of Missouri | Jeff Milyo |
| University of Montreal | Marc Hooghe |
| University of Virginia | Adam Hughes |
| UT Austin 1 | Daron Shaw |
| UT Austin 2 | Brian Roberts |
| UT Dallas | Harold Clarke |
| Vanderbilt University | Cindy Kam |
| William and Mary | Ron Rapoport |
| Yale University 1 | Greg Huber, Andrew Gooch |
| Yale University 2/Wesleyan U/U Minnesota Duluth | John Henderson |

Table 1 – continued from previous page

Stephen Ansolabehere served as the Principal Investigator for the overall project, Brian Schaffner and Sam Luks served as co-Principal Investigators, and Elizabeth Salazar at Harvard served as the Project Administrators. All teams contributed to the Common Content; Stephen Ansolabehere and Brian Schaffner coordinated the development of the Common Content questionnaire. Doug Rivers at YouGov provided general guidance for the sample design. Special thanks to Marissa Shih of YouGov, who served as project manager for the CCES. Thanks also to Steffen Weiss, Jason Cowden, Ruohnan Hu, Julissa Martinez, Jennifer Dechnicz, Diana Rujoiu, Mircea Dumitru, Alin Orman, Crina Voda, Alexandru Ionescu, Madalina Batu, and Mihail Mandroc for their work organizing, preparing, and processing the team surveys. Finally, thanks to Ivelisse Cuevas Molina, Shiro Kuriwaki, and Kattalina Berriochoa for their work in preparing this guide.

The Institute for Quantitative Study of the Social Sciences and the Dean of the Faculty of Arts and Sciences at Harvard provided essential research support for this project, as did each of the universities and research organizations sponsoring a team.

Referencing the Study

For research that uses the Common Content, the reference follows the ICPSR protocol:

Ansolabehere, Stephen and Brian F. Schaffner, COOPERATIVE CONGRES-SIONAL ELECTION STUDY, 2016: COMMON CONTENT. [Computer File] Release 2: August 4, 2017. Cambridge, MA: Harvard University [producer] http://cces.gov.harvard.edu

As individual teams use their datasets for publication and make their datasets available, referencing the team content will follow the same protocol:

[Name of Team Principal Investigator], COOPERATIVE CONGRESSIONAL ELECTION STUDY, 2016: [TEAM NAME] CONTENT. [Computer File] Release: [Date]. [Location of Team]. [producer] http://cces.gov.harvard.edu

Part I

Introduction

The Cooperative Congressional Election Study, or CCES, seeks to study how Americans view Congress and hold their representatives accountable during elections, how they voted and their electoral experiences, and how their behavior and experiences vary with political geography and social context. This study constructed a very large sample capable of capturing variation across a wide variety of legislative constituencies. In fact, the state-level samples are sufficiently large as to measure with a reasonable degree of precision the distribution of voters' preferences within most states.

The 2016 CCES involved 60 teams, yielding a Common Content sample of 64,600 cases. The subjects for this study were recruited during the fall of 2016. Each research team purchased a 1,000 person national sample survey, conducted by YouGov of Redwood City, CA. Interviews for the 2016 survey were conducted in two waves. The pre-election wave of the questionnaire was in the field from September 28 to November 7; the post-election wave was in the field from November 9 to December 14. Each survey has approximately 120 questions. For each survey of 1,000 persons, half of the questionnaire was developed and controlled entirely by each individual research team, and half of the questionnaire is devoted to Common Content. The Common Content consists of the questions common to all team modules and has a sample size equal to the total sample size of all team modules combined. Most of the 60 teams purchased 1,000 person surveys, though a few teams purchased additional cases to increase their sample size and size of the Common Content. All cases were selected through the Internet and YouGov constructed matched random samples for this study.

Data Release 1 occurred on March 3, 2017. Data for this study is archived and available at the Harvard University Dataverse. A subsequent release will include vote validation for all respondents.

The 2016 CCES is part of an on-going study. The Cooperative Congressional Election Study formed in 2006 to study congressional elections and representation using very large scale national surveys, building off of the 2005 MIT Public Opinion Research and Training Lab (PORTL) study. The CCES has been conducted in every year since 2006 and has received support from the National Science Foundation for all even-year surveys from 2010 onward.

This guide describes the methodology behind the overall study and the measures and variables developed for the Common Content of the 2016 study. There are five parts to the 2016 CCES Common Content – sample identifiers (including state and congressional district), profile questions (largely demographic), pre-election questions, post-election questions, and contextual data (including candidate names and parties, election results, and roll call votes). This codebook provides question wordings, values, and frequencies presented of the variables for the 2016 Common Content dataset. Each Team Module has its own dataset and codebook, which will be posted to the Dataverse by July, 2018.

The criteria for inclusion of a question in the Common Content were three-fold. First, what questions would naturally be of interest to scholars researching Congress, representation, and elections? Items such as approval of Congress, approval of the individual Senator or House Member, Partisanship, Ideology, views on the economy and war, and voting behavior, as well as demographic characteristics of voters fall into this category. Second, what questions did a large number of teams want to include in the study? For example, a number of research teams expressed interests in studying roll call voting behavior of members of Congress. Another cluster of teams wanted a more extensive battery of questions on religion, which led the CCES to expand beyond the usual questions asked by the ANES. Third, what phenomena can only be measured with a large survey? The very large sample for the Common Content provides the opportunity to study legislative constituencies – states and congressional districts – as well as voters within those constituencies, to study very rare or low frequency events or very small populations, and to measure with fairly high accuracy interactions. An example of content included in the common for this reason is the battery of questions on problems encountered when voting. Such problems occur at the frequency of about 2 or 3 percent, are enough to present voting rights issues, but too small to be measured in standard surveys.

State Sample Sizes

| State | FIPS | Cases |
|------------------------|------|-------|
| Alabama | 1 | 792 |
| Alaska | 2 | 115 |
| Arizona | 4 | 1507 |
| Arkansas | 5 | 538 |
| California | 6 | 6021 |
| Colorado | 8 | 1,022 |
| Connecticut | 9 | 732 |
| Delaware | 10 | 267 |
| District of Columbia | 11 | 192 |
| Florida | 12 | 4988 |
| Georgia | 13 | 2062 |
| Hawaii | 15 | 200 |
| Idaho | 16 | 326 |
| Illinois | 17 | 2634 |
| Indiana | 18 | 1397 |
| Iowa | 19 | 688 |
| Kansas | 20 | 541 |
| Kentucky | 21 | 933 |
| Louisiana | 22 | 689 |
| Maine | 23 | 329 |
| Maryland | 24 | 1200 |
| Massachusetts | 25 | 1442 |
| Michigan | 26 | 2110 |
| Minnesota | 27 | 1083 |
| Mississippi | 28 | 409 |
| Missouri | 29 | 1309 |
| Montana | 30 | 191 |
| Nebraska | 31 | 370 |
| Nevada | 32 | 695 |
| New Hampshire | 33 | 376 |
| New Jersey | 34 | 1831 |
| New Mexico | 35 | 383 |
| New York | 36 | 4320 |
| North Carolina | 37 | 2004 |
| North Dakota | 38 | 126 |
| Ohio | 39 | 2698 |
| Oklahoma | 40 | 624 |
| Oregon | 41 | 1022 |
| Continued on next page | | |

Table 2: State Sample Sizes

| State | FIPS | Cases |
|----------------|------|-------|
| Pennsylvania | 42 | 3524 |
| Rhode Island | 44 | 212 |
| South Carolina | 45 | 857 |
| South Dakota | 46 | 167 |
| Tennessee | 47 | 1215 |
| Texas | 48 | 4462 |
| Utah | 49 | 531 |
| Vermont | 50 | 132 |
| Virginia | 51 | 2008 |
| Washington | 53 | 1444 |
| West Virginia | 54 | 429 |
| Wisconsin | 55 | 1354 |
| Wyoming | 56 | 99 |

Table 2 – continued from previous page

Table of AAPOR Outcome Rates

| | Common (YouGov Sample) | Common (External Sample) | Common (Total) |
|----------------------------------------------------------------------------------------|------------------------------|--------------------------------|-------------------|
| Interview (Category 1) | | | |
| Complete Partial | 53939 7177 | 52443 22692 | 106382 29869 |
| Eligible, non-interview (Category 2) Refusal | 2519 | 5210 | 7729 |
| Unknown eligibility, non-interview (Category 3) No answer | 64997 | 557367 | 622364 |
| Not eligible (Category 4) Out of sample – other strata than originally coded | 982 | 43822 | 44804 |
| Total email addresses used | 129614 | 681534 | 811148 |
| I=Complete Interviews (1.1) | 53939 | 52443 | 106382 |
| P=Partial Interviews (1.2) | 7177 | 22692 | 29869 |
| R=Refusal and breakoff (2.1) | 2519 | 5210 | 7729 |
| NC=Non Contact (2.2) | 0 | 0 | 0 |
| O=Other (2.0, 2.3) | 0 | 0 | 0 |
| Estimate of e is based on proportion of eligible households among all numbers for | 0.985 | 0.647 | 0.763 |
| which a definitive determination of status was obtained (a very conservative | | | |
| estimate). This will be used if you do not enter a different estimate in line 62. | (4007 | 5572(7 | (222)(4 |
| UH=Unknown household (3.1) UO=Unknown other (3.2, 3.9) | 64997 0 | 557367 0 | 622364 0 |
| 00-01Kh0wh 01kh (3.2, 3.9) | 0 | 0 | 0 |
| Response Rate 1 | | | |
| I/(I+P) + (R+NC+O) + (UH+UO) | 0.419 | 0.082 | 0.139 |
| Response Rate 2 | | | |
| (I+P)/(I+P) + (R+NC+O) + (UH+UO) | 0.475 | 0.118 | 0.178 |
| Response Rate 3 | | | |
| I/((I+P) + (R+NC+O) + e(UH+UO)) | 0.423 | 0.119 | 0.172 |
| Response Rate 4 (I+P)/((I+P) + (R+NC+O) + e(UH+UO)) | 0.479 | 0.170 | 0.220 |
| (1+1)/((1+1) + (K+KC+O) + C(OH+OO)) | 0.479 | 0.170 | 0.220 |
| Cooperation Rate 1 | | | |
| I/(I+P)+R+O) | 0.848 | 0.653 | 0.739 |
| Cooperation Rate 2 | | | |
| $\frac{(I+P)/((I+P)+R+O))}{(I+P)+R+O)}$ | 0.960 | 0.935 | 0.946 |
| Cooperation Rate 3 $I'((1+R)+P)$ | 0.949 | 0.652 | 0.720 |
| I/((I+P)+R)) Cooperation Rate 4 | 0.848 | 0.653 | 0.739 |
| (I+P)/((I+P)+R)) | 0.960 | 0.935 | 0.946 |
| | | | |
| Refusal Rate 1 | | | |
| $\frac{R}{((I+P)+(R+NC+O)+UH+UO))}$ | 0.020 | 0.008 | 0.010 |
| Refusal Rate 2 $P/((I+P)+(P+N(C+O) + \alpha(I)H + IIO))$ | 0.020 | 0.012 | 0.012 |
| $\frac{R}{((I+P)+(R+NC+O) + e(UH + UO))}$ Refusal Rate 3 | 0.020 | 0.012 | 0.012 |
| R/((I+P)+(R+NC+O)) | 0.040 | 0.065 | 0.054 |
| | | | |
| Contact Rate 1 | | | |
| (I+P)+R+O/(I+P)+R+O+NC+(UH+UO) | 0.495 | 0.126 | 0.188 |
| Contact Rate 2 $(I+P) + P + O + NC + - (I+I+LO)$ | 0.400 | 0.102 | 0.222 |
| (I+P)+R+O / (I+P)+R+O+NC + e(UH+UO) Contact Rate 3 | 0.499 | 0.182 | 0.233 |
| (I+P)+R+O / (I+P)+R+O+NC | 1.000 | 1.000 | 1.000 |
| | 1.000 | 1.000 | 1.000 |

|

Part II

Sampling Methodology

The 2016 CCES survey was conducted over the Internet by YouGov. The Common Content was asked of 64,600 adults interviewed in October 2016 (for pre-election data), and in November 2016 (for post-election data). The sampling method uses YouGov?s matched random sample methodology.

Sampling and Sample Matching

Sample matching is a methodology for selection of "representative" samples from nonrandomly selected pools of respondents. It is ideally suited for Web access panels, but could also be used for other types of surveys, such as phone surveys. Sample matching starts with an enumeration of the *target population*. For general population studies, the target population is all adults, and can be enumerated through the use of the decennial Census or a high quality survey, such as the American Community Survey. In other contexts, this is known as the *sampling frame*, though, unlike conventional sampling, the sample is *not* drawn from the frame. Traditional sampling, then, selects individuals from the sampling frame at random for participation in the study. This may not be feasible or economical as the contact information, especially email addresses, is not available for all individuals in the frame and refusals to participate increase the costs of sampling in this way.

Sample selection using the matching methodology is a two-stage process. First, a random sample is drawn from the target population. We call this sample the **target sample**. Details on how the target sample is drawn are provided below, but the essential idea is that this sample is a true probability sample and thus representative of the frame from which it was drawn. However, YouGov is not able to contact these individuals directly. Therefore, the second step is that for each member of the target sample, we select one or more matching members from our pool of opt-in respondents. This is called the **matched sample**. Matching is accomplished using a large set of variables that are available in consumer and voter databases for both the target population and the opt-in panel.

The purpose of matching is to find an available respondent who is as similar as possible to the selected member of the target sample. The result is a sample of respondents who have the same measured characteristics as the target sample. Under certain conditions, described below, the matched sample will have similar properties to a true random sample. That is, the matched sample mimics the characteristics of the target sample. It is, as far as we can tell, representative of the target population (because it is similar to the target sample).

When choosing the matched sample, it is necessary to find the closest matching respondent in the panel of opt-ins to each member of the target sample. Various types of matching could be employed: exact matching, propensity score matching, and proximity matching. Exact matching is impossible if the set of characteristics used for matching is large and, even for a small set of characteristics, requires a very large panel (to find an exact match). Propensity score matching has the disadvantage of requiring estimation of the propensity score. Either a propensity score needs to be estimated for each individual study, so the procedure is automatic, or a single propensity score must be estimated for all studies. If large numbers of variables are used the estimated propensity scores can become unstable and lead to poor samples.

YouGov employs the proximity matching method. For each variable used for matching, we define a distance function, d(x,y), which describes how "close" the values x and y are on a particular attribute. The overall distance between a member of the target sample and a member of the panel is a weighted sum of the individual distance functions on each attribute. The weights can be adjusted for each study based upon which variables are thought to be important for that study, though, for the most part, we have not found the matching procedure to be sensitive to small adjustments of the weights. A large weight, on the other hand, forces the algorithm toward an exact match on that dimension.

Theoretical Background for Sample Matching

To understand better the sample matching methodology, it may be helpful to think of the target sample as a simple random sample (SRS) from the target population. The SRS yields unbiased estimates because the selection mechanism is unrelated to particular characteristics of the population. The efficiency of the SRS can be improved by using stratified sampling in place of simple random sampling. SRS is generally less efficient than stratified sampling because the size of population subgroups varies in the target sample.

Stratified random sampling partitions the population into a set of categories that are believed to be more homogeneous than the overall population, called strata. For example, we might divide the population into race, age, and gender categories. The cross-classification of these three attributes divides the overall population into a set of mutually exclusive and exhaustive groups or strata. Then an SRS is drawn from each category and the combined set of respondents constitutes a stratified sample. If the number of respondents selected in each strata is proportional to their frequency in the target population, then the sample is self-representing and requires no additional weighting.

The intuition behind sample matching is analogous to stratified sampling: if respondents who are similar on a large number of characteristics tend to be similar on other items for which we lack data, then substituting one for the other should have little impact upon the sample. This intuition can be made rigorous under certain assumptions.

Assumption 1: Ignorability. Panel participation is assumed to be ignorable with respect to the variables measured by survey conditional upon the variables used for matching. What this means is that if we examined panel participants and non-participants who have exactly the same values of the matching variables, then on average there would be no difference between how these sets of respondents answered the survey. This does not imply that panel participants and non-participants are identical, but only that the differences are captured by the variables used for matching. Since the set of data used for matching is quite extensive, this is, in most cases, a plausible assumption.

Assumption 2: Smoothness. The expected value of the survey items given the variables used for matching is a smooth function. Smoothness is a technical term meaning that the function is continuously differentiable with bounded first derivative. In practice, this means that that the expected value function does not have any kinks or jumps.

Assumption 3: Common Support. The variables used for matching need to have a distribution that covers the same range of values for panelists and non-panelists. More precisely, the probability distribution of the matching variables must be bounded away from zero for panelists on the range of values (known as the support) taken by the non-panelists. In practice, this excludes attempts to match on variables for which there are no possible matches within the panel. For instance, it would be impossible to match on computer usage because there are no panelists without some experience using computers.

Under Assumptions 1-3, it can be shown that if the panel is sufficiently large, then the matched sample provides consistent estimates for survey measurements. The sampling variances will depend upon how close the matches are if the number of variables used for matching is large. In this study, over 150,000 respondents to YouGov's Internet surveys were used for the pool from which to construct the matches for the final sample.

Sampling Frame and Target Sample

YouGov employed a combination of two frames. The first stage used a sampling frame of U.S. Citizens from the the 2012 American Community survey, including data on age, race, gender, education, marital status, number of children under 18, family income, employment status, citizenship, state, and metropolitan area. The frame was constructed by stratified sampling from the full 2012 ACS sample with selection within strata by weighted sampling with replacement (using the person weights on the public use file). Data on congressional districts was matched to this frame from Census tables. Data on voter registration status, turnout, and vote choice was matched from the 2012 Current Population survey and 2012 national and state exit polls.

The second stage used a sampling frame of U.S. Citizens from the 2010 American Community Survey with a similar set of variables. Data on reported 2010 voter registration and turnout from the November 2010 Current Population Survey and on reported 2008 voter registration and turnout from the November 2008 Current Population Survey was matched to this frame using a weighted Euclidean distance metric. Data on religion, church attendance, born again or evangelical status, news interest, party identification and ideology was matched from the 2007 Pew U.S. Religious Landscape Survey. The target sample was selected by stratification by age, race, gender, education, and voter registration, and by simple random sampling within strata.

Stratification and Matching

The sample drawn for the CCES were chosen from the YouGov Panel, along with the My-Points, Research Now, SSI, and GMI panels using a five-way cross-classification (age x gender x race x education x state). All respondents who completed the pre-election survey were re-invited to the post-election survey. The final set of completed pre-election interviews (numbering approximately 87,389, after quality controls were applied) were then matched to the target frame, using a weighted Euclidean distances metric.

The following distance function was used for the match:

```
fmatch <- function(target, pool) {</pre>
    25 * (abs(target$age - pool$age)/20) + #4
   5 * (target$race3 != pool$race3) + #3
   8 * (abs(target$educyrs - pool$educyrs)/4) + #2.5
   10 * (I(target$educyrs == 10) != I(pool$educyrs == 10)) + #2.5
   10 * (I(target$educyrs == 12) != I(pool$educyrs == 12)) + #2.5
    2 * (I(target$educyrs < 14) * I(target$race3 != 1) != I(pool$educyrs < 14) * I(pool
   4 * (target$gender != pool$gender) +
    (mat.employ[target$employ, pool$employ]/3) +
    (2 * mat.ideo5[target$ideo5, pool$ideo5]) +
    (3 * mat.pid5b[target$pid5b, pool$pid5b]) +
    1 * (mat.bornagain[target$bornagain, pool$bornagain]) +
   2 * (I(target$ideo5 \%in\% c(1,5)) != I(pool$ideo5 \%in\% c(1,5))) +
   15 * (target$votereg != pool$votereg) +
   25 * (target$tookpost != pool$tookpost)
    }
```

- Gender: respondent's gender
- Age: respondent's age in years
- Race3: categorical race variable with categories white/other, black, and Hispanic/Latino
- Educyrs: years of education
- Newsint: interest in politics
- Employ: employment status
- Bornagain: evangelical or born again status
- Pid5b: baseline party identification (from July 2012) with categories, Democrat, Independent leaning Democrat, Independent, Independent leaning Republican, Republican, and other
- Ideo5: 5-point ideology
- Tookpost: respondent took both waves of the survey

For unordered variables, matrices of distances were used, as indicated above.

Weighting

For each team and the common content, the matched cases were then weighted to the sampling frame using entropy balancing. The sample is weighted to adjust for any remaining imbalance that exists among the matched sample. Such imbalance results from the fact that the closest match for a particular individual from the target sample is not necessarily a perfect match across all demographics. The matched cases and the frame were combined and the combined cases were balanced on multiple moment conditions. The moment conditions included age, gender, education, race, voter registration, ideology, baseline party ID, born again status, political interest, plus their interactions. The resultant weights were then post-stratified by age, gender, education, race, and voter registration status, as needed. Additionally, for the common content, the weights were post-stratified across states and statewide political races. Weights larger than 15 in the common content were trimmed and the final weights normalized to equal sample size. The team data weights were trimmed at 7.

Using Weights

Note that the 2016 CCES Common Content includes weights for both the Pre Election and Post Election waves of the study. We recommend the use of "commonweight_vv_post" any time researchers use variables from the Post Election wave of the study. Otherwise, researchers should use the "commonweight_vv" variable to weight the data.

Note that the dataset also includes the weights "commonweight" and "commonweight_post". These weights were calculated before the vote validation, and are therefore somewhat less desirable than "commonweight_vv_post" and "commonweight_vv". Nevertheless, we include them in the dataset for scholars who wish to replicate analyses they conducted with the data posted prior to the vote validation.

Finally, "commonweight_vv_lgbt" should be used for any analyses that make use of variables "sexuality" or "trans".

Accuracy of the CCES Sample

The large sample of the CCES provides allows us to validate the sampling by comparing the state level samples within the survey with the actual election results.

Comparison of the CCES with actual election results provides internal checks on the quality of the sample and responses. Specifically, we can aggregate (using the weights commonweights in the 2016 study) to the state level questions on vote for President (2016 CC16_410a), Governor (2016 CC16_411), U.S. Senator (2016 CC16_413c), and other statewide offices (2016 CC16_413a and CC16_413b). The overall relationship between Democratic share of the actual vote and Democratic share of the survey reported vote is shown in the Figures 1 - 5. For example, in Figure 1 we see the CCES estimate of the two-party vote for president

along with 95% confidence intervals constructed robust standard errors to account for the sampling weights. For each state, the presidential vote estimate falls along the 45-degree line, indicating that the CCES estimate of the presidential vote share is very close to the actual vote share for that state. The subsequent plots show the same relationships for other offices. In most cases, the actual two-party vote share falls within the 95% confidence intervals for the CCES estimates.

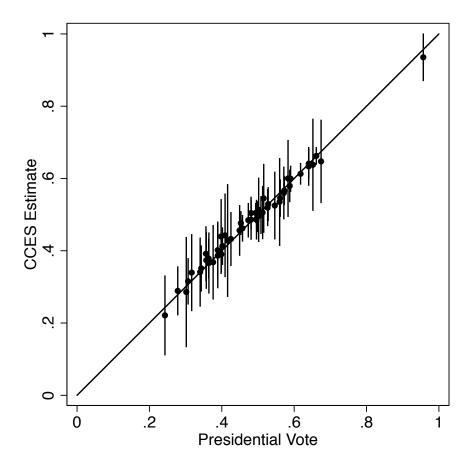


Figure 1: Presidential Vote Accuracy Plot, 2016

The difference between the Democratic percent of the two party vote for each office in the sample and the actual results measures the error. That error is due to sampling and to bias. The simple difference is the Democratic party bias, the squared error is the mean squared error, and the square root of the MSE is a measure of the standard error. The average (across states) MSE, Root MSE, and Democratic Bias for each office are shown in Table 3. The partisan bias in the sample is less than one percentage point for all offices except Secretary of State. The Mean Squared Error is approximately the same size as the theoretically derived Sampling Standard Error, indicating that there is no evidence of systematic bias or of inflation of the precision of the estimates. The overall relationship between Democratic share of the actual vote and Democratic share of the survey reported vote is shown in the Figures 1-5.

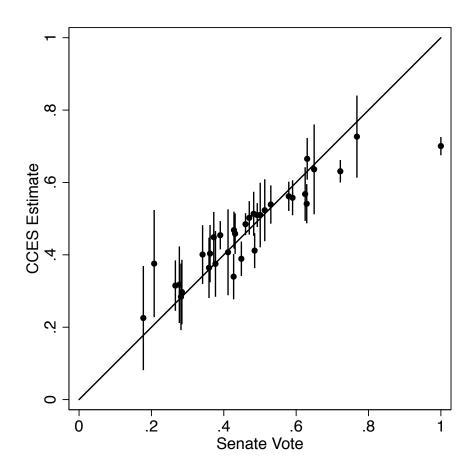


Figure 2: Senate Vote Accuracy Plot, 2016

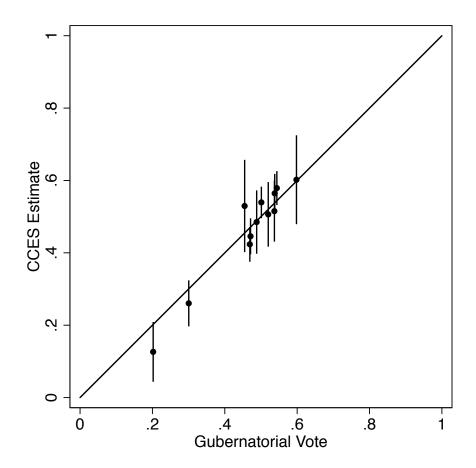


Figure 3: Gubernatorial Vote Accuracy Plot, 2016

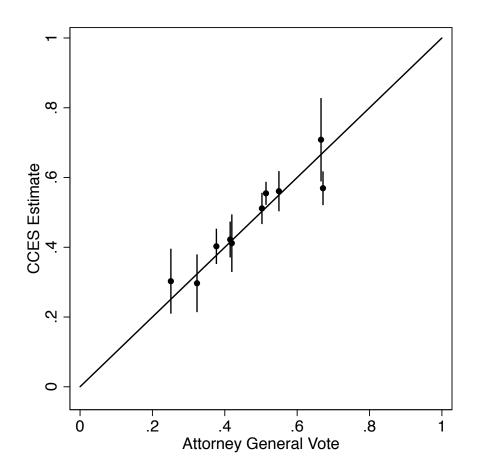


Figure 4: Attorney General Vote Accuracy Plot, 2016

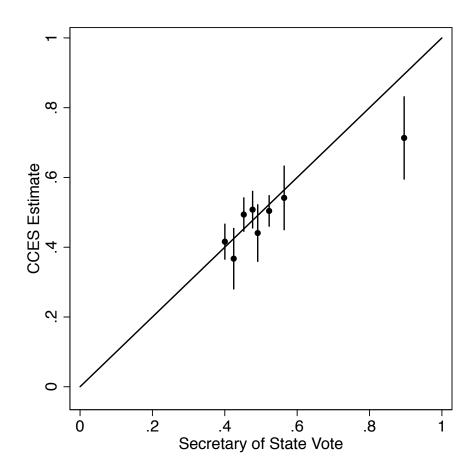


Figure 5: Secretary of State Vote Accuracy Plot, 2016

The square root of the Mean Squared Error is an alternative estimate of the standard error. The usual estimate assumes that the only source of error comes from random sampling. The variance of the error across surveys (in this case states) includes possible measurement error, such as that caused by question wording, and sample biases, caused by non-response or misreporting.

| Table 3: Survey Accuracy in 2016 CCES Sample for Statewide Offices | | | | |
|--------------------------------------------------------------------|------------|-------------|-------------|---------------|
| | Avg. | Root | Avg. | Expected |
| | Error | MSE | Freq | St. Error |
| Office | (DEM Bias) | (St. Error) | (Responses) | (Avg. Sample) |
| President | 0.25% | 1.59% | 786 | 1.78 |
| Governor | -0.40% | 4.05% | 527 | 2.17 |
| US Senator | -0.20% | 7.38% | 822 | 1.74 |
| Attorney General | 0.51% | 4.27% | 798 | 1.76 |
| Secretary of State | -3.05% | 7.32% | 798 | 1.76 |

Part III

Common Content

A tabulation of responses for each of the variables in the dataset are provided here. Contextual variables, i.e. variables that are not survey questions and were either added as text to fill in questions or added later, are tabulated in Part IV. The only exception to this separation is the vote validation variables, which we include in this section.

All counts are unweighted, raw counts. The tables distinguish between subtypes of missing data: missing due to respondent skipping and missing due to the question not being asked to the respondent (e.g. due to branching), although some inaccurate labeling *within* the missing data category may exist. Please consult the questionnaire to see the branching structure of the questions asked.

Variables with a warning mark (\triangle) are questions that were only asked of a non-random subset of the sample. Please make a note of this when analyzing these variable.

| commonweight | | Common Weight |
|----------------------------|-------|----------------------|
| | | |
| Min. | 0.00 | |
| 1st Qu. | 0.37 | |
| Median | 0.70 | |
| Mean | 1.00 | |
| 3rd Qu. | 1.16 | |
| Max. | 15.00 | |
| common- | | Common Weight (Dest) |
| ${ m weight}_{-}{ m post}$ | | Common Weight (Post) |
| | | |
| | | |
| Min. | 0.00 | |
| 1st Qu. | 0.38 | |
| Median | 0.64 | |
| Mean | 1.00 | |

Sample Identifiers

1.07

3rd Qu.

| cdid113 | Pre Election 113th/114th Congressional District Number |
|----------------------|---------------------------------------------------------|
| | |
| | |
| | |
| cdid115 | Pre Election 115th Congressional District Number |
| | |
| | |
| acumturfing | Dre Election County EIDS Code |
| countyfips | Pre Election County FIPS Code |
| | |
| | |
| countyname | Pre Election County Name |
| | |
| | |
| | |
| $input state_post$ | Post Election State Name |
| | |
| | |
| | |
| $cdid113_post$ | Post Election 113th/114th Congressional District Number |
| | |
| | |
| ${ m cdid115_post}$ | Post Election 115th Congressional District Number |

 $countyname_post$

Post Election County Name

Profile

In what year were you born?

| Min. | 1917.00 |
|---------|---------|
| 1st Qu. | 1955.00 |
| Median | 1967.00 |
| Mean | 1968.12 |
| 3rd Qu. | 1983.00 |
| Max. | 1998.00 |
| gender | |

Are you male or female?

| 29531 | 1 | Male |
|-------|---|-----------|
| 35069 | 2 | Female |
| 0 | 8 | skipped |
| 0 | 9 | not asked |

sexuality

Sexual Orientation

Gender

With which group do you most closely identify?

| 32152 | 1 | Heterosexual / straight |
|-------|----|-------------------------|
| 453 | 2 | Lesbian / gay woman |
| 1228 | 3 | Gay man |
| 1185 | 4 | Bisexual |
| 399 | 5 | Other |
| 803 | 6 | Prefer not to say |
| 27380 | 8 | skipped |
| 0 | 9 | not asked |
| 1000 | -1 | No Data |
| | | |

Have you ever undergone any part of a process (including any thought or action) to change your gender / perceived gender from the one you were assigned at birth? This may include steps such as changing the type of clothes you wear, name you are known by or undergoing surgery.

| 458 | 1 | Yes |
|-------|----|-------------------|
| 30142 | 2 | No |
| 388 | 3 | Prefer not to say |
| 32612 | 8 | skipped |
| 0 | 9 | not asked |
| 1000 | -1 | No Data |
| | | |

educ

Education

What is the highest level of education you have completed?

| 1971 | 1 | No HS |
|-------|---|----------------------|
| 16381 | 2 | High school graduate |
| 15685 | 3 | Some college |
| 7169 | 4 | 2-year |
| 14884 | 5 | 4-year |
| 8510 | 6 | Post-grad |
| 0 | 8 | skipped |
| 0 | 9 | not asked |
| | | |

edloan

Student debtor

Are you currently responsible for paying off a student loan? (Please indicate yes even if your student loan is currently in deferment.)

| 10752 | 1 | Yes |
|-------|-----|---------------|
| 42037 | 2 | No |
| 0 | 97 | Other |
| 0 | 98 | Don't know |
| 0 | 99 | None of these |
| 110 | 998 | skipped |
| 0 | 999 | not asked |
| 0 | -1 | No Data |

Are you registered to vote?

| 57066 | 1 | Yes |
|-------|---|------------|
| 6677 | 2 | No |
| 857 | 3 | Don't know |
| 0 | 8 | skipped |
| 0 | 9 | not asked |
| | | |

race

Race

White

Black

What racial or ethnic group best describes you?

| 46289 | 1 | White |
|-------|----|-----------------|
| 7926 | 2 | Black |
| 5238 | 3 | Hispanic |
| 2278 | 4 | Asian |
| 522 | 5 | Native American |
| 135 | 8 | Middle Eastern |
| 1452 | 6 | Mixed |
| 760 | 7 | Other |
| 0 | 98 | skipped |
| 0 | 99 | not asked |
| | | |

$multrace_1$

Please indicate the racial or ethnic groups that best describe you? (select all that apply)

| 21058 | 1 | selected |
|-------|---|--------------|
| 241 | 2 | not selected |
| 0 | 8 | skipped |
| 43301 | 9 | not asked |

$multrace_2$

Please indicate the racial or ethnic groups that best describe you? (select all that apply)

| 2264 | 1 | selected |
|-------|---|--------------|
| 546 | 2 | not selected |
| 0 | 8 | skipped |
| 61790 | 9 | not asked |

| 0 | 1 2 8 9 | selected not selected skipped not asked | |
|--------------|------------------|--------------------------------------------------|-------|
| $multrace_4$ | | | Asian |

Please indicate the racial or ethnic groups that best describe you? (select all that apply)

Please indicate the racial or ethnic groups that best describe you? (select all that apply)

| 1 | selected |
|---|--------------|
| 2 | not selected |
| 8 | skipped |
| 9 | not asked |
| | - |

| multrace_5 |
|------------|
|------------|

Please indicate the racial or ethnic groups that best describe you? (select all that apply)

| 779 | 1 | selected |
|-------|---|--------------|
| 648 | 2 | not selected |
| 0 | 8 | skipped |
| 63173 | 9 | not asked |

$multrace_8$

Middle Eastern

Native American

Please indicate the racial or ethnic groups that best describe you? (select all that apply)

| 119 | 1 | selected |
|-------|---|--------------|
| 788 | 2 | not selected |
| 0 | 8 | skipped |
| 63693 | 9 | not asked |

Don't know

None of these

Please indicate the racial or ethnic groups that best describe you? (select all that apply)

| 10 | 1 | selected |
|-------|---|--------------|
| 0 | 2 | not selected |
| 0 | 8 | skipped |
| 64590 | 9 | not asked |

$multrace_98$

Please indicate the racial or ethnic groups that best describe you? (select all that apply)

| 423 | 1 | selected |
|-------|---|--------------|
| 769 | 2 | not selected |
| 0 | 8 | skipped |
| 63408 | 9 | not asked |

multrace_99

Please indicate the racial or ethnic groups that best describe you? (select all that apply)

| 0 | 1 | selected |
|-------|---|--------------|
| 0 | 2 | not selected |
| 0 | 8 | skipped |
| 64600 | 9 | not asked |

hispanic

Hispanic

Are you of Spanish, Latino, or Hispanic origin or descent?

| 2257 | 1 | Yes |
|-------|---|-----------|
| 56893 | 2 | No |
| 212 | 8 | skipped |
| 5238 | 9 | not asked |

From which country or region do you trace your heritage or ancestry? (Check all that apply)

| 93 | 1 | selected |
|-------|---|--------------|
| 7456 | 2 | not selected |
| 0 | 8 | skipped |
| 57051 | 9 | not asked |

$Hispanic_origin_2$

From which country or region do you trace your heritage or ancestry? (Check all that apply)

| 2780 | 1 | selected |
|-------|---|--------------|
| 4769 | 2 | not selected |
| 0 | 8 | skipped |
| 57051 | 9 | not asked |

Hispanic_origin_3

From which country or region do you trace your heritage or ancestry? (Check all that apply)

| 2804 | 1 | selected |
|-------|---|--------------|
| 4745 | 2 | not selected |
| 0 | 8 | skipped |
| 57051 | 9 | not asked |

$Hispanic_{origin_4}$

From which country or region do you trace your heritage or ancestry? (Check all that apply)

| 1186 | 1 | selected |
|-------|---|--------------|
| 6363 | 2 | not selected |
| 0 | 8 | skipped |
| 57051 | 9 | not asked |

United States

Mexico

Puerto Rico

From which country or region do you trace your heritage or ancestry? (Check all that apply)

| 471 | 1 | selected |
|-------|---|--------------|
| 7078 | 2 | not selected |
| 0 | 8 | skipped |
| 57051 | 9 | not asked |

$Hispanic_{origin_6}$

From which country or region do you trace your heritage or ancestry? (Check all that apply)

| 217 | 1 | selected |
|-------|---|--------------|
| 7332 | 2 | not selected |
| 0 | 8 | skipped |
| 57051 | 9 | not asked |

$Hispanic_{origin_{7}}$

From which country or region do you trace your heritage or ancestry? (Check all that apply)

| 619 | 1 | selected |
|-------|---|--------------|
| 6930 | 2 | not selected |
| 0 | 8 | skipped |
| 57051 | 9 | not asked |

Hispanic_origin_8

From which country or region do you trace your heritage or ancestry? (Check all that apply)

| 344 | 1 | selected |
|-------|---|--------------|
| 7205 | 2 | not selected |
| 0 | 8 | skipped |
| 57051 | 9 | not asked |

South America

Central America

Dominican Republic

Hispanic_origin_9

From which country or region do you trace your heritage or ancestry? (Check all that apply)

| $77 \\ 7472 \\ 0 \\ 57051$ | 2 8 | selected not selected skipped not asked | |
|----------------------------|--------|--------------------------------------------------|-------------------------------------|
| His- panic_origin_10 | | | Spain |
| From which country or | region | n do you trace your heritage o | or ancestry? (Check all that apply) |
| 1080 | 1 | selected | |
| 6469 | 2 | not selected | |
| 0 | 8 | skipped | |
| 57051 | 9 | not asked | |

| His- | Other |
|--------------------------|-------|
| ${ m panic_origin_11}$ | Other |

From which country or region do you trace your heritage or ancestry? (Check all that apply)

| 515 7034 0 57051 | selected not selected skipped not asked | |
|---------------------------|--------------------------------------------------|--------------------------------------------------|
| His- panic_origin_12 | | I am not of Latino, Hispanic or Spanish Heritage |

From which country or region do you trace your heritage or ancestry? (Check all that apply)

| 42 | 1 | selected |
|-------|---|--------------|
| 7507 | 2 | not selected |
| 0 | 8 | skipped |
| 57051 | 9 | not asked |

34

From which country or region do you trace your heritage or ancestry? (Check all that apply)

| 27 | 1 | selected |
|-------|---|--------------|
| 2566 | 2 | not selected |
| 0 | 8 | skipped |
| 62007 | 9 | not asked |

$Asian_{origin_2}$

From which country or region do you trace your heritage or ancestry? (Check all that apply)

| 631 | 1 | selected |
|-------|---|--------------|
| 1962 | 2 | not selected |
| 0 | 8 | skipped |
| 62007 | 9 | not asked |

Asian_origin_3

From which country or region do you trace your heritage or ancestry? (Check all that apply)

| 711 | 1 | selected |
|-------|---|--------------|
| 1882 | 2 | not selected |
| 0 | 8 | skipped |
| 62007 | 9 | not asked |

$Asian_{origin_4}$

From which country or region do you trace your heritage or ancestry? (Check all that apply)

| 288 | 1 | selected |
|-------|---|--------------|
| 2305 | 2 | not selected |
| 0 | 8 | skipped |
| 62007 | 9 | not asked |

No Country in Particular

China

United States

Japan

From which country or region do you trace your heritage or ancestry? (Check all that apply)

| 384 | 1 | selected |
|-------|---|--------------|
| 2209 | 2 | not selected |
| 0 | 8 | skipped |
| 62007 | 9 | not asked |

$Asian_{origin_6}$

From which country or region do you trace your heritage or ancestry? (Check all that apply)

| 330 | 1 | selected |
|-------|---|--------------|
| 2263 | 2 | not selected |
| 0 | 8 | skipped |
| 62007 | 9 | not asked |

$Asian_origin_7$

From which country or region do you trace your heritage or ancestry? (Check all that apply)

| 150 | 1 | selected |
|-------|---|--------------|
| 2443 | 2 | not selected |
| 0 | 8 | skipped |
| 62007 | 9 | not asked |

Asian_origin_8

From which country or region do you trace your heritage or ancestry? (Check all that apply)

| 197 | 1 | selected |
|-------|---|--------------|
| 2396 | 2 | not selected |
| 0 | 8 | skipped |
| 62007 | 9 | not asked |

35

Philippines

Taiwan

Korea

Pakistan

Hmong

Cambodia

From which country or region do you trace your heritage or ancestry? (Check all that apply)

| 147 | 1 | selected |
|-------|---|--------------|
| 2446 | 2 | not selected |
| 0 | 8 | skipped |
| 62007 | 9 | not asked |

Asian_origin_10

From which country or region do you trace your heritage or ancestry? (Check all that apply)

| 41 | 1 | selected |
|-------|---|--------------|
| 2552 | 2 | not selected |
| 0 | 8 | skipped |
| 62007 | 9 | not asked |

Asian_origin_11

From which country or region do you trace your heritage or ancestry? (Check all that apply)

| 14 | 1 | selected |
|-------|---|--------------|
| 2579 | 2 | not selected |
| 0 | 8 | skipped |
| 62007 | 9 | not asked |

$Asian_origin_12$

From which country or region do you trace your heritage or ancestry? (Check all that apply)

| 18 | 1 | selected |
|-------|---|--------------|
| 2575 | 2 | not selected |
| 0 | 8 | skipped |
| 62007 | 9 | not asked |

Other

From which country or region do you trace your heritage or ancestry? (Check all that apply)

| 52 | 1 | selected |
|-------|---|--------------|
| 2541 | 2 | not selected |
| 0 | 8 | skipped |
| 62007 | 9 | not asked |

Asian_origin_14

From which country or region do you trace your heritage or ancestry? (Check all that apply)

| 227 | 1 | selected |
|-------|---|--------------|
| 2366 | 2 | not selected |
| 0 | 8 | skipped |
| 62007 | 9 | not asked |

Asian_origin_15

I am not of Asian Heritage

From which country or region do you trace your heritage or ancestry? (Check all that apply)

| 12 | 1 | selected |
|-------|---|--------------|
| 2581 | 2 | not selected |
| 0 | 8 | skipped |
| 62007 | 9 | not asked |

| employ |
|--------|
|--------|

Employment Status

Which of the following best describes your current employment status?

| 27908 | 1 | Full-time |
|-------|----|----------------------|
| 6956 | 2 | Part-time |
| 435 | 3 | Temporarily laid off |
| 3583 | 4 | Unemployed |
| 12860 | 5 | Retired |
| 3854 | 6 | Permanently disabled |
| 4852 | 7 | Homemaker |
| 2961 | 8 | Student |
| 1191 | 9 | Other |
| 0 | 98 | skipped |
| 0 | 99 | not asked |
| | | |

Phone service

hadjob

At any time over the past five years, have you had a job?

| 13502 | 1 | Yes |
|-------|---|-----------|
| 16189 | 2 | No |
| 51 | 8 | skipped |
| 34858 | 9 | not asked |

phone

Thinking about your phone service, do you have ...?

| 17413 | 1 | Both |
|-------|---|-----------|
| 12503 | 2 | Cell only |
| 1314 | 3 | Landline |
| 240 | 4 | No phone |
| 33130 | 8 | skipped |
| 0 | 9 | not asked |

internethome

Internet Access at Home

What best describes the access you have to the internet at home?

| 60782 | 1 | Broadband |
|-------|---|-----------|
| 968 | 2 | Dial-up |
| 2653 | 3 | None |
| 197 | 8 | skipped |
| 0 | 9 | not asked |

internetwork

Internet access at work

What best describes the access you have to the internet at work (or at school)?

| 39317 | 1 | Broadband |
|-------|---|-----------|
| 800 | 2 | Dial-up |
| 23236 | 3 | None |
| 1247 | 8 | skipped |
| 0 | 9 | not asked |

What is your marital status?

| 34495 | 1 | Married |
|-------|---|----------------------|
| 1021 | 2 | Separated |
| 6715 | 3 | Divorced |
| 2928 | 4 | Widowed |
| 16550 | 5 | Single |
| 2835 | 6 | Domestic partnership |
| 56 | 8 | skipped |
| 0 | 9 | not asked |

$\operatorname{pid7}$

pid7text

| 16251 | 1 | Strong Democrat |
|-------|----|----------------------------|
| 8618 | 2 | Not very strong Democrat |
| 8479 | 7 | Strong Republican |
| 6814 | 6 | Not very strong Republican |
| 6270 | 3 | Lean Democrat |
| 5554 | 5 | Lean Republican |
| 10493 | 4 | Independent |
| 2067 | 8 | Not sure |
| 34 | 98 | skipped |
| 20 | 99 | not asked |

pid3

3 point party ID $\,$

7 point Party ID

Generally speaking, do you think of yourself as a ...?

| 24881 | 1 | Democrat |
|-------|---|-------------|
| 15300 | 2 | Republican |
| 18238 | 3 | Independent |
| 2379 | 4 | Other |
| 3782 | 5 | Not sure |
| 20 | 8 | skipped |
| 0 | 9 | not asked |

In general, how would you describe your own political viewpoint?

| 5827 | 1 | Very liberal |
|-------|---|-------------------|
| 12555 | 2 | Liberal |
| 22040 | 3 | Moderate |
| 14351 | 4 | Conservative |
| 5042 | 5 | Very conservative |
| 4748 | 6 | Not sure |
| 37 | 8 | skipped |
| 0 | 9 | not asked |

pew_bornagain

Born Again (Pew version)

Would you describe yourself as a born-again or evangelical Christian, or not?

| 18186 | 1 | Yes |
|-------|---|-----------|
| 46371 | 2 | No |
| 43 | 8 | skipped |
| 0 | 9 | not asked |

pew_religimp

Importance of religion (Pew version)

How important is religion in your life?

| 23864 | 1 | Very important |
|-------|---|----------------------|
| 17275 | 2 | Somewhat important |
| 9998 | 3 | Not too important |
| 13429 | 4 | Not at all important |
| 34 | 8 | skipped |
| 0 | 9 | not asked |

Aside from weddings and funerals, how often do you attend religious services?

| 5101 | 1 | More than once a week |
|-------|---|-----------------------|
| 11521 | 2 | Once a week |
| 5332 | 3 | Once or twice a month |
| 9338 | 4 | A few times a year |
| 14708 | 5 | Seldom |
| 17860 | 6 | Never |
| 707 | 7 | Don't know |
| 33 | 8 | skipped |
| 0 | 9 | not asked |

pew_prayer

Frequency of Prayer (Pew version)

People practice their religion in different ways. Outside of attending religious services, how often do you pray?

| 17283 | 1 | Several times a day |
|-------|----|---------------------|
| 9929 | 2 | Once a day |
| 8095 | 3 | A few times a week |
| 1859 | 4 | Once a week |
| 4521 | 5 | A few times a month |
| 9686 | 6 | Seldom |
| 11714 | 7 | Never |
| 1447 | 8 | Don't know |
| 66 | 98 | skipped |
| 0 | 99 | not asked |

What is your present religion, if any?

| 22888 | 1 | Protestant |
|-------|----|---------------------------|
| 13880 | 2 | Roman Catholic |
| 870 | 3 | Mormon |
| 362 | 4 | Eastern or Greek Orthodox |
| 1546 | 5 | Jewish |
| 436 | 6 | Muslim |
| 621 | 7 | Buddhist |
| 299 | 8 | Hindu |
| 4025 | 9 | Atheist |
| 3993 | 10 | Agnostic |
| 11986 | 11 | Nothing in particular |
| 3621 | 12 | Something else |
| 73 | 98 | skipped |
| 0 | 99 | not asked |
| | | |

religpew_protestant

Protestant Church

To which Protestant church or group do you belong?

| 7178 | 1 | Baptist |
|-------|----|-------------------------------------------|
| 3221 | 2 | Methodist |
| 4906 | 3 | Nondenominational or Independent Church |
| 2412 | 4 | Lutheran |
| 1517 | 5 | Presbyterian |
| 1543 | 6 | Pentecostal |
| 1003 | 7 | Episcopalian |
| 832 | 8 | Church of Christ or Disciples of Christ |
| 536 | 9 | Congregational or United Church of Christ |
| 216 | 10 | Holiness |
| 194 | 11 | Reformed |
| 230 | 12 | Adventist |
| 300 | 13 | Jehovah's Witness |
| 1314 | 90 | Something else |
| 39198 | 98 | skipped |
| 0 | 99 | not asked |
| | | |

To which Baptist church do you belong, if any?

| 2858 | 1 | Southern Baptist Convention |
|-------|----|-----------------------------------------|
| 608 | 2 | American Baptist Churches in USA |
| 275 | 3 | National Baptist Convention |
| 52 | 4 | Progressive Baptist Convention |
| 1100 | 5 | Independent Baptist |
| 124 | 6 | Baptist General Conference |
| 386 | 7 | Baptist Missionary Association |
| 76 | 8 | Conservative Baptist Assoc. of America |
| 440 | 9 | Free Will Baptist |
| 453 | 10 | General Association of Regular Baptists |
| 1241 | 90 | Other Baptist |
| 56987 | 98 | skipped |
| 0 | 99 | not asked |
| | | |

| relig- | Methodist Church |
|----------------------|------------------|
| ${f pew_methodist}$ | Methodist Church |

To which Methodist church do you belong, if any?

| 2969 | 1 | United Methodist Church |
|-------|----|--------------------------------------|
| 124 | 2 | Free Methodist Church |
| 142 | 3 | African Methodist Episcopal |
| 48 | 4 | African Methodist Episcopal Zion |
| 62 | 5 | Christian Methodist Episcopal Church |
| 250 | 90 | Other Methodist Church |
| 61005 | 98 | skipped |
| 0 | 99 | not asked |
| | | |

| relig- | Nondenominational or Independent Church |
|--------------|-----------------------------------------|
| pew_nondenom | Nondenominational of independent Church |

To which kind of nondenominational or independent church do you belong, if any?

| 2058 | 1 | Nondenominational evangelical |
|-------|----|----------------------------------|
| 321 | 2 | Nondenominational fundamentalist |
| 395 | 3 | Nondenominational charismatic |
| 475 | 4 | Interdenominational |
| 1679 | 5 | Community church |
| 1078 | 90 | Other |
| 58594 | 98 | skipped |
| 0 | 99 | not asked |

religpew_lutheran

Lutheran Church

To which Lutheran church do you belong?

| 1052 | 1 | Evangelical Lutheran Church in America (ELCA) |
|-------|---|-----------------------------------------------|
| 863 | 2 | Lutheran Church, Missouri Synod |
| 203 | 3 | Lutheran Church, Wisconsin Synod |
| 480 | 4 | Other Lutheran Church |
| 62002 | 8 | skipped |
| 0 | 9 | not asked |
| | | |

religpew_presby

Presbyterian Church

To which Presbyterian church do you belong?

| 840 | 1 | Presbyterian Church USA |
|-------|----|---------------------------------|
| 343 | 2 | Presbyterian Church in America |
| 36 | 3 | Associate Reformed Presbyterian |
| 27 | 4 | Cumberland Presbyterian Church |
| 51 | 5 | Orthodox Presbyterian |
| 152 | 6 | Evangelical Presbyterian Church |
| 359 | 90 | Other Presbyterian Church |
| 62792 | 98 | skipped |
| 0 | 99 | not asked |

To which Pentecostal church do you belong?

| 583 | 1 | Assemblies of God |
|-------|----|--------------------------------------|
| 96 | 2 | Church of God Cleveland TN |
| 61 | 3 | Four Square Gospel |
| 194 | 4 | Pentecostal Church of God |
| 111 | 5 | Pentecostal Holiness Church |
| 180 | 6 | Church of God in Christ |
| 26 | 7 | Church of God of the Apostolic Faith |
| 40 | 8 | Assembly of Christian Churches |
| 108 | 9 | Apostolic Christian |
| 430 | 90 | Other Pentecostal Church |
| 62771 | 98 | skipped |
| 0 | 99 | not asked |

religpew_episcop

Episcopal Church

To which Episcopalian church do you belong?

| 839 | 1 | Episcopal Church in the USA |
|-------|----|---------------------------------------|
| 138 | 2 | Anglican Church (Church of England) |
| 15 | 3 | Anglican Orthodox Church |
| 18 | 4 | Reformed Episcopal Church |
| 103 | 90 | Other Episcopalian or Anglican Church |
| 63487 | 98 | skipped |
| 0 | 99 | not asked |

religpew_congreg

Congregational Church

To which congregational church do you belong?

- 513 1 United Church of Christ
- 55 2 Conservative Congregational Christian
- 33 3 National Association of Congregational Christians
- 106 90 Other Congregational
- 63893 98 skipped
 - 0 99 not asked

religpew_holiness

To which Holiness church do you belong?

| 42 | 1 | Church of the Nazarene |
|-------|----|-----------------------------------------|
| 12 | 2 | Wesleyan Church |
| 8 | 3 | Free Methodist Church |
| 6 | 4 | Christian and Missionary Alliance |
| 26 | 5 | Church of God (Anderson, Indiana) |
| 4 | 6 | Salvation Army, American Rescue workers |
| 207 | 90 | Other Holiness |
| 64295 | 98 | skipped |
| 0 | 99 | not asked |

religpew_reformed

Reformed Church

To which Reformed church do you belong?

| 84 | 1 | Reformed Church in America |
|-------|----|----------------------------|
| 88 | 2 | Christian Reformed Church |
| 95 | 90 | Other Reformed |
| 64333 | 98 | skipped |
| 0 | 99 | not asked |
| | | |

religpew_catholic

Catholic Church

To which Catholic church do you belong?

| 13725 | 1 | Roman Catholic Church |
|-------|----|---------------------------------|
| 138 | 2 | National Polish Catholic Church |
| 47 | 3 | Greek-rite Catholic |
| 177 | 4 | Armenian Catholic |
| 425 | 5 | Old Catholic |
| 365 | 90 | Other Catholic |
| 49723 | 98 | skipped |
| 0 | 99 | not asked |

To which Mormon church do you belong?

| 906 | 1 | The Church of Jesus Christ of Latter-day Saints |
|-------|----|-------------------------------------------------|
| 36 | 2 | Community of Christ |
| 8 | 90 | Other Mormon |
| 63650 | 98 | skipped |
| 0 | 99 | not asked |
| | | |

$religpew_orthodox$

Orthodox Church

To which Orthodox church do you belong?

| 152 | 1 | Greek Orthodox |
|-------|----|----------------------------|
| 85 | 2 | Russian Orthodox |
| 64 | 3 | Orthodox Church in America |
| 21 | 4 | Armenian Orthodox |
| 52 | 5 | Eastern Orthodox |
| 16 | 6 | Serbian Orthodox |
| 35 | 90 | Other Orthodox |
| 64175 | 98 | skipped |
| 0 | 99 | not asked |
| | | |

religpew_jewish

Jewish Group

To which Jewish group do you belong?

| 801 | 1 | Reform |
|-------|----|-------------------|
| 498 | 2 | Conservative |
| 146 | 3 | Orthodox |
| 47 | 4 | Reconstructionist |
| 218 | 90 | Other |
| 62890 | 98 | skipped |
| 0 | 99 | not asked |

To which Muslim group do you belong?

| 289 | 1 | Sunni |
|-------|----|--------------------------------|
| 45 | 2 | Shia |
| 78 | 3 | Nation of Islam (Black Muslim) |
| 59 | 90 | Other Muslim |
| 64129 | 98 | skipped |
| 0 | 99 | not asked |

$religpew_buddhist$

Buddhist group

To which Buddhist group do you belong?

| 143 | 1 | Theravada (Vipassana) Buddhism |
|-------|----|--------------------------------|
| 360 | 2 | Mahayana (Zen) Buddhism |
| 116 | 3 | Vajrayana (Tibetan) Buddhism |
| 184 | 90 | Other Buddhist |
| 63797 | 98 | skipped |
| 0 | 99 | not asked |

religpew_hindu

Hindu Group

With which of the following Hindu groups, if any, do you identify with most closely?

| 152 | 1 | Vaishnava Hinduism |
|-------|----|--------------------|
| 58 | 2 | Shaivite Hinduism |
| 35 | 3 | Shaktism Hinduism |
| 75 | 90 | Other Hindu |
| 64280 | 98 | skipped |
| 0 | 99 | not asked |
| | | |

child18

Parent of Young Children

Are you the parent or guardian of any children under the age of 18?

| 17760 | 1 | Yes |
|-------|---|-----------|
| 46722 | 2 | No |
| 118 | 8 | skipped |
| 0 | 9 | not asked |

Min. 1.00 1st Qu. 1.00 Median 2.00 Mean 1.91 3rd Qu. 2.00 Max. 20.00 NA's 47244.00

newsint

Political Interest

Some people seem to follow what's going on in government and public affairs most of the time, whether there's an election going on or not. Others aren't that interested. Would you say you follow what's going on in government and public affairs ...

| 30328 | 1 | Most of the time |
|-------|----------------|-------------------|
| 18858 | 2 | Some of the time |
| 9158 | 3 | Only now and then |
| 4412 | 4 | Hardly at all |
| 1791 | $\overline{7}$ | Don't know |
| 53 | 8 | skipped |
| 0 | 9 | not asked |

faminc

Thinking back over the last year, what was your family's annual income?

| 2835 | 1 | Less than $10,000$ |
|------|----------------|-----------------------|
| 4542 | 2 | \$10,000 - \$19,999 |
| 6459 | 3 | \$20,000 - \$29,999 |
| 6609 | 4 | \$30,000 - \$39,999 |
| 5760 | 5 | \$40,000 - \$49,999 |
| 5764 | 6 | \$50,000 - \$59,999 |
| 4490 | $\overline{7}$ | \$60,000 - \$69,999 |
| 4688 | 8 | \$70,000 - \$79,999 |
| 5661 | 9 | \$80,000 - \$99,999 |
| 4056 | 10 | \$100,000 - \$119,999 |
| 3572 | 11 | \$120,000 - \$149,999 |
| 162 | 31 | 150,000 or more |
| 6500 | 97 | Prefer not to say |
| 1859 | 12 | \$150,000 - \$199,999 |
| 825 | 13 | \$200,000 - \$249,999 |
| 439 | 14 | \$250,000 - \$349,999 |
| 181 | 15 | \$350,000 - \$499,999 |
| 177 | 16 | \$500,000 or more |
| 21 | 98 | skipped |
| 0 | 99 | not asked |
| 0 | 32 | 250,000 or more |
| | | |

ownhome

Home ownership

Do you own your home or pay rent?

| 40682 | 1 | Own |
|-------|---|-----------|
| 20859 | 2 | Rent |
| 2981 | 3 | Other |
| 78 | 8 | skipped |
| 0 | 9 | not asked |

$citylength_1$

How long have you lived in your current city of residence? (Years)

 Min.
 0.00

 1st Qu.
 4.00

 Median
 12.00

 Mean
 16.51

 3rd Qu.
 25.00

 Max.
 100.00

 NA's
 1843.00

$citylength_2$

Tenure Current City (months)

How long have you lived in your current city of residence? (Months)

Min. 0.00 1st Qu. 2.00 Median 4.00 Mean 4.55 3rd Qu. 7.00 Max. 100.00 NA's 12312.00

${ m milstat}_{-1}$

Military Household - I am

We'd like to know whether you or someone in your immediate family is currently serving or has ever served in the U.S. military. Immediate family is defined as your parents, siblings, spouse, and children. Please check all boxes that apply.

| 703 | 1 | selected |
|-------|---|--------------|
| 63897 | 2 | not selected |
| 0 | 8 | skipped |
| 0 | 9 | not asked |

We'd like to know whether you or someone in your immediate family is currently serving or has ever served in the U.S. military. Immediate family is defined as your parents, siblings, spouse, and children. Please check all boxes that apply.

| 4570 | 1 | selected |
|-------|---|--------------|
| 60030 | 2 | not selected |
| 0 | 8 | skipped |
| 0 | 9 | not asked |

| milstat_3 |
|-----------|
|-----------|

Military Household - I served previously

We'd like to know whether you or someone in your immediate family is currently serving or has ever served in the U.S. military. Immediate family is defined as your parents, siblings, spouse, and children. Please check all boxes that apply.

| 7569 | 1 | selected |
|-------|---|--------------|
| 57031 | 2 | not selected |
| 0 | 8 | skipped |
| 0 | 9 | not asked |

 $milstat_4$

Military Household - Family served previously

We'd like to know whether you or someone in your immediate family is currently serving or has ever served in the U.S. military. Immediate family is defined as your parents, siblings, spouse, and children. Please check all boxes that apply.

| 26382 | 1 | selected |
|-------|---|--------------|
| 38218 | 2 | not selected |
| 0 | 8 | skipped |
| 0 | 9 | not asked |
| | | |

${ m milstat}_{-5}$

Military Household - None

We'd like to know whether you or someone in your immediate family is currently serving or has ever served in the U.S. military. Immediate family is defined as your parents, siblings, spouse, and children. Please check all boxes that apply.

| 29890 | 1 | selected |
|-------|---|--------------|
| 34710 | 2 | not selected |
| 0 | 8 | skipped |
| 0 | 9 | not asked |

Which of these statements best describes you?

| 4233 | 1 | Immigrant Citizen |
|-------|---|-----------------------|
| 1368 | 2 | Immigrant non-citizen |
| 6136 | 3 | First generation |
| 12582 | 4 | Second generation |
| 40123 | 5 | Third generation |
| 158 | 8 | skipped |
| 0 | 9 | not asked |
| | | |

| • | |
|-------|---|
| unior | 1 |

union

Are you a member of a labor union?

| 4804 | 1 | Yes, I am currently a member of a labor union |
|-------|---|----------------------------------------------------------|
| 11496 | 2 | I formerly was a member of a labor union |
| 48162 | 3 | I am not now, nor have I been, a member of a labor union |
| 138 | 8 | skipped |
| 0 | 9 | not asked |
| | | |

unionhh

unionhh

Other than yourself, is any member of your household a union member?

| 5948 | 1 | Yes, a member of my household is currently a union member |
|-------|---|--------------------------------------------------------------|
| 8456 | 2 | A member of my household was formerly a member of a labor |
| | | union, but is not now |
| 49791 | 3 | No, no one in my household has ever been a member of a labor |
| | | union |
| 405 | 8 | skipped |
| 0 | 9 | not asked |
| | | |

investor

Stock ownership

Do you personally (or jointly with a spouse), have any money invested in the stock market right now, either in an individual stock or in a mutual fund?

| 15508 | 1 | Yes |
|-------|---|-----------|
| 19689 | 2 | No |
| 29403 | 8 | skipped |
| 0 | 9 | not asked |

| 1 1 | •• | - |
|------|--------|-----|
| hoal | hin | C |
| heal | | D_L |
| | | |

Do you currently have health insurance? (Please check all that apply)

| 32765 | 1 | selected |
|-------|---|--------------|
| 31835 | 2 | not selected |
| 0 | 8 | skipped |
| 0 | 9 | not asked |

healthins_2 Yes, through a government program, such as Medicare or Medicaid

Do you currently have health insurance? (Please check all that apply)

| 21815 | 1 | selected |
|-------|---|--------------|
| 42785 | 2 | not selected |
| 0 | 8 | skipped |
| 0 | 9 | not asked |

| 1 1 | 1 4 1 | • | | • |
|------|-------|-----|----|------|
| heal | | hır | าร | - 33 |
| nca | | | тo | _0 |

Yes, through my school

Do you currently have health insurance? (Please check all that apply)

| 594 | 1 | selected |
|-------|---|--------------|
| 64006 | 2 | not selected |
| 0 | 8 | skipped |
| 0 | 9 | not asked |

$healthins_4$

Yes, I purchased my own

Do you currently have health insurance? (Please check all that apply)

| 7629 | 1 | selected |
|-------|---|--------------|
| 56971 | 2 | not selected |
| 0 | 8 | skipped |
| 0 | 9 | not asked |

Do you currently have health insurance? (Please check all that apply)

| 921 | 1 | selected |
|-------|---|--------------|
| 63679 | 2 | not selected |
| 0 | 8 | skipped |
| 0 | 9 | not asked |

$healthins_6$

No

Do you currently have health insurance? (Please check all that apply)

| 5181 | 1 | selected |
|-------|---|--------------|
| 59419 | 2 | not selected |
| 0 | 8 | skipped |
| 0 | 9 | not asked |

Pre-election

$CC16_{-}300_{-}1$

In the past 24 hours have you ...(check all that apply)

| $CC16_{-}300_{-}2$ | | | TV |
|--------------------|---|--------------|---------------|
| 0 | 9 | not asked | |
| 0 | 8 | skipped | |
| 51012 | 2 | not selected | |
| 13588 | 1 | selected | |

In the past 24 hours have you ...(check all that apply)

| 45790 | 1 | selected |
|-------|---|--------------|
| 18810 | 2 | not selected |
| 0 | 8 | skipped |
| 0 | 9 | not asked |

CC16_300_3

In the past 24 hours have you ...(check all that apply)

| 29682 | 1 | selected |
|-------|---|--------------|
| 34918 | 2 | not selected |
| 0 | 8 | skipped |
| 0 | 9 | not asked |

$CC16_300_4$

In the past 24 hours have you ...(check all that apply)

| 23341 | 1 | selected |
|-------|---|--------------|
| 41259 | 2 | not selected |
| 0 | 8 | skipped |
| 0 | 9 | not asked |

Radio

Blog

Newspaper

None

In the past 24 hours have you ...(check all that apply)

| 45314 | 1 | selected |
|-------|---|--------------|
| 19286 | 2 | not selected |
| 0 | 8 | skipped |
| 0 | 9 | not asked |

CC16_300_6

In the past 24 hours have you ...(check all that apply)

| 2406 | 1 | selected |
|-------|---|--------------|
| 62194 | 2 | not selected |
| 0 | 8 | skipped |
| 0 | 9 | not asked |

$CC16_{-300b}$

Did you watch local news, national news, or both?

| 13958 | 1 | Local Newscast |
|-------|---|-------------------|
| 9120 | 2 | National Newscast |
| 22007 | 3 | Both |
| 710 | 8 | skipped |
| 18805 | 9 | not asked |

$CC16_{-}300c$

Read Newspaper

Watch News

Did you read a print newspaper, an online newspaper, or both?

| 9715 | 1 | Print |
|-------|---|-----------|
| 13707 | 2 | Online |
| 5888 | 3 | Both |
| 379 | 8 | skipped |
| 34911 | 9 | not asked |

Did you do any of the following on social media (such as Facebook, YouTube or Twitter)?

| 13805 | 1 | selected |
|-------|---|--------------|
| 31510 | 2 | not selected |
| 0 | 8 | skipped |
| 19285 | 9 | not asked |

$CC16_300d_2$

Posted a comment about politics

Did you do any of the following on social media (such as Facebook, YouTube or Twitter)?

| 15515 | 1 | selected |
|-------|---|--------------|
| 29800 | 2 | not selected |
| 0 | 8 | skipped |
| 19285 | 9 | not asked |

CC16_300d_3

Read a story or watched a video about politics

Did you do any of the following on social media (such as Facebook, YouTube or Twitter)?

| 30758 | 1 | selected |
|-------|---|--------------|
| 14557 | 2 | not selected |
| 0 | 8 | skipped |
| 19285 | 9 | not asked |

$CC16_300d_4$

Followed a political event

Did you do any of the following on social media (such as Facebook, YouTube or Twitter)?

| 14006 | 1 | selected |
|-------|---|--------------|
| 31309 | 2 | not selected |
| 0 | 8 | skipped |
| 19285 | 9 | not asked |

Did you do any of the following on social media (such as Facebook, YouTube or Twitter)?

| 13390 | 1 | selected |
|-------|---|--------------|
| 31925 | 2 | not selected |
| 0 | 8 | skipped |
| 19285 | 9 | not asked |

CC16_301a 🛕

Gun control

How important are each of these issues to you?

| 6267 | 1 | Very High Importance |
|-------|---|--------------------------|
| 3114 | 2 | Somewhat High Importance |
| 1684 | 3 | Somewhat Low Importance |
| 1102 | 4 | Very Low Importance |
| 1077 | 5 | No Importance at All |
| 25 | 8 | skipped |
| 51331 | 9 | not asked |
| | | |

CC16_301b

Abortion

| 4108 | 1 | Very High Importance |
|-------|---|--------------------------|
| 3355 | 2 | Somewhat High Importance |
| 2814 | 3 | Somewhat Low Importance |
| 1647 | 4 | Very Low Importance |
| 1329 | 5 | No Importance at All |
| 16 | 8 | skipped |
| 51331 | 9 | not asked |

CC16_301c

How important are each of these issues to you?

| 6283 | 1 | Very High Importance |
|-------|---|--------------------------|
| 4754 | 2 | Somewhat High Importance |
| 1780 | 3 | Somewhat Low Importance |
| 331 | 4 | Very Low Importance |
| 102 | 5 | No Importance at All |
| 19 | 8 | skipped |
| 51331 | 9 | not asked |

CC16_301d

Immigration

How important are each of these issues to you?

| 5893 | 1 | Very High Importance |
|-------|---|--------------------------|
| 3996 | 2 | Somewhat High Importance |
| 2275 | 3 | Somewhat Low Importance |
| 772 | 4 | Very Low Importance |
| 310 | 5 | No Importance at All |
| 23 | 8 | skipped |
| 51331 | 9 | not asked |
| | | |

CC16_301e

Budget deficit

| 5606 | 1 | Very High Importance |
|-------|---|--------------------------|
| 4239 | 2 | Somewhat High Importance |
| 2295 | 3 | Somewhat Low Importance |
| 792 | 4 | Very Low Importance |
| 325 | 5 | No Importance at All |
| 12 | 8 | skipped |
| 51331 | 9 | not asked |

CC16_301f

How important are each of these issues to you?

| 4661 | 1 | Very High Importance |
|-------|---|--------------------------|
| 5222 | 2 | Somewhat High Importance |
| 2435 | 3 | Somewhat Low Importance |
| 679 | 4 | Very Low Importance |
| 251 | 5 | No Importance at All |
| 21 | 8 | skipped |
| 51331 | 9 | not asked |

CC16_301g

Social security

How important are each of these issues to you?

| 7880 | 1 | Very High Importance |
|-------|---|--------------------------|
| 3777 | 2 | Somewhat High Importance |
| 1225 | 3 | Somewhat Low Importance |
| 275 | 4 | Very Low Importance |
| 92 | 5 | No Importance at All |
| 20 | 8 | skipped |
| 51331 | 9 | not asked |
| | | |

CC16_301h

Environment

| 4888 | 1 | Very High Importance |
|-------|---|--------------------------|
| 3828 | 2 | Somewhat High Importance |
| 2486 | 3 | Somewhat Low Importance |
| 1298 | 4 | Very Low Importance |
| 755 | 5 | No Importance at All |
| 14 | 8 | skipped |
| 51331 | 9 | not asked |

CC16_301i

How important are each of these issues to you?

| 1 | Very High Importance |
|---|--------------------------|
| 2 | Somewhat High Importance |
| 3 | Somewhat Low Importance |
| 4 | Very Low Importance |
| 5 | No Importance at All |
| 8 | skipped |
| 9 | not asked |
| | 2 3 4 5 |

CC16_301j 🛕

Crime

How important are each of these issues to you?

| 5904 | 1 | Very High Importance |
|-------|---|--------------------------|
| 4845 | 2 | Somewhat High Importance |
| 2003 | 3 | Somewhat Low Importance |
| 396 | 4 | Very Low Importance |
| 104 | 5 | No Importance at All |
| 17 | 8 | skipped |
| 51331 | 9 | not asked |
| | | |

CC16_301k

National security

| 7957 | 1 | Very High Importance |
|-------|---|--------------------------|
| 3685 | 2 | Somewhat High Importance |
| 1257 | 3 | Somewhat Low Importance |
| 253 | 4 | Very Low Importance |
| 97 | 5 | No Importance at All |
| 20 | 8 | skipped |
| 51331 | 9 | not asked |

CC16_3011

How important are each of these issues to you?

| 4879 | 1 | Very High Importance |
|-------|---|--------------------------|
| 4439 | 2 | Somewhat High Importance |
| 2451 | 3 | Somewhat Low Importance |
| 869 | 4 | Very Low Importance |
| 609 | 5 | No Importance at All |
| 22 | 8 | skipped |
| 51331 | 9 | not asked |
| | | |

CC16_301m

Health care

How important are each of these issues to you?

| 8351 | 1 | Very High Importance |
|-------|---|--------------------------|
| 3735 | 2 | Somewhat High Importance |
| 856 | 3 | Somewhat Low Importance |
| 196 | 4 | Very Low Importance |
| 105 | 5 | No Importance at All |
| 26 | 8 | skipped |
| 51331 | 9 | not asked |
| | | |

CC16_301n

Gay marriage

| 2251 | 1 | Very High Importance |
|-------|---|--------------------------|
| 2576 | 2 | Somewhat High Importance |
| 2885 | 3 | Somewhat Low Importance |
| 2220 | 4 | Very Low Importance |
| 3324 | 5 | No Importance at All |
| 13 | 8 | skipped |
| 51331 | 9 | not asked |

CC16_3010

How important are each of these issues to you?

| 8095 | 1 | Very High Importance |
|-------|---|--------------------------|
| 3312 | 2 | Somewhat High Importance |
| 1340 | 3 | Somewhat Low Importance |
| 386 | 4 | Very Low Importance |
| 118 | 5 | No Importance at All |
| 18 | 8 | skipped |
| 51331 | 9 | not asked |
| | | |

 $CC16_{-302}$

National Economy

OVER THE PAST YEAR the nation's economy has ...?

| 3286 | 1 | Gotten much better |
|-------|---|-----------------------|
| 16472 | 2 | Gotten better |
| 21840 | 3 | Stayed about the same |
| 14889 | 4 | Gotten worse |
| 5978 | 5 | Gotten much worse |
| 2018 | 6 | Not sure |
| 117 | 8 | skipped |
| 0 | 9 | not asked |

$CC16_{-303}$

Past year - household income

Over the past FOUR YEARS, has your household's annual income ...?

| 4470 | 1 | Increased a lot |
|-------|---|-----------------------|
| 19622 | 2 | Increased somewhat |
| 24424 | 3 | Stayed about the same |
| 10655 | 4 | Decreased somewhat |
| 5357 | 5 | Decreased a lot |
| 72 | 8 | skipped |
| 0 | 9 | not asked |

65

OVER THE NEXT YEAR, do you think the nation's economy will ...?

| 3138 | 1 | Get much better |
|-------|---|---------------------|
| 15037 | 2 | Get somewhat better |
| 19221 | 3 | Stay about the same |
| 11751 | 4 | Get somewhat worse |
| 5216 | 5 | Get much worse |
| 10104 | 6 | Not sure |
| 133 | 8 | skipped |
| 0 | 9 | not asked |

CC16_305_1

 $CC16_{-304}$

Over the past FOUR YEARS, have you... (Check all that apply)

| 6051 | 1 | selected |
|-------|---|--------------|
| 58549 | 2 | not selected |
| 0 | 8 | skipped |
| 0 | 9 | not asked |

$CC16_{-}305_{-}2$

Over the past FOUR YEARS, have you... (Check all that apply)

| 8927 | 1 | selected |
|-------|---|--------------|
| 55673 | 2 | not selected |
| 0 | 8 | skipped |
| 0 | 9 | not asked |

$CC16_{-}305_{-}3$

Over the past FOUR YEARS, have you... (Check all that apply)

| 5784 | 1 | selected |
|-------|---|--------------|
| 58816 | 2 | not selected |
| 0 | 8 | skipped |
| 0 | 9 | not asked |

Married

Lost a job

Finished school

Over the past FOUR YEARS, have you... (Check all that apply)

| 5404 | 1 | selected |
|-------|---|--------------|
| 59196 | 2 | not selected |
| 0 | 8 | skipped |
| 0 | 9 | not asked |

$CC16_{-}305_{-}5$

Over the past FOUR YEARS, have you... (Check all that apply)

| 1 | selected |
|---|--------------|
| 2 | not selected |
| 8 | skipped |
| 9 | not asked |
| | 8 |

CC16_305_6

Over the past FOUR YEARS, have you... (Check all that apply)

| 5428 | 1 | selected |
|-------|---|--------------|
| 59172 | 2 | not selected |
| 0 | 8 | skipped |
| 0 | 9 | not asked |

$CC16_{-}305_{-}7$

Over the past FOUR YEARS, have you... (Check all that apply)

| 16955 | 1 | selected |
|-------|---|--------------|
| 47645 | 2 | not selected |
| 0 | 8 | skipped |
| 0 | 9 | not asked |

Had a child

Divorced

Taken a new job

Been a victim of a crime

Over the past FOUR YEARS, have you... (Check all that apply)

| 8182 | 1 | selected |
|-------|---|--------------|
| 56418 | 2 | not selected |
| 0 | 8 | skipped |
| 0 | 9 | not asked |

CC16_305_9

Over the past FOUR YEARS, have you... (Check all that apply)

| 3563 | 1 | selected |
|-------|---|--------------|
| 61037 | 2 | not selected |
| 0 | 8 | skipped |
| 0 | 9 | not asked |

CC16_305_10

Over the past FOUR YEARS, have you... (Check all that apply)

| 23518 | 1 | selected |
|-------|---|--------------|
| 41082 | 2 | not selected |
| 0 | 8 | skipped |
| 0 | 9 | not asked |

$CC16_305_11$

Received a raise at work

Visited an emergency room

Over the past FOUR YEARS, have you... (Check all that apply)

| 18013 | 1 | selected |
|-------|---|--------------|
| 46587 | 2 | not selected |
| 0 | 8 | skipped |
| 0 | 9 | not asked |

Do the police make you feel?

| 1 | Mostly safe |
|---|-----------------|
| 2 | Somewhat safe |
| 3 | Somewhat unsafe |
| 4 | Mostly unsafe |
| 8 | skipped |
| 9 | not asked |
| | 4 |

CC16_312_1

Do not get involved

As you may know, there are on-going conflicts in Syria and Iraq led by the organization Islamic State of Iraq and Syria (or ISIS). What do you think the United States should do in response to ISIS? (Check all that apply)

| 1471 | 1 | selected |
|-------|---|--------------|
| 11798 | 2 | not selected |
| 0 | 8 | skipped |
| 51331 | 9 | not asked |

CC16_312_2

Send food, medicine and other aid to countries affected

As you may know, there are on-going conflicts in Syria and Iraq led by the organization Islamic State of Iraq and Syria (or ISIS). What do you think the United States should do in response to ISIS? (Check all that apply)

| 6134 | 1 | selected |
|-------|---|--------------|
| 7135 | 2 | not selected |
| 0 | 8 | skipped |
| 51331 | 9 | not asked |

CC16_312_3 🛕

Provide arms to those opposing ISIS

As you may know, there are on-going conflicts in Syria and Iraq led by the organization Islamic State of Iraq and Syria (or ISIS). What do you think the United States should do in response to ISIS? (Check all that apply)

| 4448 | 1 | selected |
|-------|---|--------------|
| 8821 | 2 | not selected |
| 0 | 8 | skipped |
| 51331 | 9 | not asked |

CC16_312_4

As you may know, there are on-going conflicts in Syria and Iraq led by the organization Islamic State of Iraq and Syria (or ISIS). What do you think the United States should do in response to ISIS? (Check all that apply)

| 4618 | 1 | selected |
|-------|---|--------------|
| 8651 | 2 | not selected |
| 0 | 8 | skipped |
| 51331 | 9 | not asked |

CC16_312_5 A

Use drones and aircraft to bomb ISIS troops

As you may know, there are on-going conflicts in Syria and Iraq led by the organization Islamic State of Iraq and Syria (or ISIS). What do you think the United States should do in response to ISIS? (Check all that apply)

| 7661 | 1 | selected |
|-------|---|--------------|
| 5608 | 2 | not selected |
| 0 | 8 | skipped |
| 51331 | 9 | not asked |

CC16_312_6

Send military support staff (non-combat)

As you may know, there are on-going conflicts in Syria and Iraq led by the organization Islamic State of Iraq and Syria (or ISIS). What do you think the United States should do in response to ISIS? (Check all that apply)

| 4279 | 1 | selected |
|-------|---|--------------|
| 8990 | 2 | not selected |
| 0 | 8 | skipped |
| 51331 | 9 | not asked |

CC16_312_7

Send significant force to fight ISIS

As you may know, there are on-going conflicts in Syria and Iraq led by the organization Islamic State of Iraq and Syria (or ISIS). What do you think the United States should do in response to ISIS? (Check all that apply)

| 4045 | 1 | selected |
|-------|---|--------------|
| 9224 | 2 | not selected |
| 0 | 8 | skipped |
| 51331 | 9 | not asked |

Do you approve of the way each is doing their job...

| 19001 | 1 | Strongly approve |
|-------|---|---------------------|
| 14800 | 2 | Somewhat approve |
| 6579 | 3 | Somewhat disapprove |
| 21258 | 4 | Strongly disapprove |
| 2940 | 5 | Not sure |
| 22 | 8 | skipped |
| 0 | 9 | not asked |

$CC16_{-}320b$

Congress

Do you approve of the way each is doing their job...

| 1 | Strongly approve |
|---|---------------------|
| 2 | Somewhat approve |
| 3 | Somewhat disapprove |
| 4 | Strongly disapprove |
| 5 | Not sure |
| 8 | skipped |
| 9 | not asked |
| | 2 3 4 5 |

$CC16_{-}320c$

Supreme Court

Do you approve of the way each is doing their job...

| 4880 | 1 | Strongly approve |
|-------|---|---------------------|
| 22889 | 2 | Somewhat approve |
| 16623 | 3 | Somewhat disapprove |
| 10133 | 4 | Strongly disapprove |
| 10044 | 5 | Not sure |
| 31 | 8 | skipped |
| 0 | 9 | not asked |

Do you approve of the way each is doing their job...

| 9836 | 1 | Strongly approve |
|-------|---|---------------------|
| 20190 | 2 | Somewhat approve |
| 10700 | 3 | Somewhat disapprove |
| 15615 | 4 | Strongly disapprove |
| 8040 | 5 | Not sure |
| 215 | 8 | skipped |
| 4 | 9 | not asked |

$CC16_{-}320e$

Legislature

Do you approve of the way each is doing their job...

| 3713 | 1 | Strongly approve |
|-------|---|---------------------|
| 19207 | 2 | Somewhat approve |
| 14282 | 3 | Somewhat disapprove |
| 11776 | 4 | Strongly disapprove |
| 15394 | 5 | Not sure |
| 224 | 8 | skipped |
| 4 | 9 | not asked |

$CC16_{-}321a$

Which party has a majority of seats in ...

| 40028 | 1 | Republicans |
|-------|---|-------------|
| 7282 | 2 | Democrats |
| 1112 | 3 | Neither |
| 16140 | 4 | Not sure |
| 38 | 8 | skipped |
| 0 | 9 | not asked |

Reps

Which party has a majority of seats in ...

| 36801 | 1 | Republicans |
|-------|---|-------------|
| 9931 | 2 | Democrats |
| 1407 | 3 | Neither |
| 16403 | 4 | Not sure |
| 58 | 8 | skipped |
| 0 | 9 | not asked |

$CC16_{-}321c$

Which party has a majority of seats in ...

| 23282 | 1 | Republicans |
|-------|---|-------------|
| 16909 | 2 | Democrats |
| 1579 | 3 | Neither |
| 22217 | 4 | Not sure |
| 605 | 8 | skipped |
| 8 | 9 | not asked |

$CC16_{-}321d$

Which party has a majority of seats in ...

| 22499 | 1 | Republicans |
|-------|---|-------------|
| 16388 | 2 | Democrats |
| 1419 | 3 | Neither |
| 24046 | 4 | Not sure |
| 244 | 8 | skipped |
| 4 | 9 | not asked |

State Senate

Lower Chamber

Please indicate whether you've heard of this person and if so which party he or she is affiliated with...

| 2551 | 1 | Never Heard of Person |
|-------|---|---------------------------|
| 31243 | 2 | Republican |
| 20232 | 3 | Democrat |
| 415 | 4 | Other Party / Independent |
| 9665 | 5 | Not sure |
| 490 | 8 | skipped |
| 4 | 9 | not asked |

CC16_322b

Party Recall + Name Recognition - Senator 1

Please indicate whether you've heard of this person and if so which party he or she is affiliated with...

| 3664 | 1 | Never Heard of Person |
|-------|---|---------------------------|
| 17219 | 2 | Republican |
| 30374 | 3 | Democrat |
| 432 | 4 | Other Party / Independent |
| 12341 | 5 | Not sure |
| 566 | 8 | skipped |
| 4 | 9 | not asked |
| | | |

CC16_322c

Party Recall + Name Recognition - Senator 2

Please indicate whether you've heard of this person and if so which party he or she is affiliated with...

| 3309 | 1 | Never Heard of Person |
|-------|---|---------------------------|
| 27361 | 2 | Republican |
| 20249 | 3 | Democrat |
| 854 | 4 | Other Party / Independent |
| 12247 | 5 | Not sure |
| 576 | 8 | skipped |
| 4 | 9 | not asked |

Please indicate whether you've heard of this person and if so which party he or she is affiliated with...

| 5124 | 1 | Never Heard of Person |
|-------|---|---------------------------|
| 22632 | 2 | Republican |
| 19391 | 3 | Democrat |
| 659 | 4 | Other Party / Independent |
| 15905 | 5 | Not sure |
| 881 | 8 | skipped |
| 8 | 9 | not asked |

CC16_320f

 Rep

Senator 1

Do you approve of the way each is doing their job...

| 8575 | 1 | Strongly approve |
|-------|---|---------------------|
| 15573 | 2 | Somewhat approve |
| 8503 | 3 | Somewhat disapprove |
| 9359 | 4 | Strongly disapprove |
| 22109 | 5 | Not sure |
| 473 | 8 | skipped |
| 8 | 9 | not asked |
| | | |

$CC16_{-}320g$

Do you approve of the way each is doing their job...

| 8819 | 1 | Strongly approve |
|-------|---|---------------------|
| 16496 | 2 | Somewhat approve |
| 9567 | 3 | Somewhat disapprove |
| 12336 | 4 | Strongly disapprove |
| 17159 | 5 | Not sure |
| 219 | 8 | skipped |
| 4 | 9 | not asked |

Do you approve of the way each is doing their job...

| 8217 | 1 | Strongly approve |
|-------|---|---------------------|
| 15801 | 2 | Somewhat approve |
| 9867 | 3 | Somewhat disapprove |
| 13287 | 4 | Strongly disapprove |
| 17213 | 5 | Not sure |
| 211 | 8 | skipped |
| 4 | 9 | not asked |

 $CC16_{-326}$

President 2012

In 2012, who did you vote for in the election for President?

| 28031 | 1 | Barack Obama |
|-------|---|--------------|
| 18157 | 2 | Mitt Romney |
| 1539 | 3 | Someone else |
| 78 | 4 | Did not vote |
| 734 | 5 | Don't recall |
| 83 | 8 | skipped |
| 15978 | 9 | not asked |

$CC16_{-}327$

Vote primary 2016

Did you vote in a Presidential primary election or caucus this year?

| 38606 | 1 | Yes, voted in a primary or caucus |
|-------|---|---------------------------------------|
| 25849 | 2 | No, didnt vote in a primary or caucus |
| 145 | 8 | skipped |
| 0 | 9 | not asked |

| 12661 | 1 | Hillary Clinton |
|-------|----|--------------------------------------------------|
| 9012 | 2 | Bernie Sanders |
| 240 | 3 | Another Democrat |
| 8026 | 4 | Donald Trump |
| 3759 | 5 | Ted Cruz |
| 1739 | 6 | John Kasich |
| 1539 | 7 | Marco Rubio |
| 961 | 8 | Another Republican |
| 604 | 9 | Someone else who is not a Democrat or Republican |
| 71 | 98 | skipped |
| 25988 | 99 | not asked |
| | | |

In the Presidential primary or caucus, who did you vote for?

| $\rm CC16_330a$ | Background checks for all sales, including at gun shows and |
|------------------|-------------------------------------------------------------|
| | over the Internet |

On the issue of gun regulation, do you support or oppose each of the following proposals?

| 58138 | 1 | Support |
|-------|---|-----------|
| 6247 | 2 | Oppose |
| 215 | 8 | skipped |
| 0 | 9 | not asked |

| $\rm CC16_330b$ | Prohibit state and local governments from publishing the |
|------------------|----------------------------------------------------------|
| | names and addresses of all gun owners |

On the issue of gun regulation, do you support or oppose each of the following proposals?

| 37944 | 1 | Support |
|-------|---|-----------|
| 26273 | 2 | Oppose |
| 383 | 8 | skipped |
| 0 | 9 | not asked |

On the issue of gun regulation, do you support or oppose each of the following proposals?

| 42603 | 1 | Support |
|-------|---|-----------|
| 21548 | 2 | Oppose |
| 449 | 8 | skipped |
| 0 | 9 | not asked |

CC16_330e

Make it easier for people to obtain concealed-carry permit

On the issue of gun regulation, do you support or oppose each of the following proposals?

| 24241 | 1 | Support |
|-------|---|-----------|
| 39982 | 2 | Oppose |
| 377 | 8 | skipped |
| 0 | 9 | not asked |
| | | |

CC16_331_1Immigration — Grant legal status to all illegal immigrants who
have held jobs and paid taxes for at least 3 years, and not been
convicted of any felony crimes

What do you think the U.S. government should do about immigration? Select all that apply.

| 36182 | 1 | selected |
|--------------------|---|------------------------------------------------------------------------------|
| 28418 | 2 | not selected |
| 0 | 8 | skipped |
| 0 | 9 | not asked |
| $CC16_{-}331_{-}2$ | | Immigration — Increase the number of border patrols on the U.SMexican border |
| | | |

What do you think the U.S. government should do about immigration? Select all that apply.

| 31858 | 1 | selected |
|-------|---|--------------|
| 32742 | 2 | not selected |
| 0 | 8 | skipped |
| 0 | 9 | not asked |

| CC16_331_3 | Immigration — Grant legal status to people who wer brought to the US illegally as children, but who have graduate from a U.S. high school | | |
|-----------------------|-------------------------------------------------------------------------------------------------------------------------------------------------|-------------------------------------------------------------------------------------|--|
| What do you think the | e U.S. | government should do about immigration? Select all that apply. | |
| 30286 | 1 | selected | |
| 34314 | 2 | not selected | |
| 0 | 8 | skipped | |
| 0 | 9 | not asked | |
| CC16_331_4 🛕 | | Immigration — Fine U.S. businesses that hire illegal immigrants | |
| What do you think the | e U.S. | government should do about immigration? Select all that apply. | |
| 8578 | 1 | selected | |
| 4691 | 2 | not selected | |
| 0 | 8 | skipped | |
| 51331 | 9 | not asked | |
| CC16_331_5 🛕 | | Immigration — Admit no refugees from Syria | |
| What do you think the | e U.S. | government should do about immigration? Select all that apply. | |
| 4767 | 1 | selected | |
| 8502 | 2 | not selected | |
| 0 | 8 | skipped | |
| 51331 | 9 | not asked | |
| CC16_331_6 🛕 | | Immigration — Increase the number of visas for overseas workers to work in the U.S. | |
| What do you think the | e U.S. | government should do about immigration? Select all that apply. | |
| 2590 | 1 | selected | |

| 2590 | 1 | selected |
|-------|---|--------------|
| 10679 | 2 | not selected |
| 0 | 8 | skipped |
| 51331 | 9 | not asked |

Immigration — Identify and deport illegal immigrants

What do you think the U.S. government should do about immigration? Select all that apply.

| 26249 38351 0 0 | 1 2 8 9 | selected not selected skipped not asked |
|---------------------------------------------|------------------|-------------------------------------------------------------------------------------------------------|
| CC16_331_8 🛕 | | Immigration — Ban Muslims from immigrating to the U.S. |
| What do you think the | e U.S. | government should do about immigration? Select all that apply. |
| 3097 | 1 | selected |
| 10172 | 2 | not selected |
| 0 | 8 | skipped |
| 51331 | 9 | not asked |
| | | |
| CC16_331_9 | | Immigration — None of these |
| | e U.S. | Immigration — None of these government should do about immigration? Select all that apply. |
| | e U.S. 1 | |
| What do you think the | | government should do about immigration? Select all that apply. |
| What do you think the 3049 | 1 | government should do about immigration? Select all that apply. selected not selected |
| What do you think the 3049 61551 | $\frac{1}{2}$ | government should do about immigration? Select all that apply. selected |
| What do you think the 3049 61551 0 | 1 2 8 | government should do about immigration? Select all that apply. selected not selected skipped |

Do you support or oppose each of the following proposals?

| 39808 | 1 | Support |
|-------|---|-----------|
| 24730 | 2 | Oppose |
| 62 | 8 | skipped |
| 0 | 9 | not asked |

| CC16_332b | Permit abortion only in case of rape, incest or when the woman's life is in danger | | |
|----------------------|---------------------------------------------------------------------------------------|-------------------------------------------------------------------------------------------------|--|
| Do you support or op | pose (| each of the following proposals? | |
| 29616 | 1 | Support | |
| 34892 | 2 | Oppose | |
| 92 | 8 | skipped | |
| 0 | 9 | not asked | |
| CC16_332c | | Prohibit all abortions after the 20th week of pregnancy | |
| Do you support or op | pose (| each of the following proposals? | |
| 39057 | 1 | Support | |
| 25461 | 2 | Oppose | |
| 82 | 8 | skipped | |
| 0 | 9 | not asked | |
| CC16_332d | | Allow employers to decline coverage of abortions in insurance plans | |
| Do you support or op | pose (| each of the following proposals? | |
| 28138 | 1 | Support | |
| 36400 | 2 | Oppose | |
| 62 | 8 | skipped | |
| 0 | 9 | not asked | |
| $\rm CC16_332e$ | | Prohibit the expenditure of funds authorized or appropriated by federal law for any abortion | |
| Do you support or op | pose | each of the following proposals? | |
| 29217 | 1 | Support | |
| 35321 | 2 | Oppose | |

 35321
 2
 Oppose

 62
 8
 skipped

 0
 9
 not asked

Do you support or oppose each of the following proposals?

| 10144 | 1 | Support |
|-------|---|-----------|
| 54369 | 2 | Oppose |
| 87 | 8 | skipped |
| 0 | 9 | not asked |

CC16_333a Give Environmental Protection Agency power to regulate Carbon Dioxide emissions

Do you support or oppose each of the following proposals?

| 43932 | 1 | Support |
|-------|---|-----------|
| 20608 | 2 | Oppose |
| 60 | 8 | skipped |
| 0 | 9 | not asked |
| | | |

CC16_333b Raise required fuel efficiency for the average automobile from 25 mpg to 35 mpg

Do you support or oppose each of the following proposals?

| 45022 | 1 | Support |
|-------|---|-----------|
| 19522 | 2 | Oppose |
| 56 | 8 | skipped |
| 0 | 9 | not asked |

| $CC16_333c$ | Require a minimum amount of renewable fuels (wind, | | |
|-------------|--------------------------------------------------------------------|--|--|
| | solar, and hydroelectric) in the generation of electricity even if | | |
| | electricity prices increase somewhat | | |

Do you support or oppose each of the following proposals?

| 41447 | 1 | Support |
|-------|---|-----------|
| 23087 | 2 | Oppose |
| 66 | 8 | skipped |
| 0 | 9 | not asked |

| CC16_333d |
|-----------|
|-----------|

Do you support or oppose each of the following proposals?

| $37672 \\ 26875 \\ 53 \\ 0$ | 1 2 8 9 | Support Oppose skipped not asked |
|-----------------------------|------------------|---------------------------------------------------------------------------------------------------|
| CC16_334a | | Eliminate mandatory minimum sentences for non-violent drug offenders |
| Do you support or opp | pose ea | ch of the following proposals? |
| 43030 | 1 | Support |
| 21538 | 2 | Oppose |
| 32 | 8 | skipped |
| 0 | 9 | not asked |
| $\rm CC16_334b$ | | Require police officers to wear body cameras that record all of their activities while on duty |
| Do you support or opp | pose ea | ch of the following proposals? |
| 56468 | 1 | Support |
| 8099 | 2 | Oppose |
| 33 | 8 | skipped |
| 0 | 9 | not asked |
| $\rm CC16_334c$ | | Increase the number of police on the street by 10 percent, even |

if it means fewer funds for other public services

Do you support or oppose each of the following proposals?

| 35317 | 1 | Support |
|-------|---|-----------|
| 29232 | 2 | Oppose |
| 51 | 8 | skipped |
| 0 | 9 | not asked |

Do you support or oppose each of the following proposals?

| 54198 | 1 | Support |
|-------|---|-----------|
| 10360 | 2 | Oppose |
| 42 | 8 | skipped |
| 0 | 9 | not asked |

$CC16_{-}335$

Gay Marriage

Do you favor or oppose allowing gays and lesbians to marry legally?

| 41718 | 1 | Favor |
|-------|---|-----------|
| 22407 | 2 | Oppose |
| 474 | 8 | skipped |
| 1 | 9 | not asked |

CC16_337_1

Cut Defense Spending

The federal budget deficit is approximately 1 trillion this year. If the Congress were to balance the budget it would have to consider cutting defense spending, cutting domestic spending (such as Medicare and Social Security), or raising taxes to cover the deficit. Please rank the options below from what would you most prefer that Congress do to what you would least prefer they do.

| 25054 | 1 | 1 |
|-------|-----|------------|
| 24355 | 2 | 2 |
| 13760 | 3 | 3 |
| 0 | 997 | don't know |
| 1431 | 998 | skipped |
| 0 | 999 | not asked |

The federal budget deficit is approximately 1 trillion this year. If the Congress were to balance the budget it would have to consider cutting defense spending, cutting domestic spending (such as Medicare and Social Security), or raising taxes to cover the deficit. Please rank the options below from what would you most prefer that Congress do to what you would least prefer they do.

| 23740 | 1 | 1 |
|-------|-----|------------|
| 16912 | 2 | 2 |
| 22715 | 3 | 3 |
| 0 | 997 | don't know |
| 1233 | 998 | skipped |
| 0 | 999 | not asked |

CC16_337_3

Raise Taxes

The federal budget deficit is approximately 1 trillion this year. If the Congress were to balance the budget it would have to consider cutting defense spending, cutting domestic spending (such as Medicare and Social Security), or raising taxes to cover the deficit. Please rank the options below from what would you most prefer that Congress do to what you would least prefer they do.

| 14818 | 1 | 1 |
|-------|-----|------------|
| 21920 | 2 | 2 |
| 26385 | 3 | 3 |
| 0 | 997 | don't know |
| 1477 | 998 | skipped |
| 0 | 999 | not asked |

CC16_340a

Yourself

| 6107 | 1 | Very Liberal |
|-------|----|-----------------------|
| 8562 | 2 | Liberal |
| 6358 | 3 | Somewhat Liberal |
| 16762 | 4 | Middle of the Road |
| 7045 | 5 | Somewhat Conservative |
| 10069 | 6 | Conservative |
| 5962 | 7 | Very Conservative |
| 3486 | 8 | Not sure |
| 249 | 98 | skipped |
| 0 | 99 | not asked |
| | | |

| 4590 | 1 | Voru Liboral |
|-------|----|-----------------------|
| 4090 | T | Very Liberal |
| 6192 | 2 | Liberal |
| 5940 | 3 | Somewhat Liberal |
| 6609 | 4 | Middle of the Road |
| 7360 | 5 | Somewhat Conservative |
| 11310 | 6 | Conservative |
| 8481 | 7 | Very Conservative |
| 13477 | 8 | Not sure |
| 637 | 98 | skipped |
| 4 | 99 | not asked |
| | | |

$CC16_340c$

Obama

| 20464 | 1 | Very Liberal |
|-------|----|-----------------------|
| 13792 | 2 | Liberal |
| 10097 | 3 | Somewhat Liberal |
| 7055 | 4 | Middle of the Road |
| 2493 | 5 | Somewhat Conservative |
| 2016 | 6 | Conservative |
| 1608 | 7 | Very Conservative |
| 6861 | 8 | Not sure |
| 214 | 98 | skipped |
| 0 | 99 | not asked |

| 19863 | 1 | Very Liberal |
|-------|----------------|-----------------------|
| 12135 | 2 | Liberal |
| 9988 | 3 | Somewhat Liberal |
| 7657 | 4 | Middle of the Road |
| 3264 | 5 | Somewhat Conservative |
| 2483 | 6 | Conservative |
| 1713 | $\overline{7}$ | Very Conservative |
| 7171 | 8 | Not sure |
| 326 | 98 | skipped |
| 0 | 99 | not asked |

$CC16_{-}340e$

Donald Trump

| 3695 | 1 | Very Liberal |
|-------|----|-----------------------|
| 1944 | 2 | Liberal |
| 2858 | 3 | Somewhat Liberal |
| 7570 | 4 | Middle of the Road |
| 10896 | 5 | Somewhat Conservative |
| 10602 | 6 | Conservative |
| 12066 | 7 | Very Conservative |
| 14703 | 8 | Not sure |
| 266 | 98 | skipped |
| 0 | 99 | not asked |

CC16_340f

How would you rate each of the following individuals and groups?

| 490 | 1 | Very Liberal |
|-------|----|-----------------------|
| 450 | T | Very Liberai |
| 755 | 2 | Liberal |
| 995 | 3 | Somewhat Liberal |
| 2526 | 4 | Middle of the Road |
| 441 | 5 | Somewhat Conservative |
| 199 | 6 | Conservative |
| 96 | 7 | Very Conservative |
| 7501 | 8 | Not sure |
| 51597 | 98 | skipped |
| 0 | 99 | not asked |
| | | |

$CC16_{340g}$

The Democratic Party

| 18423 | 1 | Very Liberal |
|-------|----|-----------------------|
| 15093 | 2 | Liberal |
| 10209 | 3 | Somewhat Liberal |
| 6525 | 4 | Middle of the Road |
| 2450 | 5 | Somewhat Conservative |
| 2162 | 6 | Conservative |
| 1507 | 7 | Very Conservative |
| 7421 | 8 | Not sure |
| 810 | 98 | skipped |
| 0 | 99 | not asked |

| 1439 | 1 | Very Liberal |
|-------|----------------|-----------------------|
| 2031 | 2 | Liberal |
| 3047 | 3 | Somewhat Liberal |
| 5191 | 4 | Middle of the Road |
| 8754 | 5 | Somewhat Conservative |
| 16998 | 6 | Conservative |
| 18151 | $\overline{7}$ | Very Conservative |
| 8156 | 8 | Not sure |
| 833 | 98 | skipped |
| 0 | 99 | not asked |

 $CC16_{-}340i$

The United States Supreme Court

| 2460 | 1 | Very Liberal |
|-------|----|-----------------------|
| 4398 | 2 | Liberal |
| 8613 | 3 | Somewhat Liberal |
| 20395 | 4 | Middle of the Road |
| 9153 | 5 | Somewhat Conservative |
| 5196 | 6 | Conservative |
| 2208 | 7 | Very Conservative |
| 11428 | 8 | Not sure |
| 749 | 98 | skipped |
| 0 | 99 | not asked |

| 1 | Very Liberal |
|----|---------------------------------|
| 2 | Liberal |
| 3 | Somewhat Liberal |
| 4 | Middle of the Road |
| 5 | Somewhat Conservative |
| 6 | Conservative |
| 7 | Very Conservative |
| 8 | Not sure |
| 98 | skipped |
| 99 | not asked |
| | 2 3 4 5 6 7 8 |

$CC16_{-}340k$

CurrentSen2Name

| 4872 | 1 | Very Liberal |
|-------|----|-----------------------|
| 5963 | 2 | Liberal |
| 4807 | 3 | Somewhat Liberal |
| 4556 | 4 | Middle of the Road |
| 3322 | 5 | Somewhat Conservative |
| 4515 | 6 | Conservative |
| 4169 | 7 | Very Conservative |
| 12598 | 8 | Not sure |
| 19498 | 98 | skipped |
| 300 | 99 | not asked |

| 6011 | 1 | Very Liberal |
|-------|----|-----------------------|
| 7886 | 2 | Liberal |
| 6456 | 3 | Somewhat Liberal |
| 5341 | 4 | Middle of the Road |
| 1900 | 5 | Somewhat Conservative |
| 1455 | 6 | Conservative |
| 698 | 7 | Very Conservative |
| 17192 | 8 | Not sure |
| 17406 | 98 | skipped |
| 255 | 99 | not asked |
| | | |

$CC16_{-}340m$

SenCand2Name

| 1403 | 1 | Very Liberal |
|-------|----------------|-----------------------|
| 2075 | 2 | Liberal |
| 2277 | 3 | Somewhat Liberal |
| 4296 | 4 | Middle of the Road |
| 5223 | 5 | Somewhat Conservative |
| 9100 | 6 | Conservative |
| 5905 | $\overline{7}$ | Very Conservative |
| 16788 | 8 | Not sure |
| 17278 | 98 | skipped |
| 255 | 99 | not asked |

| 4504 | 1 | Very Liberal |
|-------|----|-----------------------|
| 7401 | 2 | Liberal |
| 6009 | 3 | Somewhat Liberal |
| 6271 | 4 | Middle of the Road |
| 2283 | 5 | Somewhat Conservative |
| 1973 | 6 | Conservative |
| 976 | 7 | Very Conservative |
| 32750 | 8 | Not sure |
| 2403 | 98 | skipped |
| 30 | 99 | not asked |
| | | |

$CC16_340o$

HouseCand2Name

| 815 | 1 | Very Liberal |
|-------|----------------|-----------------------|
| 1430 | 2 | Liberal |
| 1951 | 3 | Somewhat Liberal |
| 5130 | 4 | Middle of the Road |
| 5545 | 5 | Somewhat Conservative |
| 9493 | 6 | Conservative |
| 5782 | $\overline{7}$ | Very Conservative |
| 31595 | 8 | Not sure |
| 2811 | 98 | skipped |
| 48 | 99 | not asked |

| 254 | 1 | V . T' 11 |
|-------|----|-------------------------|
| 354 | 1 | Very Liberal |
| 534 | 2 | Liberal |
| 482 | 3 | Somewhat Liberal |
| 726 | 4 | Middle of the Road |
| 729 | 5 | Somewhat Conservative |
| 1195 | 6 | Conservative |
| 702 | 7 | Very Conservative |
| 2893 | 8 | Not sure |
| 56108 | 98 | skipped |
| 877 | 99 | not asked |
| | | |

CC16_350

SCOTUS Appointments

Do you happen to know whether most of the current U.S. Supreme Court Justices were appointed by Democratic or Republican presidents?

| 1439 | 1 | Most were appointed by Democratic presidents |
|-------|---|-------------------------------------------------------------|
| 2625 | 2 | Most were appointed by Republican presidents |
| 3966 | 3 | An equal number were appointed by Democratic and Republican |
| | | presidents |
| 5221 | 4 | Not sure |
| 18 | 8 | skipped |
| 51331 | 9 | not asked |

CC16_351A

Supreme Court Nomination. Approve the nomination of Merrick Garland to the Supreme Court of the United States.

| 7323 | 1 | For |
|-------|---|-----------|
| 5883 | 2 | Against |
| 51394 | 8 | skipped |
| 0 | 9 | not asked |

$CC16_{351B}$

Trans-Pacific Partnership Act Free trade agreement among 12 Pacific nations (Australia, Brunei, Canada, Chile, Japan, Malaysia, Mexico, New Zealand, Peru, Singapore, and the US).

Congress considers many issues. If you were in Congress would you vote FOR or AGAINST each of the following?

| 35561 | 1 | For |
|-------|---|-----------|
| 28913 | 2 | Against |
| 126 | 8 | skipped |
| 0 | 9 | not asked |

CC16_351C A USA Freedom Act Ends the US government's phone surveillance database program. Allows individual phone companies to keep such databases, and allows the government to access those records if there is reasonable suspicion an individual is connected to a terrorist organization.

Congress considers many issues. If you were in Congress would you vote FOR or AGAINST each of the following?

| 9598 | 1 | For |
|-------|---|-----------|
| 3557 | 2 | Against |
| 51445 | 8 | skipped |
| 0 | 9 | not asked |

CC16_351D

Trade Adjustment Assistance Act. Provides education assistance and retraining to workers who have lost their jobs as a result of foreign trade.

| 11067 | 1 | For |
|-------|---|-----------|
| 2162 | 2 | Against |
| 51371 | 8 | skipped |
| 0 | 9 | not asked |

$CC16_351E$

Education Reform. Repeals the No Child Left Behind Act, which required testing of all students and penalized schools that fell below federal standards. Allows states to identify and improve poor performing schools.

Congress considers many issues. If you were in Congress would you vote FOR or AGAINST each of the following?

| 1 | For |
|---|-----------|
| 2 | Against |
| 8 | skipped |
| 9 | not asked |
| | - |

CC16_351F Highway and Transportation Funding Act. Authorizes \$305 Billion to repair and expand highways, bridges, and transit over the next 5 years.

Congress considers many issues. If you were in Congress would you vote FOR or AGAINST each of the following?

 53279
 1
 For

 11116
 2
 Against

 205
 8
 skipped

 0
 9
 not asked

 $CC16_{-}351G$

Iran Sanctions Act Imposes new sanctions on Iran, if Iran does not agree to reduce its nuclear program by June 30.

| 51177 | 1 | For |
|-------|---|-----------|
| 13219 | 2 | Against |
| 204 | 8 | skipped |
| 0 | 9 | not asked |

$CC16_{-}351H$

Medicare

Accountability and Cost Reform Act. Shifts Medicare from feefor-service to pay-for-performance. Ties Medicare payments to doctors to quality of care measures. Requires higher premiums for seniors who make more than \$134,000. Renews the Children Health Insurance Program (CHIP).

Congress considers many issues. If you were in Congress would you vote FOR or AGAINST each of the following?

| 43780 | 1 | For |
|-------|---|-----------|
| 20545 | 2 | Against |
| 275 | 8 | skipped |
| 0 | 9 | not asked |

 $CC16_{-}351I$

Repeal Affordable Care Act. Would repeal the Affordable Care Act of 2009 (also known as Obamacare).

Congress considers many issues. If you were in Congress would you vote FOR or AGAINST each of the following?

| 34693 | 1 | For |
|-------|---|-----------|
| 29816 | 2 | Against |
| 91 | 8 | skipped |
| 0 | 9 | not asked |

$CC16_{-}351K$

Minimum wage. Raises the federal minimum wage to \$12 an hour by 2020.

| 45106 | 1 | For |
|-------|---|-----------|
| 19475 | 2 | Against |
| 19 | 8 | skipped |
| 0 | 9 | not asked |

With which party, if any, are you registered?

| 15980 | 1 | No Party, Independent, Decline to state |
|-------|---|-----------------------------------------|
| 24084 | 2 | Democratic Party |
| 15908 | 3 | Republican Party |
| 1021 | 4 | Other |
| 73 | 8 | skipped |
| 7534 | 9 | not asked |

$CC16_{-}361$

Residence

How long have you lived at your present address?

| 668 | 1 | Less than 1 month |
|-------|---|-------------------|
| 4557 | 2 | 2 to 6 months |
| 2805 | 3 | 7 to 11 months |
| 8687 | 4 | 1 to 2 years |
| 8399 | 5 | 3 to 4 years |
| 39386 | 6 | 5 or more years |
| 98 | 8 | skipped |
| 0 | 9 | not asked |
| | | |

$CC16_{-364}$

Does R Intend to Vote in 2016

Do you intend to vote in the 2016 general election?

| 49805 | 1 | Yes, definitely |
|-------|---|-------------------------------------|
| 4828 | 2 | Probably |
| 1521 | 3 | I already voted (early or absentee) |
| 5211 | 4 | No |
| 3123 | 5 | Undecided |
| 0 | 6 | Undecided (1) |
| 112 | 8 | skipped |
| 0 | 9 | not asked |

For which candidate for President of the United States did you vote?

| 478 | 1 | Donald Trump (Republican) |
|-------|---|--------------------------------|
| 831 | 2 | Hillary Clinton (Democrat) |
| 85 | 3 | Gary Johnson (Libertarian) |
| 40 | 4 | Jill Stein (Green) |
| 45 | 5 | Other |
| 11 | 6 | I didn't vote in this election |
| 25 | 7 | I'm not sure |
| 6 | 8 | skipped |
| 63079 | 9 | not asked |

$CC16_{-}364c$

2016 President preference

Which candidate for President of the United States do you prefer?

| 19227 | 1 | Donald Trump (Republican) |
|-------|---|-------------------------------|
| 27502 | 2 | Hillary Clinton (Democrat) |
| 3145 | 3 | Gary Johnson (Libertarian) |
| 1400 | 4 | Jill Stein (Green) |
| 1880 | 5 | Other |
| 3312 | 6 | I won't vote in this election |
| 6536 | 7 | I'm not sure |
| 77 | 8 | skipped |
| 1521 | 9 | not asked |

Post-election

 $CC16_401$

Vote 2016 (Post)

Which of the following statements best describes you?

| 1802 | 1 | I did not vote in the election this November. |
|-------------|----|-----------------------------------------------|
| 750 | 2 | I thought about voting this time but didn't. |
| 754 | 3 | I usually vote, but didn't this time. |
| 487 | 4 | I attempted to vote but did not or could not. |
| 45292 | 5 | I definitely voted in the General Election. |
| 89 | 8 | skipped |
| 3725 | 9 | not asked |
| 0 | -1 | No Data |
| $CC16_402a$ | | Main reason - no vote |

What was the main reason you did not vote?

| 69 | 1 | I forgot |
|-------|----|-------------------------------------------------------------|
| 762 | 2 | I'm not interested |
| 317 | 3 | Too busy |
| 1950 | 4 | Did not like the candidates |
| 1653 | 5 | I am not registered |
| 122 | 6 | I did not have the correct form of identification |
| 267 | 7 | Out of town |
| 475 | 8 | Sick or disabled |
| 152 | 9 | Transportation |
| 20 | 10 | Bad weather |
| 128 | 11 | The line at the polls was too long |
| 65 | 12 | I was not allowed to vote at the polls, even though I tried |
| 112 | 13 | I requested but did not receive an absentee ballot |
| 73 | 14 | I did not know where to vote |
| 309 | 15 | I did not feel that I knew enough about the choices |
| 891 | 16 | Other |
| 249 | 55 | Don't know |
| 13 | 98 | skipped |
| 45272 | 99 | not asked |
| 0 | 1 | N D (|

0 -1 No Data

Was there any other reason you did not vote?

| 79 | 1 | I forgot |
|-------|----|-------------------------------------------------------------|
| 845 | 2 | I'm not interested |
| 327 | 3 | Too busy |
| 923 | 4 | Did not like the candidates |
| 715 | 5 | I am not registered |
| 81 | 6 | I did not have the correct form of identification |
| 166 | 7 | Out of town |
| 208 | 8 | Sick or disabled |
| 194 | 9 | Transportation |
| 38 | 10 | Bad weather |
| 113 | 11 | The line at the polls was too long |
| 66 | 12 | I was not allowed to vote at the polls, even though I tried |
| 83 | 13 | I requested but did not receive an absentee ballot |
| 113 | 14 | I did not know where to vote |
| 487 | 15 | I did not feel that I knew enough about the choices |
| 1073 | 16 | Other |
| 1305 | 55 | Don't know |
| 535 | 98 | skipped |
| 45548 | 99 | not asked |
| 0 | -1 | No Data |
| | | |

$CC16_403$

Vote Method

Did you vote in person on Election Day, in person before Election Day, or by mail (that is, absentee or vote by mail)?

| 24462 | 1 | In person on election day |
|-------|----|---------------------------------------|
| 9929 | 2 | In person before election day (early) |
| 11020 | 3 | Voted by mail (or absentee) |
| 290 | 4 | Don't know |
| 78 | 8 | skipped |
| 7120 | 9 | not asked |
| 0 | -1 | No Data |

Did you vote at a precinct polling place or at a vote center?

| 19795 | 1 | At a precinct polling place |
|-------|----|-----------------------------|
| 4045 | 2 | At a vote center |
| 626 | 8 | skipped |
| 28433 | 9 | not asked |
| 0 | -1 | No Data |

$CC16_404$

Wait to Vote

Approximately, how long did you have to wait in line to vote?

| 1 | Not at all |
|----|---------------------------------|
| 2 | Less than 10 minutes |
| 3 | 10 - 30 minutes |
| 4 | 31 minutes - 1 hour |
| 5 | More than 1 hour |
| 6 | Don't know |
| 8 | skipped |
| 9 | not asked |
| -1 | No Data |
| | 2 3 4 5 6 8 9 |

 $CC16_405$

Election Day Registration

Did you register to vote at the polls or city office on Election Day this year?

| 572 | 1 | Yes |
|-------|----|-----------|
| 4292 | 2 | No |
| 3 | 8 | skipped |
| 48032 | 9 | not asked |
| 0 | -1 | No Data |

Was there a problem with your voter registration or voter identification when you tried to vote?

| 44647 | 1 | No |
|-------|----|-----------|
| 1067 | 2 | Yes |
| 65 | 8 | skipped |
| 7120 | 9 | not asked |
| 0 | -1 | No Data |

$CC16_406b_1$

What was the problem? Check all that apply.

| 199 | 1 | selected |
|-------|----|--------------|
| 882 | 2 | not selected |
| 0 | 8 | skipped |
| 51818 | 9 | not asked |
| 0 | -1 | No Data |

$CC16_406b_2$

What was the problem? Check all that apply.

| 290 | 1 | selected |
|-------|----|--------------|
| 791 | 2 | not selected |
| 0 | 8 | skipped |
| 51818 | 9 | not asked |
| 0 | -1 | No Data |

$CC16_406b_3$

What was the problem? Check all that apply.

| 161 | 1 | selected |
|-------|----|--------------|
| 920 | 2 | not selected |
| 0 | 8 | skipped |
| 51818 | 9 | not asked |
| 0 | -1 | No Data |

Wrong Place

ID

Registration

What was the problem? Check all that apply.

| 418 | 1 | selected |
|-------|----|--------------|
| 663 | 2 | not selected |
| 0 | 8 | skipped |
| 51818 | 9 | not asked |
| 0 | -1 | No Data |

$CC16_406c$

Were you allowed to vote?

| 122 | 1 | No, I was not allowed to vote |
|-------|----|--------------------------------------------------|
| 176 | 2 | I was allowed to vote using a provisional ballot |
| 766 | 3 | I voted |
| 4 | 8 | skipped |
| 51831 | 9 | not asked |
| 0 | -1 | No Data |
| | | |

$CC16_407a$

Feel Intimidated

Allowed to Vote

Did you personally feel intimidated at the place where you voted?

| 847 | 1 | Yes |
|-------|----|----------------|
| 33393 | 2 | No |
| 112 | 3 | Don't remember |
| 39 | 8 | skipped |
| 18508 | 9 | not asked |
| 0 | -1 | No Data |

For whom did you vote for President of the United States?

| 18755 | 1 | Donald Trump (Republican) |
|-------|----|--------------------------------|
| 22136 | 2 | Hillary Clinton (Democrat) |
| 1829 | 3 | Gary Johnson (Libertarian) |
| 913 | 4 | Jill Stein (Green) |
| 163 | 8 | Evan McMullin (Independent) |
| 1136 | 5 | Other |
| 81 | 6 | I didn't vote in this election |
| 229 | 7 | I'm not sure |
| 27 | 98 | skipped |
| 7630 | 99 | not asked |
| 0 | -1 | No Data |

$CC16_410a_nv$

2016 President preference (Post)

Which candidate did you prefer for President of the United States?

| 2163 | 1 | Donald Trump (Republican) |
|-------|----|-----------------------------|
| 2454 | 2 | Hillary Clinton (Democrat) |
| 430 | 3 | Gary Johnson (Libertarian) |
| 213 | 4 | Jill Stein (Green) |
| 21 | 8 | Evan McMullin (Independent) |
| 598 | 5 | Other |
| 1732 | 7 | I'm not sure |
| 21 | 98 | skipped |
| 45267 | 99 | not asked |
| 0 | -1 | No Data |
| | | |

 $CC16_413a$

Attorney General

For whom did you vote for in the following state elections ...

| 16349 | 1 | Democratic candidate |
|-------|----|-----------------------------------|
| 13331 | 2 | Republican candidate |
| 939 | 3 | Other candidate |
| 3691 | 4 | Did not vote in this race |
| 10698 | 5 | There was no race for this office |
| 261 | 8 | skipped |
| 7630 | 9 | not asked |
| 0 | -1 | No Data |

| 15607 | 1 | Democratic candidate |
|-------|----|-----------------------------------|
| 13236 | 2 | Republican candidate |
| 928 | 3 | Other candidate |
| 3749 | 4 | Did not vote in this race |
| 11397 | 5 | There was no race for this office |
| 352 | 8 | skipped |
| 7630 | 9 | not asked |
| 0 | -1 | No Data |
| | | |

For whom did you vote for in the following state elections ...

CC16_413c

State Senate

For whom did you vote for in the following state elections ...

| 1 | Democratic candidate |
|----|-----------------------------------|
| 2 | Republican candidate |
| 3 | Other candidate |
| 4 | Did not vote in this race |
| 5 | There was no race for this office |
| 8 | skipped |
| 9 | not asked |
| -1 | No Data |
| | 2 3 4 5 8 |

$CC16_413d$

State Legislature's Lower Chamber

For whom did you vote for in the following state elections ...

| 19783 | 1 | Democratic candidate |
|-------|----|-----------------------------------|
| 16979 | 2 | Republican candidate |
| 1206 | 3 | Other candidate |
| 3377 | 4 | Did not vote in this race |
| 3532 | 5 | There was no race for this office |
| 388 | 8 | skipped |
| 7634 | 9 | not asked |
| 0 | -1 | No Data |
| | | |

Would you approve of the use of U.S. military troops in order to ... ? (Please check all that apply)

| 9521 | 1 | selected |
|-------|----|--------------|
| 43378 | 2 | not selected |
| 0 | 8 | skipped |
| 0 | 9 | not asked |
| 0 | -1 | No Data |

$CC16_414_2$

 $CC16_{414_{1}}$

Would you approve of the use of U.S. military troops in order to ... ? (Please check all that apply)

| 34290 | 1 | selected |
|-------|----|--------------|
| 18609 | 2 | not selected |
| 0 | 8 | skipped |
| 0 | 9 | not asked |
| 0 | -1 | No Data |

 $CC16_{4}14_{3}$

Intervene in a region where there is genocide or a civil war

Would you approve of the use of U.S. military troops in order to ... ? (Please check all that apply)

| 20546 | 1 | selected |
|-------|----|--------------|
| 32353 | 2 | not selected |
| 0 | 8 | skipped |
| 0 | 9 | not asked |
| 0 | -1 | No Data |
| | | |

 $CC16_414_4$

Assist the spread of democracy

Would you approve of the use of U.S. military troops in order to ... ? (Please check all that apply)

| 7896 | 1 | selected |
|-------|----|--------------|
| 45003 | 2 | not selected |
| 0 | 8 | skipped |
| 0 | 9 | not asked |
| 0 | -1 | No Data |

Destroy a terrorist camp

| CC16_ | 414_{5} |
|-------|-----------|
| | |

Protect American allies under attack by foreign nations

Would you approve of the use of U.S. military troops in order to ... ? (Please check all that apply)

| 37979 | 1 | selected |
|-------|----|--------------|
| 14920 | 2 | not selected |
| 0 | 8 | skipped |
| 0 | 9 | not asked |
| 0 | -1 | No Data |

$CC16_414_6$

Help the United Nations uphold international law

Would you approve of the use of U.S. military troops in order to ... ? (Please check all that apply)

| 24159 | 1 | selected |
|-------|----|--------------|
| 28740 | 2 | not selected |
| 0 | 8 | skipped |
| 0 | 9 | not asked |
| 0 | -1 | No Data |

 $CC16_{4}14_{7}$

None of the above

Would you approve of the use of U.S. military troops in order to ... ? (Please check all that apply)

| 5407 | 1 | selected |
|-------|----|--------------|
| 47492 | 2 | not selected |
| 0 | 8 | skipped |
| 0 | 9 | not asked |
| 0 | -1 | No Data |

$CC16_415r$

If your state were to have a budget deficit this year it would have to raise taxes on income and sales or cut spending, such as on education, health care, welfare, and road construction. What would you prefer more, raising taxes or cutting spending? Choose a point along the scale from 100

| Min. | 0.00 |
|---------|----------|
| 1st Qu. | 42.00 |
| Median | 52.00 |
| Mean | 57.50 |
| 3rd Qu. | 76.00 |
| Max. | 100.00 |
| NA's | 18240.00 |

CC16_416r

Income vs Sales Taxes

If the state had to raise taxes, what share of the tax increase should come from increased income taxes and what share from increased sales taxes? Choose a point along the scale from 100

| Min. | 0.00 |
|---------|----------|
| 1st Qu. | 26.00 |
| Median | 50.00 |
| Mean | 46.79 |
| 3rd Qu. | 62.00 |
| Max. | 100.00 |
| NA's | 20756.00 |

Attend local political meetings (such as school board or city council)

During the past year did you ... (Check all that apply)

| 6238 | 1 | selected |
|-------|----|--------------|
| 46661 | 2 | not selected |
| 0 | 8 | skipped |
| 0 | 9 | not asked |
| 0 | -1 | No Data |

CC16_417a_2

During the past year did you ... (Check all that apply)

| 8540 | 1 | selected |
|-------|----|--------------|
| 44359 | 2 | not selected |
| 0 | 8 | skipped |
| 0 | 9 | not asked |
| 0 | -1 | No Data |

$CC16_417a_3$

Work for a candidate or campaign

During the past year did you ... (Check all that apply)

| 3215 | 1 | selected |
|-------|----|--------------|
| 49684 | 2 | not selected |
| 0 | 8 | skipped |
| 0 | 9 | not asked |
| 0 | -1 | No Data |
| | | |

 $CC16_417a_4$

Donate money to a candidate, campaign, or political organization

During the past year did you ... (Check all that apply)

| 12390 | 1 | selected |
|-------|----|--------------|
| 40509 | 2 | not selected |
| 0 | 8 | skipped |
| 0 | 9 | not asked |
| 0 | -1 | No Data |

$CC16_417a_5$

Donate blood

During the past year did you ... (Check all that apply)

| 6933 | 1 | selected |
|-------|----|--------------|
| 45966 | 2 | not selected |
| 0 | 8 | skipped |
| 0 | 9 | not asked |
| 0 | -1 | No Data |

During the past year did you ... (Check all that apply)

| 30468 | 1 | selected |
|-------|----|--------------|
| 22431 | 2 | not selected |
| 0 | 8 | skipped |
| 0 | 9 | not asked |
| 0 | -1 | No Data |

$CC16_417bx_1$

Please indicate to which of the following groups or people you donated money. Select all that apply.

| 9964 | 1 | selected |
|-------|----|--------------|
| 2447 | 2 | not selected |
| 0 | 8 | skipped |
| 40488 | 9 | not asked |
| 0 | -1 | No Data |

 $CC16_417bx_2$

Candidate for U.S. Senate in my state

Please indicate to which of the following groups or people you donated money. Select all that apply.

| 1951 | 1 | selected |
|-------|----|--------------|
| 10460 | 2 | not selected |
| 0 | 8 | skipped |
| 40488 | 9 | not asked |
| 0 | -1 | No Data |

 $CC16_417bx_3$

Candidate for U.S. Senate in another state

Please indicate to which of the following groups or people you donated money. Select all that apply.

| 1334 | 1 | selected |
|-------|----|--------------|
| 11077 | 2 | not selected |
| 0 | 8 | skipped |
| 40488 | 9 | not asked |
| 0 | -1 | No Data |

Candidate for President

Please indicate to which of the following groups or people you donated money. Select all that apply.

| 1540 | 1 | selected |
|-------|----|--------------|
| 10871 | 2 | not selected |
| 0 | 8 | skipped |
| 40488 | 9 | not asked |
| 0 | -1 | No Data |

$CC16_417bx_5$

Candidate for U.S. House in another state

Please indicate to which of the following groups or people you donated money. Select all that apply.

| 837 | 1 | selected |
|-------|----|--------------|
| 11574 | 2 | not selected |
| 0 | 8 | skipped |
| 40488 | 9 | not asked |
| 0 | -1 | No Data |

CC16_417bx_6

Candidate for state office

Please indicate to which of the following groups or people you donated money. Select all that apply.

| 1388 | 1 | selected |
|-------|----|--------------|
| 11023 | 2 | not selected |
| 0 | 8 | skipped |
| 40488 | 9 | not asked |
| 0 | -1 | No Data |

 $CC16_417bx_7$

Political party committee (such as the DNC or RNC)

Please indicate to which of the following groups or people you donated money. Select all that apply.

| 3085 | 1 | selected |
|-------|----|--------------|
| 9326 | 2 | not selected |
| 0 | 8 | skipped |
| 40488 | 9 | not asked |
| 0 | -1 | No Data |

CC16_417bx_8

Political action committee at work (such as corporate or union PAC)

Please indicate to which of the following groups or people you donated money. Select all that apply.

| 1051 | 1 | selected |
|-------|----|--------------|
| 11360 | 2 | not selected |
| 0 | 8 | skipped |
| 40488 | 9 | not asked |
| 0 | -1 | No Data |

CC16_417bx_9

Political group (not at your work)

Please indicate to which of the following groups or people you donated money. Select all that apply.

| 889 | 1 | selected |
|-------|----|--------------|
| 11522 | 2 | not selected |
| 0 | 8 | skipped |
| 40488 | 9 | not asked |
| 0 | -1 | No Data |

$CC16_417bx_10$

Please indicate to which of the following groups or people you donated money. Select all that apply.

| 666 | 1 | selected |
|-------|----|--------------|
| 11745 | 2 | not selected |
| 0 | 8 | skipped |
| 40488 | 9 | not asked |
| 0 | -1 | No Data |

Other

Approximately how much did you contribute to all candidates and committees over the last year?

Min. 1.00 1st Qu. 40.00 Median 100.00 Mean 1158.70 3rd Qu. 250.00 Max. 1000000.00 NA's 52472.00

CC16_417e_1 Campaign contributions are an effective way to influence public policy

Thinking about campaign contributions in general, to what extent do you agree or disagree with the following statements?

| 348 | 1 | Strongly disagree |
|-------|----|----------------------------|
| 590 | 2 | Somewhat disagree |
| 1426 | 3 | Neither agree nor disagree |
| 2308 | 4 | Somewhat agree |
| 827 | 5 | Strongly agree |
| 24 | 8 | skipped |
| 47376 | 9 | not asked |
| 0 | -1 | No Data |
| | | |

$CC16_417e_2$

Campaign contributions are an effective way to help my business/industry

Thinking about campaign contributions in general, to what extent do you agree or disagree with the following statements?

| 831 | 1 | Strongly disagree |
|-------|----|----------------------------|
| 789 | 2 | Somewhat disagree |
| 2395 | 3 | Neither agree nor disagree |
| 1042 | 4 | Somewhat agree |
| 432 | 5 | Strongly agree |
| 34 | 8 | skipped |
| 47376 | 9 | not asked |
| 0 | -1 | No Data |

CC16_417e_3

Campaign contributions allow me to be part of a network with other contributors

Thinking about campaign contributions in general, to what extent do you agree or disagree with the following statements?

| 465 | 1 | Strongly disagree |
|-------|----|----------------------------|
| 494 | 2 | Somewhat disagree |
| 1731 | 3 | Neither agree nor disagree |
| 2112 | 4 | Somewhat agree |
| 680 | 5 | Strongly agree |
| 41 | 8 | skipped |
| 47376 | 9 | not asked |
| 0 | -1 | No Data |
| | | |

 $CC16_417e_4$

I prefer to give directly to candidates rather than contribute money to a political party organization

Thinking about campaign contributions in general, to what extent do you agree or disagree with the following statements?

| 178 | 1 | Strongly disagree |
|---------------------|----|-----------------------------------------------------------------------------------------------------|
| 253 | 2 | Somewhat disagree |
| 879 | 3 | Neither agree nor disagree |
| 1745 | 4 | Somewhat agree |
| 2446 | 5 | Strongly agree |
| 22 | 8 | skipped |
| 47376 | 9 | not asked |
| 0 | -1 | No Data |
| $\rm CC16_417e_5$ | | For anyone who can afford to contribute, it is a civic duty to contribute financially to campaigns. |

Thinking about campaign contributions in general, to what extent do you agree or disagree with the following statements?

| 1563 | 1 | Strongly disagree |
|-------|----|----------------------------|
| 881 | 2 | Somewhat disagree |
| 1699 | 3 | Neither agree nor disagree |
| 971 | 4 | Somewhat agree |
| 385 | 5 | Strongly agree |
| 24 | 8 | skipped |
| 47376 | 9 | not asked |
| 0 | -1 | No Data |

Did a candidate or political campaign organization contact you during the 2016 election?

| 28570 | 1 | Yes |
|-------|----|-----------|
| 24266 | 2 | No |
| 63 | 8 | skipped |
| 0 | 9 | not asked |
| 0 | -1 | No Data |

$CC416_25b_1$

How did these candidates or campaigns contact you? Check all that apply.

| 5848 | 1 | selected |
|-------|----|--------------|
| 22723 | 2 | not selected |
| 0 | 8 | skipped |
| 24328 | 9 | not asked |
| 0 | -1 | No Data |

$CC416_25b_2$

Phone call

In person

How did these candidates or campaigns contact you? Check all that apply.

| 20943 | 1 | selected |
|-------|----|--------------|
| 7628 | 2 | not selected |
| 0 | 8 | skipped |
| 24328 | 9 | not asked |
| 0 | -1 | No Data |

$CC416_{25b_{3}}$

Email or text message

How did these candidates or campaigns contact you? Check all that apply.

| 15428 | 1 | selected |
|-------|----|--------------|
| 13143 | 2 | not selected |
| 0 | 8 | skipped |
| 24328 | 9 | not asked |
| 0 | -1 | No Data |

How did these candidates or campaigns contact you? Check all that apply.

| 14961 | 1 | selected |
|-------|----|--------------|
| 13610 | 2 | not selected |
| 0 | 8 | skipped |
| 24328 | 9 | not asked |
| 0 | -1 | No Data |

$CC16_418a$

Have you ever run for elective office at any level of government (local, state or federal)?

| 1998 | 1 | Yes |
|-------|----|-----------|
| 50725 | 2 | No |
| 176 | 8 | skipped |
| 0 | 9 | not asked |
| 0 | -1 | No Data |

$CC16_418bx_1$

School Board

Run for Office

Which of the following offices have you run for? Select all that apply.

| 530 | 1 | selected |
|-------|----|--------------|
| 1469 | 2 | not selected |
| 0 | 8 | skipped |
| 50900 | 9 | not asked |
| 0 | -1 | No Data |

CC16_418bx_2 Other local

Other local board or commission (e.g. zoning commission)

Which of the following offices have you run for? Select all that apply.

| 401 | 1 | selected |
|-------|----|--------------|
| 1598 | 2 | not selected |
| 0 | 8 | skipped |
| 50900 | 9 | not asked |
| 0 | -1 | No Data |

Mayor

Which of the following offices have you run for? Select all that apply.

| 656 | 1 | selected |
|-------|----|--------------|
| 1343 | 2 | not selected |
| 0 | 8 | skipped |
| 50900 | 9 | not asked |
| 0 | -1 | No Data |

$CC16_418bx_4$

Which of the following offices have you run for? Select all that apply.

| 257 | 1 | selected |
|-------|----|--------------|
| 1742 | 2 | not selected |
| 0 | 8 | skipped |
| 50900 | 9 | not asked |
| 0 | -1 | No Data |

$CC16_418bx_5$

City or District Attorney

Which of the following offices have you run for? Select all that apply.

| 173 | 1 | selected |
|-------|----|--------------|
| 1826 | 2 | not selected |
| 0 | 8 | skipped |
| 50900 | 9 | not asked |
| 0 | -1 | No Data |

 $CC16_418bx_6$

Countywide office (e.g. supervisor)

Which of the following offices have you run for? Select all that apply.

| 214 | 1 | selected |
|-------|----|--------------|
| 1785 | 2 | not selected |
| 0 | 8 | skipped |
| 50900 | 9 | not asked |
| 0 | -1 | No Data |

Which of the following offices have you run for? Select all that apply.

| 283 | 1 | selected |
|-------|----|--------------|
| 1716 | 2 | not selected |
| 0 | 8 | skipped |
| 50900 | 9 | not asked |
| 0 | -1 | No Data |

$CC16_418bx_8$

Statewide office

Which of the following offices have you run for? Select all that apply.

| 1 | selected |
|----|--------------|
| 2 | not selected |
| 8 | skipped |
| 9 | not asked |
| -1 | No Data |
| | 2 8 9 |

$CC16_418bx_9$

Federal legislature (U.S. House or Senate)

Which of the following offices have you run for? Select all that apply.

| 92 | 1 | selected |
|-------|----|--------------|
| 1907 | 2 | not selected |
| 0 | 8 | skipped |
| 50900 | 9 | not asked |
| 0 | -1 | No Data |

$CC16_418bx_10$

Judge

Which of the following offices have you run for? Select all that apply.

| 61 | 1 | selected |
|-------|----|--------------|
| 1938 | 2 | not selected |
| 0 | 8 | skipped |
| 50900 | 9 | not asked |
| 0 | -1 | No Data |

Which of the following offices have you run for? Select all that apply.

| 353 | 1 | selected |
|-------|----|--------------|
| 1646 | 2 | not selected |
| 0 | 8 | skipped |
| 50900 | 9 | not asked |
| 0 | -1 | No Data |

$CC16_421a$

Party Identification

Generally speaking, do you think of yourself as a ... ?

| 20270 | 1 | Democrat |
|-------|----|-------------|
| 14245 | 2 | Republican |
| 15787 | 3 | Independent |
| 2595 | 4 | Other |
| 2 | 8 | skipped |
| 0 | 9 | not asked |
| 0 | -1 | No Data |
| | | |

$CC16_421_dem$

Strong Democrat

Would you call yourself a strong Democrat or not so strong Democrat?

| 13036 | 1 | Strong Democrat |
|-------|----|------------------------|
| 7207 | 2 | Not so strong Democrat |
| 30 | 8 | skipped |
| 32626 | 9 | not asked |
| 0 | -1 | No Data |

$CC16_421_rep$

Strong Republican

Would you call yourself a strong Republican or not so strong Republican?

| 7846 | 1 | Strong Republican |
|-------|----|--------------------------|
| 6384 | 2 | Not so strong Republican |
| 15 | 8 | skipped |
| 38654 | 9 | not asked |
| 0 | -1 | No Data |

Do you think of yourself as closer to the Democratic or the Republican party?

| 4654 | 1 | The Democratic Party |
|-------|----|----------------------|
| 4729 | 2 | The Republican Party |
| 8118 | 3 | Neither |
| 836 | 8 | Not sure |
| 46 | 98 | skipped |
| 34516 | 99 | not asked |
| 0 | -1 | No Data |

$CC16_422c$

Angry Racism Exists

I am angry that racism exists.

| 30700 | 1 | Strongly agree |
|-------|----|----------------------------|
| 11780 | 2 | Somewhat agree |
| 7913 | 3 | Neither agree nor disagree |
| 1384 | 4 | Somewhat disagree |
| 1057 | 5 | Strongly disagree |
| 65 | 8 | skipped |
| 0 | 9 | not asked |
| 0 | -1 | No Data |
| | | |

$CC16_422d$

Racial Advantages

White people in the U.S. have certain advantages because of the color of their skin.

| 14815 | 1 | Strongly agree |
|-------|----|----------------------------|
| 13162 | 2 | Somewhat agree |
| 8926 | 3 | Neither agree nor disagree |
| 6627 | 4 | Somewhat disagree |
| 9307 | 5 | Strongly disagree |
| 62 | 8 | skipped |
| 0 | 9 | not asked |
| 0 | -1 | No Data |

I often find myself fearful of people of other races.

| 1364 | 1 | Strongly agree |
|-------|----|----------------------------|
| 6383 | 2 | Somewhat agree |
| 11967 | 3 | Neither agree nor disagree |
| 12828 | 4 | Somewhat disagree |
| 20233 | 5 | Strongly disagree |
| 124 | 8 | skipped |
| 0 | 9 | not asked |
| 0 | -1 | No Data |

CC16_422f

Racial Problems Isolated

Racial problems in the U.S. are rare, isolated situations.

| 2837 | 1 | Strongly agree |
|-------|----|----------------------------|
| 7712 | 2 | Somewhat agree |
| 8765 | 3 | Neither agree nor disagree |
| 15810 | 4 | Somewhat disagree |
| 17654 | 5 | Strongly disagree |
| 121 | 8 | skipped |
| 0 | 9 | not asked |
| 0 | -1 | No Data |
| | | |

$CC16_423a$

House Candidate 1

What is the race or ethnicity of the following candidates or politicians?

| 25538 | 1 | White |
|-------|----|-----------|
| 4780 | 2 | Black |
| 2832 | 3 | Hispanic |
| 964 | 4 | Asian |
| 749 | 5 | Other |
| 16414 | 6 | Not sure |
| 1597 | 8 | skipped |
| 25 | 9 | not asked |
| 0 | -1 | No Data |

What is the race or ethnicity of the following candidates or politicians?

| 32500 | 1 | White |
|-------|----|-----------|
| 1119 | 2 | Black |
| 2151 | 3 | Hispanic |
| 333 | 4 | Asian |
| 397 | 5 | Other |
| 14509 | 6 | Not sure |
| 1852 | 8 | skipped |
| 38 | 9 | not asked |
| 0 | -1 | No Data |

$CC16_423c$

Current U.S. Representative

What is the race or ethnicity of the following candidates or politicians?

| 4450 | 1 | White |
|-------|----|-----------|
| 320 | 2 | Black |
| 174 | 3 | Hispanic |
| 65 | 4 | Asian |
| 30 | 5 | Other |
| 1115 | 6 | Not sure |
| 45962 | 8 | skipped |
| 783 | 9 | not asked |
| 0 | -1 | No Data |

$CC16_426_1$

Welfare

State legislatures must make choices when making spending decisions on important state programs. Would you like your legislature to increase or decrease spending on the five areas below?

| 4995 | 1 | Greatly increase |
|-------|----|-------------------|
| 7657 | 2 | Slightly increase |
| 19534 | 3 | Maintain |
| 10176 | 4 | Slightly decrease |
| 10398 | 5 | Greatly decrease |
| 139 | 8 | skipped |
| 0 | 9 | not asked |
| 0 | -1 | No Data |
| | | |

State legislatures must make choices when making spending decisions on important state programs. Would you like your legislature to increase or decrease spending on the five areas below?

| 13550 | 1 | Greatly increase |
|-------|----|-------------------|
| 14765 | 2 | Slightly increase |
| 16781 | 3 | Maintain |
| 4562 | 4 | Slightly decrease |
| 3096 | 5 | Greatly decrease |
| 145 | 8 | skipped |
| 0 | 9 | not asked |
| 0 | -1 | No Data |

 $CC16_{426_{3}}$

Education

State legislatures must make choices when making spending decisions on important state programs. Would you like your legislature to increase or decrease spending on the five areas below?

| 18166 | 1 | Greatly increase |
|-------|----|-------------------|
| 15144 | 2 | Slightly increase |
| 14460 | 3 | Maintain |
| 2993 | 4 | Slightly decrease |
| 1969 | 5 | Greatly decrease |
| 167 | 8 | skipped |
| 0 | 9 | not asked |
| 0 | -1 | No Data |

$CC16_426_4$

Law Enforcement

State legislatures must make choices when making spending decisions on important state programs. Would you like your legislature to increase or decrease spending on the five areas below?

| 11346 | 1 | Greatly increase |
|-------|----|-------------------|
| 17417 | 2 | Slightly increase |
| 19428 | 3 | Maintain |
| 3052 | 4 | Slightly decrease |
| 1449 | 5 | Greatly decrease |
| 207 | 8 | skipped |
| 0 | 9 | not asked |
| 0 | -1 | No Data |

State legislatures must make choices when making spending decisions on important state programs. Would you like your legislature to increase or decrease spending on the five areas below?

| 13764 | 1 | Greatly increase |
|-------|----|-------------------|
| 17798 | 2 | Slightly increase |
| 17793 | 3 | Maintain |
| 2451 | 4 | Slightly decrease |
| 921 | 5 | Greatly decrease |
| 172 | 8 | skipped |
| 0 | 9 | not asked |
| 0 | -1 | No Data |

$CC16_427_a$

The schools

Thinking now about your local community, how would you grade the following:

| 7241 | 1 | A - Excellent |
|-------|----|-----------------|
| 16651 | 2 | B Above Average |
| 20745 | 3 | C - Average |
| 5969 | 4 | D Below Average |
| 2185 | 5 | F Poor |
| 108 | 8 | skipped |
| 0 | 9 | not asked |
| 0 | -1 | No Data |

$CC16_427_b$

The police

Thinking now about your local community, how would you grade the following:

| 7772 | 1 | A - Excellent |
|-------|----|-----------------|
| 18170 | 2 | B Above Average |
| 21320 | 3 | C - Average |
| 3881 | 4 | D Below Average |
| 1627 | 5 | F Poor |
| 129 | 8 | skipped |
| 0 | 9 | not asked |
| 0 | -1 | No Data |
| | | |

Thinking now about your local community, how would you grade the following:

| 2451 | 1 | A - Excellent |
|-------|----|-----------------|
| 10461 | 2 | B Above Average |
| 23556 | 3 | C - Average |
| 12038 | 4 | D Below Average |
| 4268 | 5 | F Poor |
| 125 | 8 | skipped |
| 0 | 9 | not asked |
| 0 | -1 | No Data |

CC16_427_d

Zoning and development

Thinking now about your local community, how would you grade the following:

| 2246 | 1 | A - Excellent |
|-------|----|-----------------|
| 10045 | 2 | B Above Average |
| 28228 | 3 | C - Average |
| 8751 | 4 | D Below Average |
| 3423 | 5 | F Poor |
| 206 | 8 | skipped |
| 0 | 9 | not asked |
| 0 | -1 | No Data |

$CC16_427_e$

The Mayor or Town/City Manager

Thinking now about your local community, how would you grade the following:

| 4241 | 1 | A - Excellent |
|-------|----|-----------------|
| 11024 | 2 | B Above Average |
| 24447 | 3 | C - Average |
| 4831 | 4 | D Below Average |
| 3834 | 5 | F Poor |
| 4350 | 6 | Not applicable |
| 172 | 8 | skipped |
| 0 | 9 | not asked |
| 0 | -1 | No Data |

$CC16_427_f$

Thinking now about your local community, how would you grade the following:

| $2566 \\ 9701 \\ 26370$ | $\begin{array}{c} 1 \\ 2 \\ 3 \end{array}$ | A - Excellent B Above Average |
|-------------------------|--------------------------------------------|----------------------------------|
| 20370 | 3 | C - Average |
| 6465 | 4 | D Below Average |
| 3711 | 5 | F Poor |
| 3752 | 6 | Not applicable |
| 334 | 8 | skipped |
| 0 | 9 | not asked |
| | | |

0 -1 No Data

Vote Validation

Individual records were matched to the Catalist database of registered voters in the United States. Matching was performed in June, 2017. States have updated their vote history data by May of the year following the election year. It should be noted that a record may not be matched either because the individual is not registered to vote or because of incomplete or inaccurate information that prevented a match. Matches are made only with records for which there is a high level of confidence that the respondent is being assigned to the correct record. However, even by setting a high threshold of confidence, there will still be some false-positives which should be considered when using the validation records.

Among the CCES 2016 records that were matched to the voter files (i.e., were registered), approximately 80 percent were determined to have voted in the 2016 General Election and 47 percent were determined to have voted in the 2016 Primary Elections.

There are three possible ways to measure turnout in the 2016 CCES using the validation variables. Two use only the "E2016GVM" vote validation variable while the third uses this variable in conjunction with self-reported registration (votereg_post) and self-reported turnout (CC16_401).

- 1. Un-matched as non-voters. The first specification defines *voters* as respondents with a validated voting record no matter their mode of participation, and defines *non-voters* as both matched non-voters and non-matched respondents. This specification retains the integrity of the full CCES sample, no missing values are created. The justification for this approach is the fact that the most common reason that Catalist will not have a record for an individual is because that individual is not registered to vote. Indeed, rates of self-reported non-registration and non-voting are much higher among un-matched respondents than among those for whom there is a match.
- 2. Only matched non-voters as non-voters. The second specification defines *non-voters* as only matched non-voters. This specification reduces the CCES sample and results in validated turnout estimates that are larger than those in the first specification. However, this specification increases the level of certainty in the identification of non-voters in the CCES, because there could possibly be actual voters among non-matched respondents.
- 3. Matched non-voters and self-reported non-voters as non-voters. The third specification defines *non-voters* as (1) matched non-voters, (2) non-matched respondents who reported not being registered to vote in the "votereg_post" question, and (3) non-matched respondents who are self-reported non-voters in the "CC16_401" question. This definition excludes non-matched respondents who are self-reported voters (these individuals would be coded as missing). This definition assumes that self-reported non-voters are honest about their non-participation because there is no incentive to go against the democratic norm of participation.

| $CL_matched$ | Catalist - Panelist matched to voter file |
|------------------------------------|--------------------------------------------------|
| 43403 | Matched to Voter File |
| 21197 | Not Matched to Voter File |
| | |
| ${ m CL}_{-}{ m voterstatus}$ | Catalist - Voter Status |
| 38739 | Active |
| 1236 | Dropped |
| 496 | Inactive |
| 363 | Multiple Appearances |
| 2569 | Unregistered |
| _000 | e mogleter et |
| CL_state | Catalist - Voter file matched state |
| | Alphabetical list of states |
| ${ m CL}_{-}{ m partyaffiliation}$ | Catalist - Party affiliation |
| | |
| 8 | CST (Constitution Party) |
| 10592 | DEM (Democratic Party) DTS (Decline to State) |
| 774 88 | DTS (Decline to State) CPE (Creen Porty) |
| 428 | GRE (Green Party) IND (Independent) |
| 428 155 | LIB (Libertarian) |
| 3556 | NPA (No Party Affiliation) |
| 266 | OTH (Other) |
| 1 | REF (Reform Party) |
| 7555 | REP (Republican Party) |
| 19081 | UNK (Unknown/No Party Registration) |
| | |
| CL_E2016GVM | Catalist - 2016 General election voting method |
| 4547 | absentee |
| 5270 | early |
| 4356 | mail |
| 10870 | polling |
| 9086 | unknown |
| | |

| CL_E2016PVM | Catalist - 2016 Primary election voting method |
|-----------------------------|-------------------------------------------------------------|
| | |
| 1411 | absentee |
| 986 | earlyVote |
| 1397 | mail |
| 2490 | polling |
| 1056 | unknown |
| | |
| CL_E2016PPEP | Catalist - 2016 Presidential Primary election party |
| | |
| 6055 | DEM |
| 5310 | REP |
| | |
| CL_E2016PPVM | Catalist - 2016 Presidential Primary election voting method |
| | |
| 1722 | absentee |
| 2260 | earlyVote |
| 2115 | mail |
| 8437 | polling |
| 5513 | unknown |
| | |
| | |
| CI E901CDED | |
| CL_E2016PEP | Catalist - 2016 Primary election party |
| | |
| CL_E2016PEP 1037 1135 | Catalist - 2016 Primary election party DEM REP |

Part IV

Contextual Variables

Contextual variables consist of the names and parties of the candidates for U. S. House, U. S. Senate, and Governor. For all offices, Candidate 1 is the Democrat and Candidate 2 is the Republican, except when no Democrat is running. When no Democrat is running, the Republican is listed as Candidate 1. When only one candidate is running, Candidate 2 is listed as "NA".

| CurrentGovParty | | Current Governor Party |
|-------------------------|--------------|------------------------|
| | | |
| 192 | | |
| 24981 | Democratic | |
| 115 | Independent | |
| 39312 | Republican | |
| CurrentHouse- Gender | | Current House Gender |
| | | |
| | | |
| 448 | | |
| 12840 | \mathbf{F} | |
| 51312 | М | |
| | | |
| CurrentHousePa- | | Current House Party |
| rty | | Current nouse raity |
| | | |
| 448 | | |
| 27786 | Democratic | |
| 36366 | Republican | |
| 20200 | Republican | |

Pre-Election Survey Contextual Variables

| Cur- rentSen1Gender | | Current Senate 1 Gender |
|------------------------|-------------------------|--------------------------------|
| 192 | | |
| 15799 | F | |
| 48609 | М | |
| CurrentSen1Party | | Current Senate 1 Party |
| | | |
| 192 | | |
| 41190 | Democratic | |
| 1083 | Democratic-Farmer-Labor | |
| 22135 | Republican | |
| Cur- | | |
| rentSen2Gender | | Current Senate 2 Gender |
| | | |
| 192 | | |
| $152 \\ 15057$ | \mathbf{F} | |
| 49351 | M | |
| | | |
| CurrentSen2Party | | Current Senate 2 Party |
| | | |
| 192 | | |
| 26069 | Democratic | |
| 1083 | Democratic-Farmer-Labor | |
| 461 | Independent | |
| 36795 | Republican | |
| Gov- | | |
| Gov- Cand1Incumbent | | Governor Candidate 1 Incumbent |
| | | |
| 61943 | 0 | |
| 2657 | 1 | |
| 2001 | 1 | |

| 55372 9228 | Democratic | |
|-------------------------|--------------------------------------------|--------------------------------------------------------|
| GovCand2Party | | Governor Candidate 2 Party |
| 55372 9228 | Republican | |
| GovCand3Party | | Governor Candidate 3 Party |
| 61864 1022 1714 | Independent Party of Oregon Libertarian | |
| House- | | |
| | | House Candidate 1 Incumbent |
| Cand1Incumbent | | House Candidate 1 Incumbent |
| | 0 1 | House Candidate 1 Incumbent |
| Cand1Incumbent 39796 | | House Candidate 1 Incumbent House Candidate 1 Party |

| House- Cand2Incumbent | | House Candidate 2 Incumbent |
|--------------------------|--------------------|-------------------------------|
| | | |
| 32768 | 0 | |
| 31832 | 1 | |
| HouseCand2Party | | House Candidate 2 Party |
| | | |
| 2147 | | |
| 315 | Conservative Party | |
| 1007 | Democratic | |
| 484 | Independent | |
| 809 | Libertarian | |
| 132 | Liberty Union | |
| 59706 | Republican | |
| HouseCand3Party | | House Candidate 3 Party |
| | | |
| 62566 | | |
| 109 | Conservative Party | |
| 500 | Democratic | |
| 991 | Green | |
| 342 | Libertarian | |
| 92 | Republican | |
| Sen- | | Consta Condidata 1 Inana 1. (|
| Cand1Incumbent | | Senate Candidate 1 Incumbent |
| | 0 | |
| 55728 | 0 | |
| 8872 | 1 | |
| SenCand1Party | | Senate Candidate 1 Party |
| | | |
| 17032 | | |
| 47568 | Democratic | |

| Sen- Cand2Incumbent | | Senate Candidate 2 Incumbent |
|------------------------|--------------|------------------------------|
| | | |
| 35906 | 0 | |
| 28694 | 1 | |
| | | |
| SenCand2Party | | Senate Candidate 2 Party |
| | | |
| 17032 | | |
| 6021 | Democratic | |
| 41547 | Republican | |
| | | |
| SenCand3Party | | Senate Candidate 3 Party |
| | | |
| 60928 | | |
| 326 | Constitution | |
| 689 | Democratic | |
| | | |

2657 Libertarian

| CurrentGov- Party_post | | Current Governor Party - post |
|---------------------------|-------------------------|--------------------------------|
| | | |
| 11855 | _ | |
| 20484 | Democratic | |
| 96 20165 | Independent | |
| 32165 CurrentHouse- | Republican | |
| Gender_post | | Current House Gender - post |
| | | |
| | | |
| 12052 | | |
| 10226 | F | |
| 42322 | М | |
| | | |
| CurrentHousePa- | | Current House Party - post |
| rty_post | | |
| | | |
| 12052 | | |
| 22044 | Democratic | |
| 30504 | Republican | |
| a | | |
| Cur- | | Current Senate 1 Gender - post |
| rentSen1Gender_post | | |
| | | |
| 11855 | | |
| 13063 | F | |
| 39682 | М | |
| 2 | | |
| Cur- | | Current Senate 1 Party - post |
| $rentSen1Party_post$ | | |
| | | |
| 11855 | | |
| 33818 | Democratic | |
| 937 | Democratic-Farmer-Labor | |
| 17990 | Republican | |

Post-Election Survey Contextual Variables

| $Cur-\\rentSen2Gender_post$ | Current Senate 2 Gender - post |
|------------------------------|---------------------------------------|
| 11855 | |
| 11855 12205 | F |
| 40540 | M |
| 01001 | 1/1 |
| Cur- | Current Senate 2 Party - post |
| rentSen2Party_post | Current Senate 2 1 arty - post |
| | |
| 11855 | |
| 21265 | Democratic |
| 937 | Democratic-Farmer-Labor |
| 414 | Independent |
| 30129 | Republican |
| | |
| Gov- | Covernor Condidate 1 Incumbent post |
| $Cand1Incumbent_post$ | Governor Candidate 1 Incumbent - post |
| | |
| 11701 | |
| 50646 | 0 |
| 2253 | 1 |
| | |
| Gov- | Covernor Condidate 1 Porty post |
| $Cand1Party_post$ | Governor Candidate 1 Party - post |
| | |
| 56872 | |
| 7728 | Democratic |
| 1120 | Democratic |
| Gov- | |
| $Cand2Incumbent_post$ | Governor Candidate 2 Incumbent - post |
| | |
| 11701 | |
| 11701 | 0 |
| 50833 2066 | 0 |
| 2000 | 1 |

| Gov- Cand2Party_post | | Governor Candidate 2 Party - post |
|--------------------------------------------|---------------------|------------------------------------|
| 56872 7728 | Republican | |
| House- Cand1Incumbent_post | | House Candidate 1 Incumbent - post |
| 11701 | | |
| $11701 \\ 33184$ | 0 | |
| 19715 | 1 | |
| 10110 | 1 | |
| House- | | House Candidate 1 Party - post |
| $Cand1Party_post$ | | House Candidate 1 Party - post |
| 10101 | | |
| 13121 | Dama anatia | |
| $\begin{array}{c} 49925 \\ 74 \end{array}$ | Democratic Green | |
| 117 | Independent | |
| 1209 | Libertarian | |
| 154 | Republican | |
| House- | | |
| $Cand 2 Incumbent_post$ | | House Candidate 2 Incumbent - post |
| | | |
| 11701 | | |
| 26241 | 0 | |
| 26658 | 1 | |

| House- Cand2Party_post | | House Candidate 2 Party - post |
|---------------------------|--------------------|-------------------------------------|
| | | |
| 13382 | | |
| 214 | Conservative Party | |
| 749 | Democratic | |
| 382 | Independent | |
| 650 | Libertarian | |
| 118 | Liberty Union | |
| 49105 | Republican | |
| House- | | |
| Cand3Party_post | | House Candidate 3 Party - post |
| | | |
| 62998 | | |
| 69 | Conservative Party | |
| 396 | Democratic | |
| 390 770 | Green | |
| 296 | Libertarian | |
| 230 | Republican | |
| 11 | nepublican | |
| Sen- | | |
| $Cand1Incumbent_post$ | | Senate Candidate 1 Incumbent - post |
| | | |
| 11701 | | |
| 45689 | 0 | |
| 7210 | 1 | |
| C | | |
| Sen- | | Senate Candidate 1 Party - post |
| $Cand1Party_post$ | | · · |
| 25 210 | | |
| 25610 | | |

38990 Democratic

| Sen- Cand2Incumbent_post | | Senate Candidate 2 Incumbent - post |
|-----------------------------|--------------|-------------------------------------|
| | | |
| 11701 | | |
| 29255 | 0 | |
| 23644 | 1 | |
| Sen- | | |
| ${\rm Cand2Party_post}$ | | Senate Candidate 2 Party - post |
| | | |
| 25610 | | |
| 4821 | Democratic | |
| 34169 | Republican | |
| Sen- | | |
| $Cand3Party_post$ | | Senate Candidate 3 Party - post |
| | | |
| 61600 | | |
| 281 | Constitution | |
| 544 | Democratic | |
| 2175 | Libertarian | |

Senate

| Table 4: | U.S. | Senate, | $115 \mathrm{th}$ | Congress |
|----------|------|---------|-------------------|----------|
|----------|------|---------|-------------------|----------|

| State | Ν | CurrentSen1 | CurrentSen2 |
|-------------|-------|-----------------------------|------------------------|
| Alabama | 792 | Richard Shelby (R) | Jeff Sessions(R) |
| Alaska | 115 | Lisa Murkowski(R) | Dan Sullivan(R) |
| Arizona | 1,507 | John $McCain(R)$ | Jeff Flake(R) |
| Arkansas | 538 | John Boozman (\mathbf{R}) | Tom $Cotton(R)$ |
| California | 6,021 | Dianne Feinstein(D) | Barbara Boxer(D) |
| Colorado | 1,022 | Michael Bennet(D) | Cory Gardner(R) |
| Connecticut | 732 | Richard Blumenthal(D) | Chris $Murphy(D)$ |
| Delaware | 267 | Tom Carper(D) | Chris $Coons(D)$ |
| | | | Continued on next page |

| State | N | 4 – continued from prev. CurrentSen1 | CurrentSen2 |
|----------------|-----------|-----------------------------------------|-------------------------------|
| Florida | 4,988 | Bill Nelson(D) | Marco Rubio(R) |
| Georgia | 2,062 | Johnny Isakson(R) | David Perdue(R) |
| Hawaii | 200 | Brian $Schatz(D)$ | Mazie Hirono(D) |
| Idaho | 326 | Mike Crapo(R) | Jim Risch(R) |
| Illinois | 2,634 | Dick $Durbin(D)$ | Mark $Kirk(R)$ |
| Indiana | 1,397 | Dan Coats(R) | Joe Donnelly(D) |
| Iowa | 688 | Chuck Grassley(R) | Joni $Ernst(\mathbf{R})$ |
| Kansas | 541 | Pat Roberts(R) | Jerry Moran(R) |
| Kentucky | 933 | Mitch McConnell(R) | Rand Paul(R) |
| Louisiana | 689 | David Vitter(R) | Bill Cassidy(R) |
| Maine | 329 | Susan Collins (\mathbf{R}) | Angus King(D) |
| Maryland | 1,200 | Barbara Mikulski(D) | Ben Cardin(D) |
| Massachusetts | 1,442 | Elizabeth Warren(D) | Ed Markey (D) |
| Michigan | $2,\!110$ | Debbie Stabenow(D) | Gary $Peters(D)$ |
| Minnesota | 1,083 | Amy Klobuchar(D) | Al $Franken(D)$ |
| Mississippi | 409 | Thad Cochran(R) | Roger Wicker(\mathbf{R}) |
| Missouri | 1,309 | Claire McCaskill(D) | Roy Blunt(R) |
| Montana | 191 | Jon Tester(D) | Steve Daines(R) |
| Nebraska | 370 | Deb Fischer(R) | Ben $Sasse(R)$ |
| Nevada | 695 | Harry Reid(D) | Dean Heller(R) |
| New Hampshire | 376 | Jeanne Shaheen(D) | Kelly Ayotte(R) |
| New Jersey | 1,831 | Bob Menendez(D) | Cory Booker(D) |
| New Mexico | 383 | Tom Udall(D) | Martin Heinrich(D) |
| New York | 4,320 | Chuck Schumer(D) | Kirsten Gillibrand(D) |
| North Carolina | 2,004 | Richard Burr(R) | Thom Tillis(R) |
| North Dakota | 126 | John Hoeven(R) | Heidi Heitkamp (D) |
| Ohio | $2,\!698$ | Sherrod Brown(D) | Rob Portman (R) |
| Oklahoma | 624 | Jim Inhofe(R) | James Lankford(R) |
| Oregon | 1,022 | Ron Wyden(D) | Jeff Merkley(D) |
| Pennsylvania | $3,\!524$ | Bob Casey Jr.(D) | Pat Toomey(R) |
| Rhode Island | 212 | Jack $\operatorname{Reed}(D)$ | Sheldon Whitehouse(D |
| South Carolina | 857 | Lindsey Graham(R) | Tim $Scott(R)$ |
| South Dakota | 167 | John Thune(R) | Mike Rounds(R) |
| Tennessee | 1,215 | Lamar Alexander(R) | Bob Corker(R) |
| Texas | 4,462 | John Cornyn(R) | Ted Cruz(R) |
| Utah | 531 | Orrin Hatch(R) | Mike $\text{Lee}(\mathbf{R})$ |
| Vermont | 132 | Patrick Leahy(D) | Bernie Sanders(D) |
| Virginia | 2,008 | Mark Warner(D) | Tim Kaine(D) |
| Washington | 1,444 | Patty Murray(D) | Maria Cantwell(D) |
| West Virginia | 429 | Joe Manchin(D) | Shelley Moore Capito(I |
| Wisconsin | $1,\!354$ | Ron Johnson(\mathbf{R}) | Tammy Baldwin(D) |
| Wyoming | 99 | Mike Enzi(R) | John Barrasso(R) |

Table 4 – continued from previous page

Table 5: United States Senate, 116th Congress

| State | Ν | Incumbent | SenCand1 - Name, Party, a | nd Vote | SenCand2 - Name, Party, | and Vote | SenCand3 - Name, Part | y, and Vote |
|----------------------|-------|---------------------------------------------------------------------------------------|---------------------------|---------|--------------------------|----------|-----------------------|-------------|
| Alabama | 792 | Richard C. Shelby(R) | Ron Crumpton(D) | 35.8 | Richard C. Shelby(R) | 64.2 | (-) | |
| Alaska | 115 | Lisa Murkowski(R) | Ray Metcalfe(D) | 11.6 | Lisa Murkowski(R) | 44.4 | Joe Miller(L) | 29.2 |
| Arizona | 1,507 | John McCain(R) | Ann Kirkpatrick(D) | 41.1 | John McCain(R) | 53.4 | (-) | |
| Arkansas | 538 | John Boozman(R) | Conner Eldridge(D) | 36.2 | John Boozman(R) | 59.8 | Frank Gilbert(L) | 4 |
| California | 6,021 | open | Kamala D. Harris(D) | 62.4 | Loretta L. Sanchez(D) | 37.6 | (-) | |
| Colorado | 1,022 | Michael Bennet(D) | Michael Bennet(D) | 49.1 | Darryl Glenn(R) | 45.4 | (-) | |
| Connecticut | 732 | Richard Blumenthal(D) | Richard Blumenthal(D) | 62.9 | Dan Carter(R) | 34.9 | (-) | |
| Delaware | 267 | | (-) | | (-) | | (-) | |
| District of Columbia | 192 | | (-) | | (-) | | (-) | |
| Florida | 4,988 | Marco Rubio(R) | Patrick E. $Murphy(D)$ | 44.3 | Marco Rubio(R) | 52 | (-) | |
| Georgia | 2,062 | Johnny Isakson(R) | Jim Barksdale(D) | 40.8 | Johnny Isakson(R) | 55 | (-) | |
| Hawaii | 200 | Brian $Schatz(D)$ | Brian Schatz(D) | 73.6 | John Carroll(R) | 22.2 | (-) | |
| Idaho | 326 | Mike Crapo(R) | Jerry Sturgill(D) | 27.8 | Mike Crapo(R) | 66.1 | Ray J. Writz(C) | 6.1 |
| Illinois | 2,634 | Mark Steven Kirk(R) | Tammy Duckworth(D) | 54.4 | Mark Steven Kirk(R) | 40.2 | (-) | |
| Indiana | 1,397 | Todd Young(R) | Evan Bayh(D) | 42.4 | Todd Young(R) | 52.1 | (-) | |
| Iowa | 688 | Charles E. $Grassley(R)$ | Patty Judge(D) | 35.7 | Charles E. $Grassley(R)$ | 60.2 | (-) | |
| Kansas | 541 | Jerry Moran(R) | Patrick Wiesner(D) | 32.1 | Jerry Moran(R) | 62.4 | (-) | |
| Kentucky | 933 | Rand Paul(R) | Jim Gray(D) | 42.7 | Rand Paul(R) | 57.3 | (-) | |
| Louisiana | 689 | John Neely Kennedy(R) | Caroline Fayard(D) | 12.5 | John Fleming(R) | 4.7 | Foster Campbell(D) | 17.5 |
| Maine | 329 | | (-) | | (-) | | (-) | |
| Maryland | 1,200 | Chris Van Hollen(D) | Chris Van Hollen(D) | 60.4 | Kathy Szeliga(R) | 36.4 | (-) | |
| Massachusetts | 1,442 | | (-) | | (-) | | (-) | |
| Michigan | 2,110 | | (-) | | (-) | | (-) | |
| Minnesota | 1,083 | | (-) | | (-) | | (-) | |
| Mississippi | 409 | | (-) | | (-) | | (-) | |
| Missouri | 1,309 | Roy $Blunt(R)$ | Jason Kander(D) | 46.2 | Roy Blunt(R) | 49.4 | (-) | |
| Montana | 191 | | (-) | | (-) | | (-) | |
| Nebraska | 370 | | (-) | | (-) | | (-) | |
| Nevada | 695 | Catherine Cortez Masto(D) | Catherine Cortez Masto(D) | 47.1 | Joe Heck(R) | 44.7 | (-) | |
| New Hampshire | 376 | Maggie Hassan(D) | Maggie Hassan(D) | 48 | Kelly Ayotte(R) | 47.9 | (-) | |
| New Jersey | 1,831 | | (-) | | (-) | | (-) | |
| New Mexico | 383 | | (-) | | (-) | | (-) | |
| New York | 4,320 | Charles E. Schumer(D) | Charles E. Schumer(D) | 70.4 | Wendy Long(R) | 27.4 | (-) | |
| North Carolina | 2,004 | Richard Burr(R) | Deborah K. Ross(D) | 45.3 | Richard Burr(R) | 51.1 | Sean Haugh(L) | 3.6 |
| North Dakota | 126 | John Hoeven(R) | Eliot $Glassheim(D)$ | 17 | John Hoeven(R) | 78.6 | (-) | |
| Ohio | 2,698 | Rob Portman(R) | Ted Strickland(D) | 36.9 | Rob Portman(R) | 58.3 | (-) | |
| Oklahoma | 624 | James Lankford(R) | Mike Workman(D) | 24.6 | James Lankford(R) | 67.7 | (-) | |
| Oregon | 1,022 | Ron Wyden(D) | Ron Wyden(D) | 56.7 | Mark Callahan(R) | 33.6 | (-) | |
| Pennsylvania | 3,524 | Pat Toomey(R) | Katie McGinty(D) | 47.2 | Pat Toomey(R) | 48.9 | (-) | |
| Rhode Island | 212 | | (-) | ~ - | (-) | | (-) | |
| South Carolina | 857 | Tim Scott(R) | Thomas Dixon(D) | 37 | Tim Scott(R) | 60.5 | (-) | |
| South Dakota | 167 | John R. Thune(R) | Jay Williams(D) | 28.2 | John R. Thune(R) | 71.8 | (-) | |
| Tennessee | 1,215 | | (-) | | (-) | | (-) | |
| Texas | 4,462 | | (-) | a= / | (-) | | (-) | |
| Utah | 531 | Mike Lee(R) | Misty K. Snow(D) | 27.4 | Mike Lee(R) | 68 | (-) | |
| Vermont | 132 | Patrick Leahy(D) | Patrick Leahy(D) | 61.3 | Scott Milne(R) | 33 | (-) | |
| Virginia | 2,008 | | (-) D ((-) | F0 - | (-) | 10.0 | (-) | |
| Washington | 1,444 | Patty Murray(D) | Patty Murray(D) | 59.1 | Chris Vance(R) | 40.9 | (-) | |
| West Virginia | 429 | $\mathbf{D}_{\mathbf{r}} = \mathbf{L} \mathbf{L} \cdot \mathbf{r} \cdot (\mathbf{D})$ | (-) | 10.0 | (-) D III (D) | 50.0 | (-) | |
| Wisconsin | 1,354 | Ron Johnson(R) | Russ Feingold(D) | 46.8 | Ron Johnson(R) | 50.2 | (-) | |
| Wyoming | 99 | | (-) | | (-) | | (-) | |

Governors

| State | Ν | CurrentGovName | CurrentGovParty |
|----------------|-----------|-------------------|-----------------------|
| Alabama | 792 | Robert J. Bentley | Republican |
| Alaska | 115 | Bill Walker | Independent |
| Arizona | 1,507 | Doug Ducey | Republican |
| Arkansas | 538 | Asa Hutchinson | Republican |
| California | 6,021 | Jerry Brown | Democratic |
| Colorado | 1,022 | John Hickenlooper | Democratic |
| Connecticut | 732 | Dannel Malloy | Democratic |
| Delaware | 267 | Jack Markell | Democratic |
| Florida | 4,988 | Rick Scott | Republican |
| Georgia | 2,062 | Nathan Deal | Republican |
| Hawaii | 200 | David Ige | Democratic |
| Idaho | 326 | Butch Otter | Republican |
| Illinois | $2,\!634$ | Bruce Rauner | Republican |
| Indiana | 1,397 | Mike Pence | Republican |
| Iowa | 688 | Terry Branstad | Republican |
| Kansas | 541 | Sam Brownback | Republican |
| Kentucky | 933 | Matt Bevin | Republican |
| Louisiana | 689 | John Edwards | Democratic |
| Maine | 329 | Paul LePage | Republican |
| Maryland | 1,200 | Larry Hogan | Republican |
| Massachusetts | 1,442 | Charlie Baker | Republican |
| Michigan | 2,110 | Rick Snyder | Republican |
| Minnesota | 1,083 | Mark Dayton | Democratic |
| Mississippi | 409 | Phil Bryant | Republican |
| Missouri | 1,309 | Jay Nixon | Democratic |
| Montana | 191 | Steve Bullock | Democratic |
| Nebraska | 370 | Pete Ricketts | Republican |
| Nevada | 695 | Brian Sandoval | Republican |
| New Hampshire | 376 | Maggie Hassan | Democratic |
| New Jersey | 1,831 | Chris Christie | Republican |
| New Mexico | 383 | Susana Martinez | Republican |
| New York | 4,320 | Andrew Cuomo | Democratic |
| North Carolina | 2,004 | Pat McCrory | Republican |
| North Dakota | 126 | Jack Dalrymple | Republican |
| Ohio | $2,\!698$ | John Kasich | Republican |
| Oklahoma | 624 | Mary Fallin | Republican |
| Oregon | 1,022 | Kate Brown | Democratic |
| Pennsylvania | $3,\!524$ | Tom Wolf | Democratic |
| Rhode Island | 212 | Gina Raimondo | Democratic |
| | | | Continued on next pag |

 Table 6: State Governors, Pre-Election

| State N | | CurrentGovName | CurrentGovParty | |
|----------------|-----------|------------------|-----------------|--|
| South Carolina | 857 | Nikki Haley | Republican | |
| South Dakota | 167 | Dennis Daugaard | Republican | |
| Tennessee | 1,215 | Bill Haslam | Republican | |
| Texas | 4,462 | Greg Abbott | Republican | |
| Utah | 531 | Gary Herbert | Republican | |
| Vermont | 132 | Peter Shumlin | Democratic | |
| Virginia | 2,008 | Terry McAuliffe | Democratic | |
| Washington | $1,\!444$ | Jay Inslee | Democratic | |
| West Virginia | 429 | Earl Ray Tomblin | Democratic | |
| Wisconsin | $1,\!354$ | Scott Walker | Republican | |
| Wyoming | 99 | Matt Mead | Republican | |

Table 6 – continued from previous page

| State | \mathbf{N} | Incumbent | GovCand1 - Name, Party, a | and Vote | GovCand2 - Name, Part | y, and Vote | GovCand3 - Name, Par | rty, and Vote |
|----------------|--------------|--------------------|---------------------------|----------|-----------------------|-------------|----------------------------|----------------|
| Alabama | 792 | 0 | (-) | | (-) | | (-) | |
| Alaska | 115 | 0 | (-) | | (-) | | (-) | |
| Arizona | 1,507 | 0 | (-) | | (-) | | (-) | |
| Arkansas | 538 | 0 | (-) | | (-) | | (-) | |
| California | 6,021 | 0 | (-) | | (-) | | (-) | |
| Colorado | 1,022 | 0 | (-) | | (-) | | (-) | |
| Connecticut | 732 | 0 | (-) | | (-) | | (-) | |
| Delaware | 267 | open | John C. Carney Jr.(D) | 58.3 | Colin Bonini(R) | 39.2 | (-) | |
| Florida | 4,988 | 0 | (-) | | (-) | | (-) | |
| Georgia | 2,062 | 0 | (-) | | (-) | | (-) | |
| Hawaii | 200 | 0 | (-) | | (-) | | (-) | |
| Idaho | 326 | 0 | (-) | | (-) | | (-) | |
| Illinois | 2,634 | Ő | (-) | | (-) | | (-) | |
| Indiana | 1,397 | open | John R. $Gregg(D)$ | 45.4 | Eric Holcomb(R) | 51.4 | Rex Bell(L) | 3.2 |
| Iowa | 688 | 0 | (-) | 40.4 | (-) | 01.4 | (-) | 0.2 |
| Kansas | 541 | 0 | (-) | | (-) | | (-) | |
| Kentucky | 933 | 0 | (-) | | (-) | | (-) | |
| Louisiana | 933 689 | 0 | (-) | | (-) | | (-) | |
| Maine | 329 | 0 | (-) | | (-) | | (-) | |
| | | - | (-) | | (-) | | (-) | |
| Maryland | 1,200 | 0 | (-) | | (-) | | (-) | |
| Massachusetts | 1,442 | 0 | (-) | | (-) | | (-) | |
| Michigan | 2,110 | 0 | (-) | | (-) | | (-) | |
| Minnesota | 1,083 | 0 | (-) | | (-) | | (-) | |
| Mississippi | 409 | 0 | (-) | | (-) | | (-) | |
| Missouri | 1,309 | open | Chris Koster(D) | 45.4 | Eric Greitens(R) | 51.3 | (-) | |
| Montana | 191 | Steve Bullock(D) | Steve Bullock(D) | 50.2 | Greg Gianforte(R) | 46.4 | Ted Dunlap(L) | 3.4 |
| Nebraska | 370 | 0 | (-) | | (-) | | (-) | |
| Nevada | 695 | 0 | (-) | | (-) | | (-) | |
| New Hampshire | 376 | open | Colin Van Ostern(D) | 46.7 | Chris Sununu(R) | 49 | (-) | |
| New Jersey | 1,831 | 0 | (-) | | (-) | | (-) | |
| New Mexico | 383 | 0 | (-) | | (-) | | (-) | |
| New York | 4,320 | 0 | (-) | | (-) | | (-) | |
| North Carolina | 2,004 | Pat McCrory(R) | Roy $Cooper(D)$ | 49 | Pat McCrory(R) | 48.9 | (-) | |
| North Dakota | 126 | 0 | Marvin E. $Nelson(D)$ | 19.4 | Doug Burgum(R) | 76.7 | Marty $Riske(L)$ | 3.9 |
| Ohio | $2,\!698$ | 0 | (-) | | (-) | | (-) | |
| Oklahoma | 624 | 0 | (-) | | (-) | | (-) | |
| Oregon | 1,022 | Kate Brown(D) | Kate Brown(D) | 50.5 | Bud Pierce(R) | 43.8 | Cliff Thomason($I_{-}O$) | 2.4 |
| Pennsylvania | 3,524 | 0 | (-) | | (-) | | (-) | |
| Rhode Island | 212 | 0 | (-) | | (-) | | (-) | |
| South Carolina | 857 | 0 | (-) | | (-) | | (-) | |
| South Dakota | 167 | 0 | (-) | | (-) | | (-) | |
| Tennessee | 1,215 | 0 | (-) | | (-) | | (-) | |
| Texas | 4,462 | 0 | (-) | | (-) | | (-) | |
| Utah | 531 | Gary R. Herbert(R) | Mike Weinholtz(D) | 28.9 | Gary R. Herbert(R) | 66.6 | (-) | |
| Vermont | 132 | open | Sue Minter(D) | 44.2 | Phil Scott(R) | 52.9 | (-) | |
| | | | | | | 02.0 | | d on next page |

Table 7: Governors, Post-Election

| State | Ν | Incumbent | GovCand1 - Name, H | Party, and Vote | GovCand2 - Name, F | Party, and Vote | GovCand2 | - Name, Party, and Vote |
|---------------|-------|---------------|--------------------|-----------------|--------------------|-----------------|----------|-------------------------|
| Virginia | 2,008 | 0 | (-) | | (-) | | (-) | |
| Washington | 1,444 | Jay Inslee(D) | Jay Inslee (D) | 54.5 | Bill $Bryant(R)$ | 45.5 | (-) | |
| West Virginia | 429 | open | Jim Justice(D) | 49.1 | Bill $Cole(R)$ | 42.3 | (-) | |
| Wisconsin | 1,354 | 0 | (-) | | (-) | | (-) | |
| Wyoming | 99 | 0 | (-) | | (-) | | (-) | |

Table 7 – continued from previous page

House

| State | District | \mathbf{N} | Member | Party |
|------------|----------|--------------|------------------|------------|
| Alabama | 1 | 105 | Bradley Byrne | Republicar |
| Alabama | 2 | 125 | Martha Roby | Republicar |
| Alabama | 3 | 107 | Mike Rogers | Republicar |
| Alabama | 4 | 94 | Robert Aderholt | Republicar |
| Alabama | 5 | 123 | Mo Brooks | Republicar |
| Alabama | 6 | 104 | Gary Palmer | Republican |
| Alabama | 7 | 134 | Terri Sewell | Democrati |
| Alaska | 1 | 115 | Don Young | Republica |
| Arizona | 1 | 111 | Ann Kirkpatrick | Democrati |
| Arizona | 2 | 208 | Martha McSally | Republicar |
| Arizona | 3 | 136 | Raul Grijalva | Democrati |
| Arizona | 4 | 187 | Paul Gosar | Republicar |
| Arizona | 5 | 143 | Matt Salmon | Republicar |
| Arizona | 6 | 198 | David Schweikert | Republicar |
| Arizona | 7 | 131 | Ruben Gallego | Democrati |
| Arizona | 8 | 194 | Trent Franks | Republican |
| Arizona | 9 | 199 | Kyrsten Sinema | Democrati |
| Arkansas | 1 | 129 | Rick Crawford | Republica |
| Arkansas | 2 | 139 | French Hill | Republicar |
| Arkansas | 3 | 144 | Steve Womack | Republicar |
| Arkansas | 4 | 126 | Bruce Westerman | Republica |
| California | 1 | 118 | Doug LaMalfa | Republica |
| California | 2 | 100 | Jared Huffman | Democrati |
| California | 3 | 126 | John Garamendi | Democrati |
| California | 4 | 120 | Tom McClintock | Republican |
| California | 5 | 124 | Mike Thompson | Democrati |
| California | 6 | 135 | Doris Matsui | Democrati |
| California | 7 | 144 | Ami Bera | Democrati |
| California | 8 | 135 | Paul Cook | Republica |
| California | 9 | 93 | Jerry McNerney | Democrati |
| California | 10 | 102 | Jeff Denham | Republica |
| California | 11 | 131 | Mark DeSaulnier | Democrati |
| California | 12 | 163 | Nancy Pelosi | Democrati |
| California | 13 | 108 | Barbara Lee | Democrati |
| California | 14 | 168 | Jackie Speier | Democrati |
| California | 15 | 118 | Eric Swalwell | Democrati |
| California | 16 | 86 | Jim Costa | Democrati |
| California | 17 | 133 | Mike Honda | Democrati |
| · · · | 18 | 115 | Anna Eshoo | Democrati |

Table 8: U.S. House of Representatives, 115th Congress

| | | c | • | |
|-----------|-----------|------|----------|------|
| Table 8 – | continued | trom | previous | nage |
| Table 0 | commutu | monn | previous | pase |

| California19130Zoe LofgrenDemocraticCalifornia2075Sam FarDemocraticCalifornia2165David ValadaoRepublicanCalifornia2277Devin NunesRepublicanCalifornia23121Kevin McCarthyRepublicanCalifornia24117Lois CappsDemocraticCalifornia25125Steve KnightRepublicanCalifornia2688Julia BrownleyDemocraticCalifornia28144Adam SchiffDemocraticCalifornia2971Tony CardenasDemocraticCalifornia30132Brad ShermanDemocraticCalifornia31104Pete AguilarDemocraticCalifornia3296Grace NapolitanoDemocraticCalifornia33166Ted LieuDemocraticCalifornia34129Xavier BecerraDemocraticCalifornia3589Norma TorresDemocraticCalifornia36129Raul RuizDemocraticCalifornia38101Linda SanchezDemocraticCalifornia39104Ed RoyceRepublicanCalifornia41101Mark TakanoDemocraticCalifornia42111Ken CalvertRepublicanCalifornia43128Maxine WatersDemocraticCalifornia43128M | State | District | N | Member | Party |
|---------------------------------------------------------------------------------------------------------------------------------------------------------------------------------------------------------------------------------------------------------------------------------------------------------------------------------------------------------------------------------------------------------------------------------------------------------------------------------------------------------------------------------------------------------------------------------------------------------------------------------------------------------------------------------------------------------------------------------------------------------------------------------------------------------------------------------------------------------------------------------------------------------------------------------------------------------------|------------|----------|-----|---------------------------------------|----------------|
| California2075Sam FarDemocraticCalifornia2165David ValadaoRepublicanCalifornia2277Devin NunesRepublicanCalifornia23121Kevin McCarthyRepublicanCalifornia24117Lois CappsDemocraticCalifornia25125Steve KnightRepublicanCalifornia2688Julia BrownleyDemocraticCalifornia27129Judy ChuDemocraticCalifornia28144Adam SchiffDemocraticCalifornia2971Tony CardenasDemocraticCalifornia30132Brad ShermanDemocraticCalifornia31104Pete AguilarDemocraticCalifornia33166Ted LicuDemocraticCalifornia33166Ted LicuDemocraticCalifornia36129Raul RuizDemocraticCalifornia37137Karen BassDemocraticCalifornia38101Linda SanchezDemocraticCalifornia38104Ed RoyceRepublicanCalifornia41101Mark TakanoDemocraticCalifornia42111Ken CalvertRepublicanCalifornia43128Maxine WatersDemocraticCalifornia4475Janice HahnDemocraticCalifornia45122Mimi Waters | | | | | * |
| California2165David ValadaoRepublicanCalifornia2277Devin NunesRepublicanCalifornia23121Kevin McCarthyRepublicanCalifornia24117Lois CappsDemocraticCalifornia25125Steve KnightRepublicanCalifornia2688Julia BrownleyDemocraticCalifornia27129Judy ChuDemocraticCalifornia28144Adam SchiffDemocraticCalifornia2971Tony CardenasDemocraticCalifornia30132Brad ShermanDemocraticCalifornia31104Pete AguilarDemocraticCalifornia3296Grace NapolitanoDemocraticCalifornia33166Ted LieuDemocraticCalifornia3589Norma TorresDemocraticCalifornia36129Raul RuizDemocraticCalifornia38101Linda SanchezDemocraticCalifornia39104Ed RoyceRepublicanCalifornia41101Mark TakanoDemocraticCalifornia43128Maxine WatersDemocraticCalifornia41101Mark TakanoDemocraticCalifornia41101Mark TakanoDemocraticCalifornia43128Maxine WatersDemocraticCalifornia45122M | | | | 0 | |
| California2277Devin NunesRepublicanCalifornia23121Kevin McCarthyRepublicanCalifornia24117Lois CappsDemocraticCalifornia25125Steve KnightRepublicanCalifornia2688Julia BrownleyDemocraticCalifornia27129Judy ChuDemocraticCalifornia28144Adam SchiffDemocraticCalifornia2971Tony CardenasDemocraticCalifornia30132Brad ShermanDemocraticCalifornia31104Pete AguilarDemocraticCalifornia3296Grace NapolitanoDemocraticCalifornia33166Ted LieuDemocraticCalifornia34129Kavier BecerraDemocraticCalifornia36129Raul RuizDemocraticCalifornia37137Karen BassDemocraticCalifornia39104Ed RoyceRepublicanCalifornia4076Lucille Roybal-AllardDemocraticCalifornia41101Mark TakanoDemocraticCalifornia43128Maxine WatersDemocraticCalifornia43128Maxine WatersDemocraticCalifornia41101Mark TakanoDemocraticCalifornia43128Maxine WatersDemocraticCalifornia45122 | | | | | |
| California23121Kevin McCarthyRepublicanCalifornia24117Lois CappsDemocraticCalifornia25125Steve KnightRepublicanCalifornia2688Julia BrownleyDemocraticCalifornia27129Judy ChuDemocraticCalifornia28144Adam SchiffDemocraticCalifornia2971Tony CardenasDemocraticCalifornia30132Brad ShermanDemocraticCalifornia31104Pete AguilarDemocraticCalifornia3296Grace NapolitanoDemocraticCalifornia33166Ted LieuDemocraticCalifornia34129Navier BecerraDemocraticCalifornia36129Raul RuizDemocraticCalifornia36129Raul RuizDemocraticCalifornia37137Karen BassDemocraticCalifornia39104Ed RoyceRepublicanCalifornia4076Luille Roybal-AllardDemocraticCalifornia41101Mark TakanoDemocraticCalifornia42111Ken CalvertRepublicanCalifornia43128Maxine WatersDemocraticCalifornia41101Mark TakanoDemocraticCalifornia43128Maxine WatersDemocraticCalifornia4475 <td></td> <td>22</td> <td></td> <td></td> <td>-</td> | | 22 | | | - |
| California24117Lois CappsDemocraticCalifornia25125Steve KnightRepublicanCalifornia2688Julia BrownleyDemocraticCalifornia27129Judy ChuDemocraticCalifornia28144Adam SchiffDemocraticCalifornia2971Tony CardenasDemocraticCalifornia30132Brad ShermanDemocraticCalifornia31104Pete AguilarDemocraticCalifornia3296Grace NapolitanoDemocraticCalifornia33166Ted LieuDemocraticCalifornia33166Ted LieuDemocraticCalifornia34129Xavier BecerraDemocraticCalifornia3689Norma TorresDemocraticCalifornia37137Karen BassDemocraticCalifornia38101Linda SanchezDemocraticCalifornia39104Ed RoyceRepublicanCalifornia4076Lucille Roybal-AllardDemocraticCalifornia41101Mark TakanoDemocraticCalifornia42111Ken CalvertRepublicanCalifornia43128Maxine WatersDemocraticCalifornia43128Maxine WatersDemocraticCalifornia43128Maxine BaseDemocraticCalifornia43128 <td></td> <td>23</td> <td></td> <td></td> <td>-</td> | | 23 | | | - |
| California25125Steve KnightRepublicanCalifornia2688Julia BrownleyDemocraticCalifornia27129Judy ChuDemocraticCalifornia28144Adam SchiffDemocraticCalifornia2971Tony CardenasDemocraticCalifornia30132Brad ShermanDemocraticCalifornia31104Pete AguilarDemocraticCalifornia3296Grace NapolitanoDemocraticCalifornia33166Ted LieuDemocraticCalifornia34129Xavier BecerraDemocraticCalifornia36129Raul RuizDemocraticCalifornia36129Raul RuizDemocraticCalifornia37137Karen BassDemocraticCalifornia38101Linda SanchezDemocraticCalifornia39104Ed RoyceRepublicanCalifornia4076Lucille Roybal-AllardDemocraticCalifornia41101Mark TakanoDemocraticCalifornia42111Ken CalvertRepublicanCalifornia43122Mimi WaltersDemocraticCalifornia4475Janice HahnDemocraticCalifornia45122Mimi WaltersRepublicanCalifornia4667Loretta SanchezDemocraticCalifornia51104 </td <td>California</td> <td>24</td> <td>117</td> <td>•</td> <td></td> | California | 24 | 117 | • | |
| California2688Julia BrownleyDemocraticCalifornia27129Judy ChuDemocraticCalifornia28144Adam SchiffDemocraticCalifornia2971Tony CardenasDemocraticCalifornia30132Brad ShermanDemocraticCalifornia31104Pete AguilarDemocraticCalifornia3296Grace NapolitanoDemocraticCalifornia33166Ted LieuDemocraticCalifornia34129Navire BecerraDemocraticCalifornia3589Norma TorresDemocraticCalifornia36129Raul RuizDemocraticCalifornia37137Karen BassDemocraticCalifornia39104Ed RoyceRepublicanCalifornia4076Lucille Roybal-AllardDemocraticCalifornia41101Mark TakanoDemocraticCalifornia42111Ken CalvertRepublicanCalifornia43128Maxine WatersDemocraticCalifornia4475Janice HahnDemocraticCalifornia45122Mimi WaltersRepublicanCalifornia4895Dana RohrabacherRepublicanCalifornia4895Dana RohrabacherRepublicanCalifornia51104Juan VargasDemocraticCalifornia521 | California | 25 | 125 | | |
| California27129Judy ChuDemocraticCalifornia28144Adam SchiffDemocraticCalifornia2971Tony CardenasDemocraticCalifornia30132Brad ShermanDemocraticCalifornia31104Pete AguilarDemocraticCalifornia3296Grace NapolitanoDemocraticCalifornia33166Ted LieuDemocraticCalifornia34129Xavier BecerraDemocraticCalifornia36129Raul RuizDemocraticCalifornia36129Raul RuizDemocraticCalifornia37137Karen BassDemocraticCalifornia39104Ed RoyceRepublicanCalifornia4076Lucille Roybal-AllardDemocraticCalifornia41101Mark TakanoDemocraticCalifornia42111Ken CalvertRepublicanCalifornia43122Mini WaltersDemocraticCalifornia4475Janice HahnDemocraticCalifornia4475Janice HahnDemocraticCalifornia4895Dana RohrabacherRepublicanCalifornia4990Darrell IssaRepublicanCalifornia51104Juan VargasDemocraticCalifornia51104Juan VargasDemocraticCalifornia51104 <td< td=""><td>California</td><td>26</td><td>88</td><td>0</td><td>-</td></td<> | California | 26 | 88 | 0 | - |
| California28144Adam SchiffDemocraticCalifornia2971Tony CardenasDemocraticCalifornia30132Brad ShermanDemocraticCalifornia31104Pete AguilarDemocraticCalifornia3296Grace NapolitanoDemocraticCalifornia33166Ted LieuDemocraticCalifornia34129Xavier BecerraDemocraticCalifornia3589Norma TorresDemocraticCalifornia36129Raul RuizDemocraticCalifornia37137Karen BassDemocraticCalifornia39104Ed RoyceRepublicanCalifornia39104Ed RoyceRepublicanCalifornia4076Lucille Roybal-AllardDemocraticCalifornia41101Mark TakanoDemocraticCalifornia42111Ken CalvertRepublicanCalifornia43128Maxine WatersDemocraticCalifornia4475Janice HahnDemocraticCalifornia47127Alan LowenthalDemocraticCalifornia4895Dana RohrabacherRepublicanCalifornia51104Juan VargasDemocraticCalifornia51104Juan VargasDemocraticCalifornia53120Susan DavisDemocraticCalifornia53120< | California | 27 | 129 | • | Democratic |
| California30132Brad ShermanDemocraticCalifornia31104Pete AguilarDemocraticCalifornia3296Grace NapolitanoDemocraticCalifornia33166Ted LieuDemocraticCalifornia34129Xavier BecerraDemocraticCalifornia36129Raul RuizDemocraticCalifornia36129Raul RuizDemocraticCalifornia37137Karen BassDemocraticCalifornia39104Ed RoyceRepublicanCalifornia39104Ed RoyceRepublicanCalifornia4076Lucille Roybal-AllardDemocraticCalifornia41101Mark TakanoDemocraticCalifornia42111Ken CalvertRepublicanCalifornia43128Maxine WatersDemocraticCalifornia4475Janice HahnDemocraticCalifornia45122Mimi WaltersRepublicanCalifornia4667Loretta SanchezDemocraticCalifornia4990Darrell IssaRepublicanCalifornia51104Juan VargasDemocraticCalifornia51104Juan VargasDemocraticCalifornia51104Juan VargasDemocraticCalifornia51104Juan VargasDemocraticCalifornia51104 <td< td=""><td>California</td><td>28</td><td>144</td><td></td><td>Democratic</td></td<> | California | 28 | 144 | | Democratic |
| California30132Brad ShermanDemocraticCalifornia31104Pete AguilarDemocraticCalifornia3296Grace NapolitanoDemocraticCalifornia33166Ted LieuDemocraticCalifornia34129Xavier BecerraDemocraticCalifornia36129Raul RuizDemocraticCalifornia36129Raul RuizDemocraticCalifornia37137Karen BassDemocraticCalifornia38101Linda SanchezDemocraticCalifornia39104Ed RoyceRepublicanCalifornia4076Lucille Roybal-AllardDemocraticCalifornia41101Mark TakanoDemocraticCalifornia42111Ken CalvertRepublicanCalifornia43128Maxine WatersDemocraticCalifornia4475Janice HahnDemocraticCalifornia4475Janice HahnDemocraticCalifornia4475Janice HahnDemocraticCalifornia4667Loretta SanchezDemocraticCalifornia51104Juan VargasDemocraticCalifornia51104Juan VargasDemocraticCalifornia51104Juan VargasDemocraticCalifornia53120Susan DavisDemocraticCalifornia51104< | California | | 71 | Tony Cardenas | Democratic |
| California3296Grace NapolitanoDemocraticCalifornia33166Ted LieuDemocraticCalifornia34129Xavier BecerraDemocraticCalifornia3589Norma TorresDemocraticCalifornia36129Raul RuizDemocraticCalifornia36129Raul RuizDemocraticCalifornia37137Karen BassDemocraticCalifornia39104Ed RoyceRepublicanCalifornia4076Lucille Roybal-AllardDemocraticCalifornia41101Mark TakanoDemocraticCalifornia42111Ken CalvertRepublicanCalifornia43128Maxine WatersDemocraticCalifornia43128Maxine WatersDemocraticCalifornia45122Mimi WaltersRepublicanCalifornia4667Loretta SanchezDemocraticCalifornia47127Alan LowenthalDemocraticCalifornia50115Duncan D. HunterRepublicanCalifornia51104Juan VargasDemocraticCalifornia53120Susan DavisDemocraticCalifornia51104Juan VargasDemocraticCalifornia53120Susan DavisDemocraticCalifornia51104Juan VargasDemocraticCalifornia53 <td< td=""><td>California</td><td>30</td><td>132</td><td>·</td><td>Democratic</td></td<> | California | 30 | 132 | · | Democratic |
| California3296Grace NapolitanoDemocraticCalifornia33166Ted LieuDemocraticCalifornia34129Xavier BecerraDemocraticCalifornia3589Norma TorresDemocraticCalifornia36129Raul RuizDemocraticCalifornia36129Raul RuizDemocraticCalifornia37137Karen BassDemocraticCalifornia39104Ed RoyceRepublicanCalifornia4076Lucille Roybal-AllardDemocraticCalifornia41101Mark TakanoDemocraticCalifornia42111Ken CalvertRepublicanCalifornia43128Maxine WatersDemocraticCalifornia43128Maxine WatersDemocraticCalifornia45122Mimi WaltersRepublicanCalifornia4667Loretta SanchezDemocraticCalifornia47127Alan LowenthalDemocraticCalifornia50115Duncan D. HunterRepublicanCalifornia51104Juan VargasDemocraticCalifornia53120Susan DavisDemocraticCalifornia51104Juan VargasDemocraticCalifornia53120Susan DavisDemocraticCalifornia51104Juan VargasDemocraticCalifornia53 <td< td=""><td>California</td><td>31</td><td>104</td><td>Pete Aguilar</td><td>Democratic</td></td<> | California | 31 | 104 | Pete Aguilar | Democratic |
| California33166Ted LieuDemocraticCalifornia34129Xavier BecerraDemocraticCalifornia3589Norma TorresDemocraticCalifornia36129Raul RuizDemocraticCalifornia36129Raul RuizDemocraticCalifornia37137Karen BassDemocraticCalifornia38101Linda SanchezDemocraticCalifornia39104Ed RoyceRepublicanCalifornia4076Lucille Roybal-AllardDemocraticCalifornia41101Mark TakanoDemocraticCalifornia42111Ken CalvertRepublicanCalifornia43128Maxine WatersDemocraticCalifornia4475Janice HahnDemocraticCalifornia45122Mimi WaltersRepublicanCalifornia4667Loretta SanchezDemocraticCalifornia4895Dana RohrabacherRepublicanCalifornia50115Duncan D. HunterRepublicanCalifornia51104Juan VargasDemocraticCalifornia52142Scott PetersDemocraticCalifornia53120Susan DavisDemocraticCalifornia51104Juan VargasDemocraticCalifornia51104Juan VargasDemocraticColorado1146 </td <td>California</td> <td>32</td> <td>96</td> <td>_</td> <td>Democratic</td> | California | 32 | 96 | _ | Democratic |
| California3589Norma TorresDemocraticCalifornia36129Raul RuizDemocraticCalifornia37137Karen BassDemocraticCalifornia38101Linda SanchezDemocraticCalifornia39104Ed RoyceRepublicanCalifornia4076Lucille Roybal-AllardDemocraticCalifornia41101Mark TakanoDemocraticCalifornia42111Ken CalvertRepublicanCalifornia43128Maxine WatersDemocraticCalifornia43128Maxine WatersDemocraticCalifornia45122Mimi WaltersRepublicanCalifornia4667Loretta SanchezDemocraticCalifornia47127Alan LowenthalDemocraticCalifornia4990Darrell IssaRepublicanCalifornia51104Juan VargasDemocraticCalifornia52142Scott PetersDemocraticCalifornia53120Susan DavisDemocraticColorado1146Diana DeGetteDemocraticColorado3129Scott TiptonRepublicanColorado4121Ken BuckRepublicanColorado5185Doug LambornRepublicanColorado6136Mike CoffmanRepublicanColorado6136Ker Buc | California | 33 | 166 | - | Democratic |
| California36129Raul RuizDemocraticCalifornia37137Karen BassDemocraticCalifornia38101Linda SanchezDemocraticCalifornia39104Ed RoyceRepublicanCalifornia4076Lucille Roybal-AllardDemocraticCalifornia41101Mark TakanoDemocraticCalifornia42111Ken CalvertRepublicanCalifornia43128Maxine WatersDemocraticCalifornia43128Maxine WatersDemocraticCalifornia45122Mimi WaltersRepublicanCalifornia4667Loretta SanchezDemocraticCalifornia47127Alan LowenthalDemocraticCalifornia4895Dana RohrabacherRepublicanCalifornia50115Duncan D. HunterRepublicanCalifornia51104Juan VargasDemocraticCalifornia52142Scott PetersDemocraticCalifornia53120Susan DavisDemocraticColorado1146Diana DeGetteDemocraticColorado3129Scott TiptonRepublicanColorado4121Ken BuckRepublicanColorado5185Doug LambornRepublicanColorado6136Mike CoffmanRepublicanColorado7168 <t< td=""><td>California</td><td>34</td><td>129</td><td>Xavier Becerra</td><td>Democratic</td></t<> | California | 34 | 129 | Xavier Becerra | Democratic |
| California37137Karen BassDemocraticCalifornia38101Linda SanchezDemocraticCalifornia39104Ed RoyceRepublicanCalifornia4076Lucille Roybal-AllardDemocraticCalifornia41101Mark TakanoDemocraticCalifornia42111Ken CalvertRepublicanCalifornia43128Maxine WatersDemocraticCalifornia4475Janice HahnDemocraticCalifornia45122Mimi WaltersRepublicanCalifornia4667Loretta SanchezDemocraticCalifornia47127Alan LowenthalDemocraticCalifornia4895Dana RohrabacherRepublicanCalifornia50115Duncan D. HunterRepublicanCalifornia51104Juan VargasDemocraticCalifornia53120Susan DavisDemocraticCalifornia53120Susan DavisDemocraticColorado1146Diana DeGetteDemocraticColorado3129Scott TiptonRepublicanColorado5185Doug LambornRepublicanColorado6136Mike CoffmanRepublicanColorado7168Ed PerlmutterDemocratic | California | 35 | 89 | Norma Torres | Democratic |
| California37137Karen BassDemocraticCalifornia38101Linda SanchezDemocraticCalifornia39104Ed RoyceRepublicanCalifornia4076Lucille Roybal-AllardDemocraticCalifornia41101Mark TakanoDemocraticCalifornia42111Ken CalvertRepublicanCalifornia43128Maxine WatersDemocraticCalifornia4475Janice HahnDemocraticCalifornia45122Mimi WaltersRepublicanCalifornia4667Loretta SanchezDemocraticCalifornia47127Alan LowenthalDemocraticCalifornia4895Dana RohrabacherRepublicanCalifornia50115Duncan D. HunterRepublicanCalifornia51104Juan VargasDemocraticCalifornia53120Susan DavisDemocraticCalifornia53120Susan DavisDemocraticColorado1146Diana DeGetteDemocraticColorado3129Scott TiptonRepublicanColorado5185Doug LambornRepublicanColorado6136Mike CoffmanRepublicanColorado7168Ed PerlmutterDemocratic | California | 36 | 129 | Raul Ruiz | Democratic |
| California39104Ed RoyceRepublicanCalifornia4076Lucille Roybal-AllardDemocraticCalifornia41101Mark TakanoDemocraticCalifornia42111Ken CalvertRepublicanCalifornia43128Maxine WatersDemocraticCalifornia43128Maxine WatersDemocraticCalifornia4475Janice HahnDemocraticCalifornia45122Mimi WaltersRepublicanCalifornia4667Loretta SanchezDemocraticCalifornia47127Alan LowenthalDemocraticCalifornia4990Darrell IssaRepublicanCalifornia50115Duncan D. HunterRepublicanCalifornia51104Juan VargasDemocraticCalifornia53120Susan DavisDemocraticCalifornia53129Scott TiptonRepublicanColorado1146Diana DeGetteDemocraticColorado3129Scott TiptonRepublicanColorado5185Doug LambornRepublicanColorado6136Mike CoffmanRepublicanColorado7168Ed PerlmutterDemocratic | | 37 | 137 | Karen Bass | Democratic |
| California4076Lucille Roybal-AllardDemocraticCalifornia41101Mark TakanoDemocraticCalifornia42111Ken CalvertRepublicanCalifornia43128Maxine WatersDemocraticCalifornia4475Janice HahnDemocraticCalifornia45122Mimi WaltersRepublicanCalifornia4667Loretta SanchezDemocraticCalifornia47127Alan LowenthalDemocraticCalifornia4990Darrell IssaRepublicanCalifornia50115Duncan D. HunterRepublicanCalifornia51104Juan VargasDemocraticCalifornia53120Susan DavisDemocraticCalifornia53120Susan DavisDemocraticColorado1146Diana DeGetteDemocraticColorado3129Scott TiptonRepublicanColorado5185Doug LambornRepublicanColorado6136Mike CoffmanRepublicanColorado6136Mike CoffmanRepublican | California | 38 | 101 | Linda Sanchez | Democratic |
| California4076Lucille Roybal-AllardDemocraticCalifornia41101Mark TakanoDemocraticCalifornia42111Ken CalvertRepublicanCalifornia43128Maxine WatersDemocraticCalifornia4475Janice HahnDemocraticCalifornia45122Mimi WaltersRepublicanCalifornia4667Loretta SanchezDemocraticCalifornia47127Alan LowenthalDemocraticCalifornia4895Dana RohrabacherRepublicanCalifornia4990Darrell IssaRepublicanCalifornia50115Duncan D. HunterRepublicanCalifornia51104Juan VargasDemocraticCalifornia53120Susan DavisDemocraticColorado1146Diana DeGetteDemocraticColorado3129Scott TiptonRepublicanColorado4121Ken BuckRepublicanColorado5185Doug LambornRepublicanColorado6136Mike CoffmanRepublicanColorado7168Ed PerlmutterDemocratic | California | 39 | 104 | Ed Royce | Republican |
| California41101Mark TakanoDemocraticCalifornia42111Ken CalvertRepublicanCalifornia43128Maxine WatersDemocraticCalifornia4475Janice HahnDemocraticCalifornia45122Mimi WaltersRepublicanCalifornia4667Loretta SanchezDemocraticCalifornia47127Alan LowenthalDemocraticCalifornia4895Dana RohrabacherRepublicanCalifornia4990Darrell IssaRepublicanCalifornia50115Duncan D. HunterRepublicanCalifornia51104Juan VargasDemocraticCalifornia52142Scott PetersDemocraticCalifornia53120Susan DavisDemocraticColorado1146Diana DeGetteDemocraticColorado3129Scott TiptonRepublicanColorado4121Ken BuckRepublicanColorado5185Doug LambornRepublicanColorado6136Mike CoffmanRepublicanColorado7168Ed PerlmutterDemocratic | California | 40 | 76 | e e e e e e e e e e e e e e e e e e e | - |
| California43128Maxine WatersDemocraticCalifornia4475Janice HahnDemocraticCalifornia45122Mimi WaltersRepublicanCalifornia4667Loretta SanchezDemocraticCalifornia47127Alan LowenthalDemocraticCalifornia4895Dana RohrabacherRepublicanCalifornia4990Darrell IssaRepublicanCalifornia50115Duncan D. HunterRepublicanCalifornia51104Juan VargasDemocraticCalifornia52142Scott PetersDemocraticCalifornia53120Susan DavisDemocraticColorado1146Diana DeGetteDemocraticColorado3129Scott TiptonRepublicanColorado4121Ken BuckRepublicanColorado6136Mike CoffmanRepublicanColorado7168Ed PerlmutterDemocratic | California | 41 | 101 | ÷ | Democratic |
| California43128Maxine WatersDemocraticCalifornia4475Janice HahnDemocraticCalifornia45122Mimi WaltersRepublicanCalifornia4667Loretta SanchezDemocraticCalifornia47127Alan LowenthalDemocraticCalifornia4895Dana RohrabacherRepublicanCalifornia4990Darrell IssaRepublicanCalifornia50115Duncan D. HunterRepublicanCalifornia51104Juan VargasDemocraticCalifornia52142Scott PetersDemocraticCalifornia53120Susan DavisDemocraticColorado1146Diana DeGetteDemocraticColorado3129Scott TiptonRepublicanColorado4121Ken BuckRepublicanColorado6136Mike CoffmanRepublicanColorado7168Ed PerlmutterDemocratic | California | 42 | 111 | Ken Calvert | Republican |
| California45122Mimi WaltersRepublicanCalifornia4667Loretta SanchezDemocraticCalifornia47127Alan LowenthalDemocraticCalifornia4895Dana RohrabacherRepublicanCalifornia4990Darrell IssaRepublicanCalifornia50115Duncan D. HunterRepublicanCalifornia51104Juan VargasDemocraticCalifornia52142Scott PetersDemocraticCalifornia53120Susan DavisDemocraticColorado1146Diana DeGetteDemocraticColorado3129Scott TiptonRepublicanColorado4121Ken BuckRepublicanColorado5185Doug LambornRepublicanColorado6136Mike CoffmanRepublicanColorado7168Ed PerlmutterDemocratic | California | 43 | 128 | Maxine Waters | - |
| California4667Loretta SanchezDemocraticCalifornia47127Alan LowenthalDemocraticCalifornia4895Dana RohrabacherRepublicanCalifornia4990Darrell IssaRepublicanCalifornia50115Duncan D. HunterRepublicanCalifornia51104Juan VargasDemocraticCalifornia52142Scott PetersDemocraticCalifornia53120Susan DavisDemocraticColorado1146Diana DeGetteDemocraticColorado3129Scott TiptonRepublicanColorado4121Ken BuckRepublicanColorado5185Doug LambornRepublicanColorado6136Mike CoffmanRepublicanColorado7168Ed PerlmutterDemocratic | California | 44 | 75 | Janice Hahn | Democratic |
| California4667Loretta SanchezDemocraticCalifornia47127Alan LowenthalDemocraticCalifornia4895Dana RohrabacherRepublicanCalifornia4990Darrell IssaRepublicanCalifornia50115Duncan D. HunterRepublicanCalifornia51104Juan VargasDemocraticCalifornia52142Scott PetersDemocraticCalifornia53120Susan DavisDemocraticColorado1146Diana DeGetteDemocraticColorado3129Scott TiptonRepublicanColorado4121Ken BuckRepublicanColorado5185Doug LambornRepublicanColorado6136Mike CoffmanRepublicanColorado7168Ed PerlmutterDemocratic | California | 45 | 122 | Mimi Walters | Republican |
| California4895Dana RohrabacherRepublicanCalifornia4990Darrell IssaRepublicanCalifornia50115Duncan D. HunterRepublicanCalifornia51104Juan VargasDemocraticCalifornia52142Scott PetersDemocraticCalifornia53120Susan DavisDemocraticCalifornia53120Susan DavisDemocraticColorado1146Diana DeGetteDemocraticColorado2137Jared PolisDemocraticColorado3129Scott TiptonRepublicanColorado4121Ken BuckRepublicanColorado5185Doug LambornRepublicanColorado6136Mike CoffmanRepublicanColorado7168Ed PerlmutterDemocratic | California | 46 | 67 | Loretta Sanchez | |
| California4990Darrell IssaRepublicanCalifornia50115Duncan D. HunterRepublicanCalifornia51104Juan VargasDemocraticCalifornia52142Scott PetersDemocraticCalifornia53120Susan DavisDemocraticColorado1146Diana DeGetteDemocraticColorado2137Jared PolisDemocraticColorado3129Scott TiptonRepublicanColorado4121Ken BuckRepublicanColorado5185Doug LambornRepublicanColorado6136Mike CoffmanRepublicanColorado7168Ed PerlmutterDemocratic | California | 47 | 127 | Alan Lowenthal | Democratic |
| California50115Duncan D. HunterRepublicanCalifornia51104Juan VargasDemocraticCalifornia52142Scott PetersDemocraticCalifornia53120Susan DavisDemocraticColorado1146Diana DeGetteDemocraticColorado2137Jared PolisDemocraticColorado3129Scott TiptonRepublicanColorado4121Ken BuckRepublicanColorado5185Doug LambornRepublicanColorado6136Mike CoffmanRepublicanColorado7168Ed PerlmutterDemocratic | California | 48 | 95 | Dana Rohrabacher | Republican |
| California51104Juan VargasDemocraticCalifornia52142Scott PetersDemocraticCalifornia53120Susan DavisDemocraticColorado1146Diana DeGetteDemocraticColorado2137Jared PolisDemocraticColorado3129Scott TiptonRepublicanColorado4121Ken BuckRepublicanColorado5185Doug LambornRepublicanColorado6136Mike CoffmanRepublicanColorado7168Ed PerlmutterDemocratic | California | 49 | 90 | Darrell Issa | Republican |
| California52142Scott PetersDemocraticCalifornia53120Susan DavisDemocraticColorado1146Diana DeGetteDemocraticColorado2137Jared PolisDemocraticColorado3129Scott TiptonRepublicanColorado4121Ken BuckRepublicanColorado5185Doug LambornRepublicanColorado6136Mike CoffmanRepublicanColorado7168Ed PerlmutterDemocratic | California | 50 | 115 | Duncan D. Hunter | Republican |
| California53120Susan DavisDemocraticColorado1146Diana DeGetteDemocraticColorado2137Jared PolisDemocraticColorado3129Scott TiptonRepublicanColorado4121Ken BuckRepublicanColorado5185Doug LambornRepublicanColorado6136Mike CoffmanRepublicanColorado7168Ed PerlmutterDemocratic | California | 51 | 104 | Juan Vargas | Democratic |
| Colorado1146Diana DeGetteDemocraticColorado2137Jared PolisDemocraticColorado3129Scott TiptonRepublicanColorado4121Ken BuckRepublicanColorado5185Doug LambornRepublicanColorado6136Mike CoffmanRepublicanColorado7168Ed PerlmutterDemocratic | California | 52 | 142 | Scott Peters | Democratic |
| Colorado2137Jared PolisDemocraticColorado3129Scott TiptonRepublicanColorado4121Ken BuckRepublicanColorado5185Doug LambornRepublicanColorado6136Mike CoffmanRepublicanColorado7168Ed PerlmutterDemocratic | California | 53 | 120 | Susan Davis | Democratic |
| Colorado3129Scott TiptonRepublicanColorado4121Ken BuckRepublicanColorado5185Doug LambornRepublicanColorado6136Mike CoffmanRepublicanColorado7168Ed PerlmutterDemocratic | Colorado | 1 | 146 | Diana DeGette | Democratic |
| Colorado4121Ken BuckRepublicanColorado5185Doug LambornRepublicanColorado6136Mike CoffmanRepublicanColorado7168Ed PerlmutterDemocratic | Colorado | 2 | 137 | Jared Polis | Democratic |
| Colorado4121Ken BuckRepublicanColorado5185Doug LambornRepublicanColorado6136Mike CoffmanRepublicanColorado7168Ed PerlmutterDemocratic | Colorado | 3 | 129 | Scott Tipton | Republican |
| Colorado5185Doug LambornRepublicanColorado6136Mike CoffmanRepublicanColorado7168Ed PerlmutterDemocratic | Colorado | 4 | 121 | - | - |
| Colorado6136Mike CoffmanRepublicanColorado7168Ed PerlmutterDemocratic | Colorado | 5 | 185 | Doug Lamborn | - |
| Colorado 7 168 Ed Perlmutter Democratic | Colorado | 6 | 136 | - | |
| | Colorado | 7 | 168 | Ed Perlmutter | - |
| | | | | | d on next page |

| State | District | Ν | Member | Party |
|----------------------|----------|-----|--------------------------|--------------|
| Connecticut | 1 | 123 | John B. Larson | Democratic |
| Connecticut | 2 | 159 | Joe Courtney | Democratic |
| Connecticut | 3 | 160 | Rosa DeLauro | Democratic |
| Connecticut | 4 | 123 | Jim Himes | Democratic |
| Connecticut | 5 | 167 | Elizabeth Esty | Democratic |
| Delaware | 1 | 267 | John Carney | Democratic |
| District of Columbia | 1 | 192 | Eleanor Holmes Norton | Democratic |
| Florida | 1 | 175 | Jeff Miller | Republican |
| Florida | 2 | 193 | Gwen Graham | Democratic |
| Florida | 3 | 180 | Ted Yoho | Republican |
| Florida | 4 | 184 | Ander Crenshaw | Republican |
| Florida | 5 | 150 | Corrine Brown | Democratic |
| Florida | 6 | 187 | Ron DeSantis | Republican |
| Florida | 7 | 226 | John Mica | Republican |
| Florida | 8 | 189 | Bill Posey | Republican |
| Florida | 9 | 204 | Alan Grayson | Democratic |
| Florida | 10 | 216 | Daniel Webster | Republican |
| Florida | 11 | 283 | Rich Nugent | Republican |
| Florida | 12 | 252 | Gus Bilirakis | Republican |
| Florida | 13 | 219 | David Jolly | Republican |
| Florida | 14 | 178 | Kathy Castor | Democratic |
| Florida | 15 | 189 | Dennis Ross | Republican |
| Florida | 16 | 203 | Vern Buchanan | Republican |
| Florida | 17 | 142 | Tom Rooney | Republican |
| Florida | 18 | 169 | Patrick Murphy | Democratic |
| Florida | 19 | 154 | Curt Clawson | Republican |
| Florida | 20 | 131 | Alcee Hastings | Democratic |
| Florida | 21 | 158 | Ted Deutch | Democratic |
| Florida | 22 | 184 | Lois Frankel | Democratic |
| Florida | 23 | 147 | Debbie Wasserman Schultz | Democratic |
| Florida | 24 | 200 | Frederica Wilson | Democratic |
| Florida | 25 | 131 | Mario Diaz-Balart | Republican |
| Florida | 26 | 181 | Carlos Curbelo | Republican |
| Florida | 27 | 163 | Ileana Ros-Lehtinen | Republican |
| Georgia | 1 | 128 | Buddy Carter | Republican |
| Georgia | 2 | 116 | Sanford Bishop | Democratic |
| Georgia | 3 | 138 | Lynn Westmoreland | Republican |
| Georgia | 4 | 207 | Hank Johnson | Democratic |
| Georgia | 5 | 187 | John Lewis | Democratic |
| Georgia | 6 | 141 | Tom Price | Republican |
| Georgia | 7 | 146 | Rob Woodall | Republican |
| Georgia | 8 | 113 | Austin Scott | Republican |
| | | | Continued | on next page |

Table 8 – continued from previous page

| State | District | N | Member | Party |
|----------|----------|-----|------------------|--------------------------|
| | <u>9</u> | 134 | Doug Collins | Republican |
| Georgia | 9 10 | | 0 | - |
| Georgia | | 142 | Jody Hice | Republican Republican |
| Georgia | 11 | 178 | Barry Loudermilk | Republican |
| Georgia | 12 | 135 | Rick W. Allen | Republican |
| Georgia | 13 | 177 | David Scott | Democratic |
| Georgia | 14 | 120 | Tom Graves | Republican |
| Hawaii | 1 | 123 | | |
| Hawaii | 2 | 77 | Tulsi Gabbard | Democratic |
| Idaho | 1 | 196 | Raul Labrador | Republican |
| Idaho | 2 | 130 | Mike Simpson | Republican |
| Illinois | 1 | 177 | Bobby Rush | Democratic |
| Illinois | 2 | 204 | Robin Kelly | Democratic |
| Illinois | 3 | 128 | Dan Lipinski | Democratic |
| Illinois | 4 | 115 | Luis Gutierrez | Democratic |
| Illinois | 5 | 149 | Mike Quigley | Democratic |
| Illinois | 6 | 157 | Peter Roskam | Republican |
| Illinois | 7 | 158 | Danny K. Davis | Democratic |
| Illinois | 8 | 151 | Tammy Duckworth | Democratic |
| Illinois | 9 | 197 | Jan Schakowsky | Democratic |
| Illinois | 10 | 137 | Robert Dold | Republican |
| Illinois | 11 | 143 | Bill Foster | Democratic |
| Illinois | 12 | 107 | Mike Bost | Republican |
| Illinois | 13 | 152 | Rodney Davis | Republican |
| Illinois | 14 | 153 | Randy Hultgren | Republican |
| Illinois | 15 | 96 | John Shimkus | Republican |
| Illinois | 16 | 132 | Adam Kinzinger | Republican |
| Illinois | 17 | 153 | Cheri Bustos | Democratic |
| Illinois | 18 | 125 | Darin LaHood | Republican |
| Indiana | 1 | 179 | Pete Visclosky | Democratic |
| Indiana | 2 | 157 | Jackie Walorski | Republican |
| Indiana | 3 | 143 | Marlin Stutzman | Republican |
| Indiana | 4 | 140 | Todd Rokita | Republican |
| Indiana | 5 | 162 | Susan Brooks | Republican |
| Indiana | 6 | 147 | Luke Messer | Republican |
| Indiana | 7 | 174 | Andre Carson | Democratic |
| Indiana | 8 | 133 | Larry Bucshon | Republican |
| Indiana | 9 | 162 | Todd Young | Republican |
| Iowa | 1 | 195 | Rod Blum | Republican |
| Iowa | 2 | 162 | Dave Loebsack | Democratic |
| Iowa | 3 | 157 | David Young | Republican |
| Iowa | 4 | 174 | Steve King | Republican |
| Kansas | 1 | 121 | Tim Huelskamp | Republican |
| | | | | ontinued on next page |

Table 8 – continued from previous page

| State | District | Ν | Member | Party |
|---------------|----------|-----|---------------------|-------------------|
| Kansas | 2 | 161 | Lynn Jenkins | Republican |
| Kansas | 3 | 134 | Kevin Yoder | Republican |
| Kansas | 4 | 125 | Mike Pompeo | Republican |
| Kentucky | 1 | 134 | | |
| Kentucky | 2 | 152 | Brett Guthrie | Republican |
| Kentucky | 3 | 148 | John Yarmuth | Democratic |
| Kentucky | 4 | 162 | Thomas Massie | Republican |
| Kentucky | 5 | 156 | Hal Rogers | Republican |
| Kentucky | 6 | 181 | Andy Barr | Republican |
| Louisiana | 1 | 137 | Steve Scalise | Republican |
| Louisiana | 2 | 112 | Cedric Richmond | Democratic |
| Louisiana | 3 | 123 | Charles Boustany | Republican |
| Louisiana | 4 | 92 | John Fleming | Republican |
| Louisiana | 5 | 97 | Ralph Abraham | Republican |
| Louisiana | 6 | 128 | Garret Graves | Republican |
| Maine | 1 | 164 | Chellie Pingree | Democratic |
| Maine | 2 | 165 | Bruce Poliquin | Republican |
| Maryland | 1 | 118 | Andy Harris | Republican |
| Maryland | 2 | 169 | Dutch Ruppersberger | Democratic |
| Maryland | 3 | 167 | John Sarbanes | Democratic |
| Maryland | 4 | 130 | Donna Edwards | Democratic |
| Maryland | 5 | 159 | Steny Hoyer | Democratic |
| Maryland | 6 | 156 | John Delaney | Democratic |
| Maryland | 7 | 141 | Elijah Cummings | Democratic |
| Maryland | 8 | 160 | Chris Van Hollen | Democratic |
| Massachusetts | 1 | 160 | Richard Neal | Democratic |
| Massachusetts | 2 | 171 | Jim McGovern | Democratic |
| Massachusetts | 3 | 153 | Niki Tsongas | Democratic |
| Massachusetts | 4 | 143 | Joe Kennedy | Democratic |
| Massachusetts | 5 | 183 | Katherine Clark | Democratic |
| Massachusetts | 6 | 163 | Seth Moulton | Democratic |
| Massachusetts | 7 | 184 | Mike Capuano | Democratic |
| Massachusetts | 8 | 144 | Stephen F. Lynch | Democratic |
| Massachusetts | 9 | 141 | Bill Keating | Democratic |
| Michigan | 1 | 167 | Dan Benishek | Republican |
| Michigan | 2 | 147 | Bill Huizenga | Republican |
| Michigan | 3 | 155 | Justin Amash | Republican |
| Michigan | 4 | 167 | John Moolenaar | Republican |
| Michigan | 5 | 132 | Dan Kildee | Democratic |
| Michigan | 6 | 142 | Fred Upton | Republican |
| Michigan | 7 | 136 | Tim Walberg | Republican |
| Michigan | 8 | 151 | Mike Bishop | Republican |
| | | | | nued on next page |

Table 8 – continued from previous page

| State | District | Ν | Member | Party | |
|------------------------|----------|-----|--------------------|------------|--|
| Michigan | 9 | 174 | Sander Levin | Democratic | |
| Michigan | 10 | 141 | Candice Miller | Republican | |
| Michigan | 11 | 134 | David Trott | Republican | |
| Michigan | 12 | 168 | Debbie Dingell | Democratic | |
| Michigan | 13 | 153 | John Conyers | Democratic | |
| Michigan | 14 | 143 | Brenda Lawrence | Democratic | |
| Minnesota | 1 | 118 | Tim Walz | Democratic | |
| Minnesota | 2 | 130 | John Kline | Republican | |
| Minnesota | 3 | 151 | Erik Paulsen | Republican | |
| Minnesota | 4 | 140 | Betty McCollum | Democratic | |
| Minnesota | 5 | 172 | Keith Ellison | Democratic | |
| Minnesota | 6 | 126 | Tom Emmer | Republican | |
| Minnesota | 7 | 118 | Collin Peterson | Democratic | |
| Minnesota | 8 | 128 | Rick Nolan | Democratic | |
| Mississippi | 1 | 89 | Trent Kelly | Republican | |
| Mississippi | 2 | 115 | Bennie Thompson | Democratic | |
| Mississippi | 3 | 98 | Gregg Harper | Republican | |
| Mississippi | 4 | 107 | Steven Palazzo | Republican | |
| Missouri | 1 | 174 | William Clay | Democratic | |
| Missouri | 2 | 183 | Ann Wagner | Republican | |
| Missouri | 3 | 143 | Blaine Luetkemeyer | Republican | |
| Missouri | 4 | 151 | Vicky Hartzler | Republican | |
| Missouri | 5 | 193 | Emanuel Cleaver | Democratic | |
| Missouri | 6 | 154 | Sam Graves | Republican | |
| Missouri | 7 | 170 | Billy Long | Republican | |
| Missouri | 8 | 141 | Jason T. Smith | Republican | |
| Montana | 1 | 191 | Ryan Zinke | Republican | |
| Nebraska | 1 | 136 | Jeff Fortenberry | Republican | |
| Nebraska | 2 | 147 | Brad Ashford | Democratic | |
| Nebraska | 3 | 87 | Adrian Smith | Republican | |
| Nevada | 1 | 152 | Dina Titus | Democratic | |
| Nevada | 2 | 149 | Mark Amodei | Republican | |
| Nevada | 3 | 210 | Joe Heck | Republican | |
| Nevada | 4 | 184 | Cresent Hardy | Republican | |
| New Hampshire | 1 | 195 | Frank Guinta | Republican | |
| New Hampshire | 2 | 181 | Ann McLane Kuster | _ | |
| New Jersey | 1 | 161 | Donald Norcross | Democratic | |
| New Jersey | 2 | 133 | Frank LoBiondo | Republican | |
| New Jersey | 3 | 172 | Tom MacArthur | Republican | |
| New Jersey | 4 | 133 | Chris Smith | Republican | |
| New Jersey | 5 | 163 | Scott Garrett | Republican | |
| New Jersey | 6 | 201 | Frank Pallone | Democratic | |
| Continued on next page | | | | | |

Table 8 – continued from previous page

| State | District | N | Member | Party |
|----------------|-----------------|-----|------------------------|-----------------|
| New Jersey | 7 | 155 | Leonard Lance | Republican |
| New Jersey | 8 | 100 | Albio Sires | Democratic |
| New Jersey | $\frac{9}{9}$ | 134 | Bill Pascrell | Democratic |
| New Jersey | 10 | 131 | Donald Payne Jr. | Democratic |
| New Jersey | 11 | 172 | Rodney Frelinghuysen | Republican |
| New Jersey | 12 | 176 | Bonnie Watson Coleman | Democratic |
| New Mexico | 1 | 172 | Michelle Lujan Grisham | Democratic |
| New Mexico | 2 | 106 | Steve Pearce | Republican |
| New Mexico | - 3 | 105 | Ben Lujan | Democratic |
| New York | 1 | 128 | Lee Zeldin | Republican |
| New York | 2 | 138 | Peter King | Republican |
| New York | - 3 | 120 | Steve Israel | Democratic |
| New York | 4 | 145 | Kathleen Rice | Democratic |
| New York | 5 | 124 | Gregory Meeks | Democratic |
| New York | 6 | 121 | Grace Meng | Democratic |
| New York | $\frac{3}{7}$ | 135 | Nydia Velazquez | Democratic |
| New York | 8 | 157 | Hakeem Jeffries | Democratic |
| New York | 9 | 158 | Yvette Clarke | Democratic |
| New York | 10 | 281 | Jerrold Nadler | Democratic |
| New York | 10 | 168 | Daniel Donovan | Republican |
| New York | 12 | 293 | Carolyn Maloney | Democratic |
| New York | 13 | 182 | Charles Rangel | Democratic |
| New York | 14 | 100 | Joseph Crowley | Democratic |
| New York | 15 | 109 | Jose Serrano | Democratic |
| New York | 16 | 132 | Eliot Engel | Democratic |
| New York | 17 | 122 | Nita Lowey | Democratic |
| New York | 18 | 148 | Sean Patrick Maloney | Democratic |
| New York | 19 | 145 | Chris Gibson | Republican |
| New York | 20 | 170 | Paul Tonko | Democratic |
| New York | 21 | 149 | Elise Stefanik | Republican |
| New York | 22 | 158 | Richard Hanna | Republican |
| New York | $23^{}$ | 169 | Tom Reed | Republican |
| New York | 24 | 196 | John Katko | Republican |
| New York | $25^{$ | 181 | Louise Slaughter | Democratic |
| New York | 26 | 225 | Brian Higgins | Democratic |
| New York | $\frac{20}{27}$ | 166 | Chris Collins | Republican |
| North Carolina | 1 | 155 | G. K. Butterfield | Democratic |
| North Carolina | 2 | 141 | Renee Ellmers | Republican |
| North Carolina | 3 | 141 | Walter Jones | Republican |
| North Carolina | 4 | 173 | David Price | Democratic |
| North Carolina | 5 | 179 | Virginia Foxx | Republican |
| North Carolina | 6 | 182 | Mark Walker | Republican |
| | ~ | | | ed on next page |
| | | | e chitilitae | |

Table 8 – continued from previous page

| State | District | N | Member | Party |
|----------------|---------------------------------------|-------------------|---------------------------------|--------------------------|
| North Carolina | 7 | 135 | David Rouzer | Republican |
| North Carolina | 8 | $133 \\ 124$ | Richard Hudson | Republican |
| North Carolina | 8 9 | $124 \\ 151$ | Robert Pittenger | Republican |
| North Carolina | | | 0 | - |
| North Carolina | $\begin{array}{c} 10\\11 \end{array}$ | $\frac{160}{133}$ | Patrick McHenry Mark Meadows | Republican Republican |
| | | | | Republican |
| North Carolina | 12 | 152 | Alma Adams | Democratic |
| North Carolina | 13 | 178 | George Holding | Republican |
| North Dakota | 1 | 126 | Kevin Cramer | Republican |
| Ohio | 1 | 171 | Steve Chabot | Republican |
| Ohio | 2 | 164 | Brad Wenstrup | Republican |
| Ohio | 3 | 201 | Joyce Beatty | Democratic |
| Ohio | 4 | 159 | Jim Jordan | Republican |
| Ohio | 5 | 185 | Bob Latta | Republican |
| Ohio | $\frac{6}{7}$ | 158 | Bill Johnson | Republican |
| Ohio | 7 | 125 | Bob Gibbs | Republican |
| Ohio | 8 | 125 | Warren Davidson | Republican |
| Ohio | 9 | 209 | Marcy Kaptur | Democratic |
| Ohio | 10 | 164 | Mike Turner | Republican |
| Ohio | 11 | 197 | Marcia Fudge | Democratic |
| Ohio | 12 | 184 | Pat Tiberi | Republican |
| Ohio | 13 | 206 | Tim Ryan | Democratic |
| Ohio | 14 | 141 | David Joyce | Republican |
| Ohio | 15 | 137 | Steve Stivers | Republican |
| Ohio | 16 | 172 | Jim Renacci | Republican |
| Oklahoma | 1 | 141 | Jim Bridenstine | Republican |
| Oklahoma | 2 | 106 | Markwayne Mullin | n Republican |
| Oklahoma | 3 | 95 | Frank Lucas | Republican |
| Oklahoma | 4 | 137 | Tom Cole | Republican |
| Oklahoma | 5 | 145 | Steve Russell | Republican |
| Oregon | 1 | 181 | Suzanne Bonamic | i Democratic |
| Oregon | 2 | 173 | Greg Walden | Republican |
| Oregon | 3 | 245 | Earl Blumenauer | Democratic |
| Oregon | 4 | 226 | Peter DeFazio | Democratic |
| Oregon | 5 | 197 | Kurt Schrader | Democratic |
| Pennsylvania | 1 | 162 | Bob Brady | Democratic |
| Pennsylvania | 2 | 191 | - | |
| Pennsylvania | 3 | 189 | Mike Kelly | Republican |
| Pennsylvania | 4 | 175 | Scott Perry | Republican |
| Pennsylvania | 5 | 354 | Glenn Thompson | Republican |
| Pennsylvania | 6 | 187 | Ryan Costello | Republican |
| Pennsylvania | 7 | 143 | Pat Meehan | Republican |
| Pennsylvania | 8 | 174 | Mike Fitzpatrick | Republican |
| | - | | | Continued on next page |
| | | | | 1 - 0 - |

Table 8 – continued from previous page

| State | $\frac{\text{Table 8} - \text{co}}{\text{District}}$ | Ν | Member | Party |
|----------------|------------------------------------------------------|-----|-------------------|--------------------|
| Pennsylvania | 9 | 170 | Bill Shuster | Republican |
| Pennsylvania | 10 | 244 | Tom Marino | Republican |
| Pennsylvania | 11 | 196 | Lou Barletta | Republican |
| Pennsylvania | 12 | 183 | Keith Rothfus | Republican |
| Pennsylvania | 13 | 190 | Brendan F. Boyle | Democratic |
| Pennsylvania | 14 | 221 | Michael Doyle | Democratic |
| Pennsylvania | 15 | 180 | Charlie Dent | Republican |
| Pennsylvania | 16 | 171 | Joe Pitts | Republican |
| Pennsylvania | 17 | 219 | Matt Cartwright | Democratic |
| Pennsylvania | 18 | 175 | Timothy F. Murphy | Republican |
| Rhode Island | 1 | 104 | David Cicilline | Democratic |
| Rhode Island | 2 | 108 | Jim Langevin | Democratic |
| South Carolina | 1 | 129 | Mark Sanford | Republican |
| South Carolina | $\overline{2}$ | 124 | Joe Wilson | Republican |
| South Carolina | 3 | 113 | Jeff Duncan | Republican |
| South Carolina | 4 | 117 | Trey Gowdy | Republican |
| South Carolina | 5 | 128 | Mick Mulvaney | Republican |
| South Carolina | 6 | 128 | Jim Clyburn | Democratic |
| South Carolina | $\ddot{7}$ | 118 | Tom Rice | Republican |
| South Dakota | 1 | 167 | Kristi Noem | Republican |
| Tennessee | 1 | 137 | Phil Roe | Republican |
| Tennessee | 2 | 162 | Jimmy Duncan | Republican |
| Tennessee | 3 | 135 | Chuck Fleischmann | Republican |
| Tennessee | 4 | 129 | Scott DesJarlais | Republican |
| Tennessee | 5 | 156 | Jim Cooper | Democratic |
| Tennessee | 6 | 140 | Diane Black | Republican |
| Tennessee | 7 | 128 | Marsha Blackburn | Republican |
| Tennessee | 8 | 106 | Stephen Fincher | Republican |
| Tennessee | 9 | 122 | Steve Cohen | Democratic |
| Texas | 1 | 101 | Louie Gohmert | Republican |
| Texas | 2 | 136 | Ted Poe | Republican |
| Texas | 3 | 124 | Sam Johnson | Republican |
| Texas | 4 | 130 | John Ratcliffe | Republican |
| Texas | 5 | 118 | Jeb Hensarling | Republican |
| Texas | 6 | 128 | Joe Barton | Republican |
| Texas | 7 | 170 | John Culberson | Republican |
| Texas | 8 | 137 | Kevin Brady | Republican |
| Texas | 9 | 131 | Al Green | Democratic |
| Texas | 10 | 156 | Michael McCaul | Republican |
| Texas | 11 | 87 | Mike Conaway | Republican |
| Texas | 12 | 134 | Kay Granger | Republican |
| Texas | 13 | 79 | Mac Thornberry | Republican |
| | | | * | inued on next page |

Table 8 – continued from previous page

| State | District | Ν | Member | Party |
|------------|----------|-----|-----------------------|-------------------|
| Texas | 14 | 124 | Randy Weber | Republican |
| Texas | 15 | 84 | Ruben Hinojosa | Democratic |
| Texas | 16 | 134 | Beto O'Rourke | Democratic |
| Texas | 17 | 118 | Bill Flores | Republican |
| Texas | 18 | 118 | Sheila Jackson Lee | Democratic |
| Texas | 19 | 113 | Randy Neugebauer | Republican |
| Texas | 20 | 160 | Joaquin Castro | Democratic |
| Texas | 21 | 175 | Lamar S. Smith | Republican |
| Texas | 22 | 126 | Pete Olson | Republican |
| Texas | 23 | 88 | Will Hurd | Republican |
| Texas | 24 | 153 | Kenny Marchant | Republican |
| Texas | 25 | 131 | Roger Williams | Republican |
| Texas | 26 | 156 | Michael Burgess | Republican |
| Texas | 27 | 115 | Blake Farenthold | Republican |
| Texas | 28 | 82 | Henry Cuellar | Democratic |
| Texas | 29 | 82 | Gene Green | Democratic |
| Texas | 30 | 108 | Eddie Johnson | Democratic |
| Texas | 31 | 198 | John Carter | Republican |
| Texas | 32 | 166 | Pete Sessions | Republican |
| Texas | 33 | 71 | Marc Veasey | Democratic |
| Texas | 34 | 92 | Filemon Vela Jr. | Democratic |
| Texas | 35 | 143 | Lloyd Doggett | Democratic |
| Texas | 36 | 94 | Brian Babin | Republican |
| Utah | 1 | 125 | Rob Bishop | Republican |
| Utah | 2 | 153 | Chris Stewart | Republican |
| Utah | 3 | 121 | Jason Chaffetz | Republican |
| Utah | 4 | 132 | Mia Love | Republican |
| Vermont | 1 | 132 | Peter Welch | Democratic |
| Virginia | 1 | 199 | Rob Wittman | Republican |
| Virginia | 2 | 137 | Scott Rigell | Republican |
| Virginia | 3 | 229 | Robert Scott | Democratic |
| Virginia | 4 | 143 | Randy Forbes | Republican |
| Virginia | 5 | 142 | Robert Hurt | Republican |
| Virginia | 6 | 197 | Bob Goodlatte | Republican |
| Virginia | 7 | 201 | Dave Brat | Republican |
| Virginia | 8 | 191 | Don Beyer | Democratic |
| Virginia | 9 | 155 | Morgan Griffith | Republican |
| Virginia | 10 | 259 | Barbara Comstock | Republican |
| Virginia | 11 | 155 | Gerry Connolly | Democratic |
| Washington | 1 | 128 | Suzan DelBene | Democratic |
| Washington | 2 | 114 | Rick Larsen | Democratic |
| Washington | 3 | 172 | Jaime Herrera Beutler | Republican |
| 0 | | | | nued on next page |

Table 8 - continued from previous page

| State | District | Ν | Member | Party |
|---------------|----------|-----|------------------------|------------|
| Washington | 4 | 85 | Dan Newhouse | Republican |
| Washington | 5 | 172 | Cathy McMorris Rodgers | Republican |
| Washington | 6 | 173 | Derek Kilmer | Democratic |
| Washington | 7 | 187 | Jim McDermott | Democratic |
| Washington | 8 | 98 | Dave Reichert | Republican |
| Washington | 9 | 156 | Adam Smith | Democratic |
| Washington | 10 | 159 | Dennis Heck | Democratic |
| West Virginia | 1 | 135 | David McKinley | Republican |
| West Virginia | 2 | 146 | Alex Mooney | Republican |
| West Virginia | 3 | 148 | Evan Jenkins | Republican |
| Wisconsin | 1 | 162 | Paul Ryan | Republican |
| Wisconsin | 2 | 203 | Mark Pocan | Democratic |
| Wisconsin | 3 | 158 | Ron Kind | Democratic |
| Wisconsin | 4 | 163 | Gwen Moore | Democratic |
| Wisconsin | 5 | 161 | Jim Sensenbrenner | Republican |
| Wisconsin | 6 | 186 | Glenn Grothman | Republican |
| Wisconsin | 7 | 147 | Sean Duffy | Republican |
| Wisconsin | 8 | 174 | Reid Ribble | Republican |
| Wyoming | 1 | 99 | Cynthia Lummis | Republican |

Table 8 – continued from previous page

Table 9: United States House of Representatives, 116th Congress

| State | CD | Ν | Incumbent | Cand1 - Name, Party, an | d Vote | Cand2 - Name, Party, and | Vote | Cand3 - Name, Party, and V |
|------------|----------|------------------|---------------------------|--------------------------|----------------|----------------------------------|---------------------|----------------------------|
| Alabama | 1 | 105 | Bradley Byrne(R) | (-) | | Bradley Byrne(R) | | (-) |
| Alabama | 2 | 125 | Martha Roby(R) | Nathan Mathis(D) | 45.4 | Martha Roby(R) | 54.6 | (-) |
| Alabama | 3 | 107 | Mike Rogers(R) | Jesse Smith(D) | 32.9 | Mike Rogers(R) | 67.1 | (-) |
| labama | 4 | 94 | Robert Anderholt(R) | (-) | 0210 | Robert Anderholt(R) | 0111 | |
| Alabama | 5 | 123 | Mo Brooks(R) | Will Boyd, Jr.(D) | 33.2 | Mo Brooks(R) | 66.8 | (-) |
| Alabama | 6 | 104 | Gary Palmer(R) | David J. Putman(D) | 25.2 | Gary Palmer(R) | 74.8 | (-) |
| Alabama | 7 | 134 | Terri Sewell(D) | Terri Sewell(D) | 20.2 | (-) | 74.0 | (-) |
| Alaska | 1 | 115 | Don Young(\mathbf{R}) | Steve Lindbeck(D) | 36.5 | Don Young(R) | 50.5 | |
| Arizona | 1 | 111 | open | Tom O'Halleran(D) | 50.8 | Paul Babeu(R) | 43.5 | (-) |
| Arizona | 2 | 208 | Martha McSally(R) | Matt Heinz(D) | 43.3 | Martha McSally(R) | $\frac{43.5}{56.7}$ | (-) |
| Arizona | 3 | 136 | Raul Grijalva(D) | Raul Grijalva(D) | 40.0 | (-) | 50.7 | (-) |
| Arizona | 4 | 187 | Paul Gosar(R) | Mikel Weisser(D) | 28.5 | Paul Gosar(R) | 71.5 | |
| Arizona | 4 5 | 143 | Andy $Biggs(R)$ | Talia Fuentes(D) | 28.5 | Andy Biggs(R) | 63.1 | (-) |
| | | 143 | | | | | 61.6 | |
| Arizona | 6 7 | 198 | David Schweikert(R) | John W. Williamson(D) | $38.4 \\ 74.6$ | David Schweikert(\mathbf{R}) | | (-) |
| Arizona | • | | Ruben Gallego(D) | Ruben Gallego(D) | 74.0 | Eve Nunez(R) | 25.4 | (-) |
| Arizona | 8 | 194 | Trent Franks(R) | Joe DeVivo(D) | | Trent Franks(R) | 68.6 | (-) |
| Arizona | 9 | 199 | Kyrsten Sinema(D) | Kyrsten Sinema(D) | 61.1 | Dave Giles(R) | 38.9 | (-) |
| Arkansas | 1 | 129 | Rick Crawford(R) | Mark West(L) | 23.5 | Rick Crawford(R) | 76.5 | (-) |
| Arkansas | 2 | 139 | French Hill(R) | Dianne Curry(D) | 36.8 | French Hill(R) | 58.4 | (-) |
| Arkansas | 3 | 144 | Steve Womack(R) | Steve Isaacson(L) | 22.7 | Steve Womack(R) | 77.3 | (-) |
| Arkansas | 4 | 126 | Bruce Westerman(R) | Kerry Hicks(L) | 25.1 | Bruce Westerman(R) | 74.9 | (-) |
| California | 1 | 118 | Doug LaMalfa(R) | Jim Reed(D) | 40.5 | Doug LaMalfa(R) | 59.5 | (-) |
| California | 2 | 100 | Jared Huffman(D) | Jared Huffman(D) | 77.1 | Dale K. Mensing(R) | 22.9 | (-) |
| California | 3 | 126 | John Garamendi(D) | John Garamendi(D) | 58.2 | Eugene Cleek(R) | 41.8 | (-) |
| California | 4 | 120 | Tom McClintock(R) | Robert W. Derlet(D) | 37.2 | Tom McClintock(R) | 62.8 | (-) |
| California | 5 | 124 | Mike Thompson(D) | Mike Thompson(D) | 77.2 | Carlos Santamaria(R) | 22.8 | (-) |
| California | 6 | 135 | Doris Matsui(D) | Doris Matsui(D) | 75.2 | Robert (Bob) Evans(R) | 24.8 | (-) |
| California | 7 | 144 | Ami Bera(D) | Ami Bera(D) | 51.2 | Scott R. Jones(R) | 48.8 | (-) |
| California | 8 | 135 | Paul Cook(R) | Rita Ramirez(D) | 37.3 | Paul Cook(R) | 62.7 | (-) |
| California | 9 | 93 | Jerry McNerney(D) | Jerry McNerney(D) | 57.6 | Antonio C. "Tony" Amador(R) | 42.4 | (-) |
| California | 10 | 102 | Jeff Denham(R) | Michael Eggman(D) | 47.6 | Jeff Denham(R) | 52.4 | (-) |
| California | 11 | 131 | Mark DeSaulnier(D) | Mark DeSaulnier(D) | 71.8 | Roger Allen Petersen(R) | 28.2 | (-) |
| California | 12 | 163 | Nancy Pelosi(D) | Nancy Pelosi(D) | 81 | Preston Picus(I) | 19 | (-) |
| California | 13 | 108 | Barbara Lee(D) | Barbara Lee(D) | 90.7 | Sue $Caro(R)$ | 9.3 | (-) |
| California | 14 | 168 | Jackie Speier(D) | Jackie Speier(D) | 80.9 | Angel Cardenas(R) | 19.1 | (-) |
| California | 14 | 118 | Eric Swalwell(D) | Eric Swalwell(D) | 73.8 | Danny R. Turner(R) | 26.2 | (-) |
| California | 16 | 86 | Jim Costa(D) | Jim Costa(D) | 57.8 | | 42.2 | |
| | | | | | | Johnny M. Tacherra(R) | | (-) |
| California | 17 | 133 | Mike Honda(D) | Mike Honda(D) | 38.9 | Ro Khanna(D) | 61.1 | (-) |
| California | 18 | 115 | Anna Eshoo(D) | Anna Eshoo(D) | 71.2 | Richard B. Fox(R) | 28.8 | (-) |
| California | 19 | 130 | Zoe Lofgren(D) | Zoe Lofgren(D) | 74 | G. Burt Lancaster(R) | 26 | (-) |
| California | 20 | 75 | open | Jimmy Panetta(D) | 70.6 | Casey Lucius(R) | 29.4 | (-) |
| California | 21 | 65 | David Valadao(R) | Emilio Jesus Huerta(D) | 42 | David Valadao(R) | 58 | (-) |
| California | 22 | 77 | Devin Nunes(R) | Louie J. Campos(D) | 31.8 | Devin Nunes(R) | 68.2 | (-) |
| California | 23 | 121 | Kevin $McCarthy(R)$ | Wendy Reed(D) | 30 | Kevin McCarthy(R) | 70 | (-) |
| California | 24 | 117 | open | Salud Carbajal(D) | 53.2 | Justin Donald Fareed(R) | 46.8 | (-) |
| California | 25 | 125 | Steve Knight(R) | Bryan Caforio(D) | 45.8 | Steve Knight(R) | 54.2 | (-) |
| California | 26 | 88 | Julia Brownley(D) | Julia Brownley(D) | 59.9 | Rafael A. Dagnesses(R) | 40.1 | (-) |
| California | 27 | 129 | Judy Chu(D) | Judy Chu(D) | 66.5 | Jack Orswell(R) | 33.5 | (-) |
| California | 28 | 144 | Adam Schiff(D) | Adam Schiff(D) | 77.9 | Lenore Solis(R) | 22.1 | (-) |
| California | 29 | 71 | Tony Cardenas(D) | Tony Cardenas(D) | 75.2 | Richard Alarcon(D) | 24.8 | (-) |
| California | 30 | 132 | Brad Sherman(D) | Brad Sherman(D) | 72.4 | Mark Reed(R) | 27.6 | (-) |
| California | 31 | 104 | Pete Aguilar(D) | Pete Aguilar(D) | 55.7 | Paul Chabot(R) | 44.3 | (-) |
| California | 32 | 96 | Grace Napolitano(D) | Grace Napolitano(D) | 62.4 | Roger Hernandez(D) | 37.6 | (-) |
| California | 33 | 166 | Ted Lieu(D) | Ted Lieu(D) | 66.3 | Kenneth W. Wright(R) | 33.7 | (-) |
| California | 34 | 129 | Xavier Becerra(D) | Xavier Becerra(D) | 78.2 | Adrienne Nicole Edwards(D) | 21.8 | (-) |
| California | 34 35 | 89 | Norma Torres(D) | Norma Torres(D) | 78.2 | Tyler Fischella(\mathbf{R}) | 21.8 28.2 | |
| | | | | | | | | (-) |
| California | 36 | 129 | Raul Ruiz(D) | Raul Ruiz(D) | 61.4 | Jeff Stone(R) | 38.6 | (-) |
| California | 37 | 137 | Karen Bass(D) | Karen Bass(D) | 82 | Chris Blake Wiggins(D) | 18 | (-) |
| California | 38 | 101 | Linda Sanchez(D) | Linda Sanchez(D) | 69.7 | Ryan Downing(R) | 30.3 | (-) |
| California | 39 | 104 | Edward Royce(R) | Brett Murdock(D) | 42.3 | Edward Royce(R) | 57.7 | (-) |
| California | 40 | $\frac{76}{101}$ | Lucille Roybal-Allard(D) | Lucille Roybal-Allard(D) | 71.9 | Roman Gabriel Gonzalez(I) | 28.1 | (-) |
| California | 41 | | Mark Takano(D) | Mark Takano(D) | 64.4 | Doug Shepherd(R) | 35.6 | (-) |

| State | CD | Ν | Incumbent | Cand1 - Name, Party, and | Vote | Cand2 - Name, Party, and | Vote | Cand3 - Name, Pa | rty, and V |
|----------------------|----------|-----------|-----------------------------|------------------------------|--------------|------------------------------|------|----------------------|------------|
| California | 42 | 111 | Ken Calvert(R) | Tim Sheridan(D) | 41 | Ken Calvert(R) | 59 | (-) | |
| California | 43 | 128 | Maxine Waters(D) | Maxine Waters(D) | 75.6 | Omar Navarro(R) | 24.4 | (-) | |
| California | 44 | 75 | open | Nanette Diaz Barragan(D) | 51.1 | Isadore Hall, III(D) | 48.9 | (-) | |
| California | 45 | 122 | Mimi Walters(R) | Ron Varasteh(D) | 41 | Mimi Walters(R) | 59 | (-) | |
| California | 46 | 67 | open | Lou Correa(D) | 69.9 | Bao Nguyen(D) | 30.1 | (-) | |
| California | 47 | 127 | Alan Lowenthal(D) | Alan Lowenthal(D) | 62.5 | Andy Whallon(R) | 37.5 | (-) | |
| California | 48 | 95 | Dana Rohrabacher(R) | Suzanne Savary(D) | 41.5 | Dana Rohrabacher(R) | 58.5 | (-) | |
| California | 49 | 90 | Darrell Issa(R) | Doug Applegate(D) | 49 | Darrell Issa(R) | 51 | (-) | |
| California | 49 50 | 30 115 | Duncan Hunter(R) | Patrick Mallov(D) | 49 36.1 | Duncan Hunter(R) | 63.9 | (-) | |
| California | 51 | 104 | Juan Vargas(D) | Juan Vargas(D) | 71.9 | | 28.1 | | |
| | | | | | | Juan M. Hidalgo, Jr.(R) | | (-) | |
| California | 52 | 142 | Scott Peters(D) | Scott Peters(D) | 56.4 | Denise Gitsham(R) | 43.6 | (-) | |
| California | 53 | 120 | Susan Davis(D) | Susan Davis(D) | 66.1 | James Veltmeyer(R) | 33.9 | (-) | |
| Colorado | 1 | 146 | Diana DeGette(D) | Diana DeGette(D) | 67.8 | Charles "Casper" Stockham(R) | 28.4 | (-) | |
| Colorado | 2 | 137 | Jared Polis(D) | Jared Polis(D) | 56.8 | Nicholas Morse(R) | 37.4 | (-) | |
| Colorado | 3 | 129 | Scott Tipton (R) | Gail Schwartz(D) | 40.6 | Scott Tipton(R) | 54.6 | (-) | |
| Colorado | 4 | 121 | Ken Buck(R) | Bob Seay(D) | 31.5 | Ken Buck(R) | 63.8 | (-) | |
| Colorado | 5 | 185 | Doug Lamborn(R) | Misty Plowright(D) | 30.8 | Doug Lamborn(R) | 62.4 | (-) | |
| Colorado | 6 | 136 | Mike Coffman(R) | Morgan Carroll(D) | 42.4 | Mike Coffman(R) | 51.3 | (-) | |
| Colorado | 7 | 168 | Ed Perlmutter(D) | Ed Perlmutter(D) | 55.2 | George Athanasopoulos(R) | 40 | (-) | |
| Connecticut | 1 | 123 | John Larson(D) | John Larson(D) | 63.6 | Matthew Corey(R) | 34.3 | (-) | |
| Connecticut | 2 | 159 | Joe Courtney(D) | Joe Courtney(D) | 63 | Daria Novak(R) | 33.9 | (-) | |
| Connecticut | 3 | 160 | Rosa DeLauro(D) | Rosa DeLauro(D) | 68.7 | Angel Cadena(R) | 31.3 | (-) | |
| Connecticut | 4 | 123 | Jim Himes(D) | Jim Himes(D) | 60.1 | John Shaban(R) | 39.9 | (-) | |
| Connecticut | 5 | 167 | Elizabeth Esty(D) | Elizabeth Esty(D) | 57.9 | Clay Cope(R) | 42.1 | (-) | |
| Delaware | 1 | 267 | Hans Reigle(R) | Lisa Blunt Rochester(D) | 55.5 | Hans Reigle(R) | 41 | (-) | |
| District of Columbia | 1 | 192 | Martin Moulton(L) | Eleanor Holmes Norton(D) | 84.8 | Martin Moulton(L) | 5.9 | (-) | |
| Florida | 1 | 192 | open | Steven Specht(D) | 30.9 | Matt Gaetz(R) | 69.1 | (-) | |
| Florida | 2 | 180 | | Walter Dartland(D) | 29.9 | Neal Patrick Dunn(R) | 67.3 | (-) Rob Lapham(L) | 2.7 |
| | | | open | | | | | | 2.1 |
| Florida | 3 | 198 | Ted Yoho(R) | Kenneth "Ken" McGurn(D) | 39.7 | Ted Yoho(R) | 56.6 | (-) | |
| Florida | 4 | 177 | open | David E. Bruderly(D) | 27.6 | John Rutherford(R) | 70.2 | (-) | |
| Florida | 5 | 175 | open | Alfred Lawson, Jr.(D) | 64.2 | Glo Smith(R) | 35.8 | (-) | |
| Florida | 6 | 203 | Ron DeSantis(R) | William (Bill) McCullough(D) | 41.4 | Ron DeSantis(R) | 58.6 | (-) | |
| Florida | 7 | 222 | John Mica(R) | Stephanie Murphy(D) | 51.5 | John Mica(R) | 48.5 | (-) | |
| Florida | 8 | 189 | Bill Posey(R) | Corry Westbrook(D) | 32.5 | Bill Posey(R) | 63.1 | (-) | |
| Florida | 9 | 188 | open | Darren Soto(D) | 57.5 | Wayne Liebnitzky (R) | 42.5 | (-) | |
| Florida | 10 | 195 | open | Val Demings(D) | 64.9 | Thuy Lowe(R) | 35.1 | (-) | |
| Florida | 11 | 272 | Daniel Webster(R) | Dave Koller(D) | 31.6 | Daniel Webster(R) | 65.4 | (-) | |
| Florida | 12 | 253 | Gus Bilirakis(R) | Robert Matthew Tager(D) | 31.4 | Gus Bilirakis(R) | 68.6 | (-) | |
| Florida | 13 | 220 | David Jolly(R) | Charlie Crist(D) | 51.9 | David Jolly(R) | 48.1 | (-) | |
| Florida | 14 | 199 | Kathy Castor(D) | Kathy Castor(D) | 61.8 | Christine Quinn(R) | 38.2 | (-) | |
| Florida | 15 | 184 | Dennis A. Ross(R) | Jim Lange(D) | 42.5 | Dennis A. Ross(R) | 57.5 | (-) | |
| Florida | 16 | 170 | Vern Buchanan(R) | Jan Schneider(D) | 40.2 | Vern Buchanan(R) | 59.8 | (-) | |
| Florida | 17 | 165 | Tom Rooney(R) | April Freeman(D) | 34.2 | Tom Rooney(R) | 61.8 | (-) | |
| Florida | 18 | 168 | open | Randy Perkins(D) | 43 | Brian Mast(R) | 53.6 | (-) | |
| Florida | 19 | 161 | open | Robert M. Neeld(D) | 34.1 | Francis Rooney(R) | 65.9 | (-) | |
| Florida | 20 | 147 | Alcee L. Hastings(D) | Alcee L. Hastings(D) | 80.3 | Gary Stein(R) | 19.7 | (-) | |
| Florida | 20 | 140 | Lois Frankel(D) | Lois Frankel(D) | 62.7 | Paul Spain(R) | 35.2 | (-) | |
| Florida | 21 22 | 140 | Ted Deutch(D) | Ted Deutch(D) | 58.9 | Andrea Leigh McGee(R) | 41.1 | (-) | |
| | | | | | | | | | |
| Florida | 23 | 145 | Debbie Wasserman Schultz(D) | Debbie Wasserman Schultz(D) | 56.7 | Joseph "Joe" Kaufman(R) | 40.5 | (-) | |
| Florida | 24 | 181 | Frederica S. Wilson(D) | Frederica S. Wilson(D) | 0 - 6 | (-) | | (-) | |
| Florida | 25 | 130 | Mario Diaz-Balart(R) | Alina Valdes(D) | 37.6 | Mario Diaz-Balart(R) | 62.4 | (-) | |
| Florida | 26 | 176 | Carlos Curbelo(R) | Joe Garcia(D) | 41.2 | Carlos Curbelo(R) | 53 | (-) | |
| Florida | 27 | 183 | Ileana Ros-Lehtinen(R) | Scott Fuhrman(D) | 45.1 | Ileana Ros-Lehtinen(R) | 54.9 | (-) | |
| Georgia | 1 | 128 | Earl "Buddy" Carter(R) | (-) | | Earl "Buddy" Carter(R) | | (-) | |
| Georgia | 2 | 116 | Sanford Bishop(D) | Sanford Bishop(D) | 61 | Greg Duke(R) | 39 | (-) | |
| Georgia | 3 | 138 | Drew Ferguson(R) | Angela Pendley(D) | 31.6 | Drew Ferguson(R) | 68.4 | (-) | |
| Georgia | 4 | 207 | open | Hank Johnson(D) | 75.6 | Victor Armendariz(R) | 24.4 | (-) | |
| Georgia | 5 | 187 | John Lewis(D) | John Lewis(D) | 84.6 | Douglas Bell(R) | 15.4 | (-) | |
| Georgia | 6 | 141 | Tom Price(R) | Rodney Stooksbury(D) | 38.4 | Tom Price(R) | 61.6 | (-) | |
| Georgia | 7 | 146 | Rob Woodall(R) | Rashid Malik(D) | 39.5 | Rob Woodall(R) | 60.5 | (-) | |
| | 8 | 113 | | | 39.5 | | 67.7 | | |
| Georgia | | | Austin Scott(R) | James Neal Harris(D) | 32.3 | Austin Scott(R) | 01.1 | (-) | |
| Georgia | 9 | 134 | Doug Collins(R) | (-) | | Doug Collins(R) | | (-) | |
| Georgia | 10 | 142 | Jody Hice(R) | (-) | _ | Jody Hice(R) | | (-) | |
| Georgia | 11 | 178 | Barry Loudermilk(R) | Don Wilson(D) | 32.5 | Barry Loudermilk(R) | 67.5 | (-) | |

| State | CD | Ν | Incumbent | Cand1 - Name, Party, and V | | Cand2 - Name, Party, and | | Cand3 - Name, Party | , and V |
|-----------|----|--------------|------------------------|-------------------------------|------|-------------------------------|---------------------|------------------------|-----------|
| Georgia | 12 | 135 | Rick Allen(R) | Tricia Carpenter McCracken(D) | 38.4 | Rick Allen(R) | 61.6 | (-) | |
| Jeorgia | 13 | 177 | David Scott(D) | David Scott(D) | | (-) | | (-) | |
| leorgia | 14 | 120 | Tom Graves(R) | (-) | | Tom Graves(R) | | (-) | |
| Iawaii | 1 | 123 | open | Colleen Wakako Hanabusa(D) | 71.9 | Shirlene D. (Shiri) Ostrov(R) | 22.7 | (-) | |
| Iawaii | 2 | 77 | Tulsi Gabbard(D) | Tulsi Gabbard(D) | 81.1 | Angela Aulani Kaaihue(R) | 18.9 | | |
| | | | | | | | | (-) | |
| daho | 1 | 196 | Raul Labrador(R) | James Piotrowski(D) | 32 | Raul Labrador(R) | 68 | (-) | |
| daho | 2 | 130 | Mike Simpson(R) | Jennifer Martinez(D) | 29.3 | Mike Simpson(R) | 63 | (-) | |
| llinois | 1 | 177 | Bobby Rush(D) | Bobby Rush(D) | 73.4 | August (O'Neill) Deuser(R) | 26.6 | (-) | |
| llinois | 2 | 204 | Robin Kelly(D) | Robin Kelly(D) | 79.6 | John F. Morrow(R) | 20.4 | (-) | |
| llinois | 3 | 128 | Daniel Lipinski(D) | Daniel Lipinski(D) | | (-) | | (-) | |
| llinois | 4 | 115 | Luis Gutierrez(D) | Luis Gutierrez(D) | | (-) | | (-) | |
| Illinois | 5 | 149 | Mike Quigley(D) | Mike Quigley(D) | 67.6 | Vince Kolber(R) | 27.8 | Rob Sherman(G) | 4.6 |
| | | | | | | | | | 4.0 |
| Illinois | 6 | 157 | Peter Roskam(R) | Amanda Howland(D) | 40.5 | Peter Roskam(R) | 59.5 | (-) | |
| llinois | 7 | 158 | Danny K. Davis(D) | Danny K. Davis(D) | 84 | Jeffrey A. Leef(R) | 16 | (-) | |
| llinois | 8 | 151 | open | Raja Krishnamoorthi(D) | 58.1 | Peter "Pete" DiCianni(R) | 41.9 | (-) | |
| llinois | 9 | 197 | Janice Schakowsky(D) | Janice Schakowsky(D) | 65.8 | Joan McCarthy Lasonde(R) | 34.2 | (-) | |
| llinois | 10 | 137 | Robert Dold(R) | Brad Schneider(D) | 52.5 | Robert Dold(R) | 47.5 | (-) | |
| llinois | 11 | 143 | Bill Foster(D) | Bill Foster(D) | 59.9 | Tonia Khouri(R) | 40.1 | (-) | |
| llinois | 12 | 107 | Mike Bost(R) | Charles "C.J." Baricevic(D) | 39.7 | Mike Bost(R) | 54.3 | (-) | |
| llinois | 12 | 152 | Rodney Davis(R) | Mark D. Wicklund(D) | 40.3 | Rodney Davis(R) | 54.3 59.7 | | |
| | | | | | | | | (-) | |
| llinois | 14 | 153 | Randy Hultgren(R) | Jim Walz(D) | 40.4 | Randy Hultgren(R) | 59.6 | (-) | |
| llinois | 15 | 96 | John Shimkus(R) | (-) | | John Shimkus(R) | | (-) | |
| llinois | 16 | 132 | Adam Kinzinger(R) | Joseph Schreiner(L) | | Adam Kinzinger(R) | 99.9 | (-) | |
| Illinois | 17 | 153 | Cheri Bustos(D) | Cheri Bustos(D) | 60.1 | Patrick Harlan(R) | 39.9 | (-) | |
| llinois | 18 | 125 | Darin LaHood(R) | Junius Rodriguez(D) | 27.8 | Darin LaHood(R) | 72.2 | (-) | |
| ndiana | 10 | 179 | Peter Visclosky(D) | Peter Visclosky(D) | 81.5 | John Meyer(R) | 12.2 | | |
| | - | | | | | | 50.0 | (-) | |
| Indiana | 2 | 157 | Jackie Walorski(R) | Lynn C. Coleman(D) | 36.9 | Jackie Walorski(R) | 59.3 | (-) | |
| Indiana | 3 | 143 | open | Tommy A. Schrader(D) | 23 | James Banks(R) | 70.1 | (-) | |
| Indiana | 4 | 140 | Todd Rokita(R) | John Dale(D) | 30.5 | Todd Rokita(R) | 64.6 | (-) | |
| ndiana | 5 | 162 | Susan Brooks(R) | Angela Demaree(D) | 34.3 | Susan Brooks(R) | 61.5 | (-) | |
| ndiana | 6 | 147 | Luke Messer(R) | Barry Welsh(D) | 26.7 | Luke Messer(R) | 69.1 | (-) | |
| Indiana | 7 | 174 | Andre Carson(D) | Andre Carson(D) | 60 | Catherine (Cat) Ping(R) | 35.7 | (-) | |
| | 8 | 133 | Larry Bucshon(R) | Ron Drake(D) | 31.6 | Larry Bucshon(R) | 63.7 | (-) | |
| ndiana | - | | | | | | | | |
| Indiana | 9 | 162 | open | Shelli Yoder(D) | 40.5 | Trey Hollingsworth(R) | 54.1 | (-) | |
| lowa | 1 | 195 | Rod Blum(R) | Monica Vernon(D) | 46.1 | Rod Blum(R) | 53.9 | (-) | |
| owa | 2 | 162 | Dave Loebsack(D) | Dave Loebsack(D) | 53.7 | Christopher Peters(R) | 46.3 | (-) | |
| lowa | 3 | 157 | David Young(R) | Jim Mowrer(D) | 39.8 | David Young(R) | 53.5 | (-) | |
| [owa | 4 | 174 | Steve King(R) | Kim Weaver(D) | 38.6 | Steve King(R) | 61.4 | (-) | |
| Kansas | 1 | 121 | open | Kerry Burt(L) | 7.3 | Roger Marshall(R) | 66.2 | (-) | |
| | - | | | | | | | | |
| Kansas | 2 | 161 | Lynn Jenkins(R) | Britani Potter(D) | 32.5 | Lynn Jenkins(R) | 61.1 | (-) | |
| Kansas | 3 | 134 | Kevin Yoder(R) | Jay Sidie(D) | 40.6 | Kevin $Yoder(R)$ | 51.3 | (-) | |
| Kansas | 4 | 125 | Mike Pompeo(R) | Daniel B. Giroux(D) | 29.4 | Mike Pompeo(R) | 61 | (-) | |
| Kentucky | 1 | 134 | open | Samuel L. Gaskins(D) | 27.4 | James R. Comer(R) | 72.6 | (-) | |
| Kentucky | 2 | 152 | Brett Guthrie(R) | (-) | | Brett Guthrie(R) | | (-) | |
| Kentucky | 3 | 148 | John Yarmuth(D) | John Yarmuth(D) | 63.5 | Harold Bratcher(R) | 36.5 | (-) | |
| | | $148 \\ 162$ | Thomas $Massie(R)$ | Calvin Sidle(D) | 28.7 | Thomas $Massie(R)$ | $\frac{30.3}{71.3}$ | (-) | |
| Kentucky | 4 | | | | 20.1 | | (1.3 | (-) | |
| Kentucky | 5 | 156 | Hal Rogers(R) | (-) | | Hal Rogers(R) | | (-) | |
| Kentucky | 6 | 181 | Andy Barr(R) | Nancy Jo Kemper(D) | 38.9 | Andy Barr(R) | 61.1 | (-) | |
| Louisiana | 1 | 137 | Steve Scalise(R) | Lee Ann Dugas(D) | 12.8 | Steve Scalise(R) | 74.6 | Danil Ezekiel Faust(D) | 3.9 |
| Louisiana | 2 | 112 | Cedric Richmond(D) | Cedric Richmond(D) | 69.8 | Kip Holden(D) | 20.1 | Kenneth Cutno(D) | 10.1 |
| Louisiana | 3 | 123 | open | Dorian Phibian(D) | 8.9 | Greg Ellison(R) | 7.8 | Larry Rader(D) | 8.7 |
| Louisiana | 4 | 92 | open | Marshall Jones(D) | 28.2 | Trey Baucum(R) | 17.6 | Elbert Guillory(R) | 7.3 |
| | | | | | 20.2 | | 11.0 | | 1.5 |
| ouisiana | 5 | 97 | Ralph Abraham(R) | Ralph Abraham(R) | | Bily Burkette(R) | | (-) | |
| Louisiana | 6 | 128 | Garret Graves(R) | Richard Lieberman(D) | 14.9 | Garret Graves(R) | 62.7 | Jermaine Sampson(D) | 9 |
| Maine | 1 | 164 | Chellie Pingree(D) | Chellie Pingree(D) | 57.9 | Mark I. Holbrook(R) | 42.1 | (-) | |
| Maine | 2 | 165 | Bruce Poliquin(R) | Emily Ann Cain(D) | 45.1 | Bruce Poliquin(R) | 54.9 | (-) | |
| Maryland | 1 | 118 | Andy Harris(R) | Joe Werner(D) | 28 | Andy Harris(R) | 67.8 | (-) | |
| Maryland | 2 | 169 | Dutch Ruppersberger(D) | Dutch Ruppersberger(D) | 62.2 | Pat McDonough(R) | 33.3 | | |
| | | | | | | | | (-) | |
| Maryland | 3 | 167 | John Sarbanes(D) | John Sarbanes(D) | 62.8 | Mark Plaster(R) | 34.5 | (-) | |
| Maryland | 4 | 130 | George E. McDermott(R) | Anthony G. Brown(D) | 74.1 | George E. McDermott(R) | 21.6 | (-) | |
| Maryland | 5 | 159 | Steny Hoyer(D) | Steny Hoyer(D) | 67.3 | Mark Arness(R) | 20.1 | (-) | |
| Maryland | 6 | 156 | John Delaney(D) | John Delaney(D) | 55.4 | Amie Hoeber(R) | 40.9 | (-) | |
| Maryland | 7 | 141 | Elijah Cummings(D) | Elijah Cummings(D) | 75.1 | Corrogan R. Vaughn(R) | 21.9 | (-) | |
| | • | | | | | | | | |
| Iaryland | 8 | 160 | open | Jamie Raskin(D) | 59.3 | Dan Cox(R) | 35.6 | (-) | |

| State | $^{\rm CD}$ | N | Incumbent | Cand1 - Name, Party, and | Vote | Cand2 - Name, Party, ar | id Vote | Cand3 - Name, Party, and V |
|---------------|-------------|--------------|-------------------------|-----------------------------|-------|-------------------------|---------|----------------------------|
| Massachusetts | 1 | 160 | Richard Neal(D) | Richard Neal(D) | 73.4 | Thomas Simmons(L) | 8.6 | (-) |
| Iassachusetts | 2 | 171 | Jim McGovern(D) | Jim McGovern(D) | | (-) | | (-) |
| assachusetts | 3 | 153 | Niki Tsongas(D) | Niki Tsongas(D) | 68.7 | Ann Wofford(R) | 31.3 | (-) |
| assachusetts | 4 | 143 | Joseph Kennedy III(D) | Joseph Kennedy III(D) | 70 | David Rosa(R) | 30 | (-) |
| assachusetts | 5 | 183 | Katherine Clark(D) | Katherine Clark(D) | 10 | () | 50 | (-) |
| | | | | | | (-) | | (-) |
| assachusetts | 6 | 163 | Seth Moulton(D) | Seth Moulton(D) | | (-) | | (-) |
| assachusetts | 7 | 184 | Michael Capuano(D) | Michael Capuano(D) | | (-) | | (-) |
| assachusetts | 8 | 144 | Stephen F. Lynch(D) | Stephen F. Lynch(D) | 72.4 | William Burke(R) | 27.6 | (-) |
| lassachusetts | 9 | 141 | William Keating(D) | William Keating(D) | 55.7 | Mark Alliegro(R) | 33.8 | (-) |
| lichigan | 1 | 167 | open | Lon Johnson(D) | 39.7 | Jack Bergman(R) | 55.3 | (-) |
| lichigan | 2 | 147 | Bill Huizenga(R) | Dennis B. Murphy(D) | 32.4 | Bill Huizenga(R) | 62.7 | (-) |
| lichigan | 3 | 155 | Justin Amash(R) | Douglas $Smith(D)$ | 37.5 | Justin Amash(R) | 59.4 | (-) |
| | | | | | | | | |
| ichigan | 4 | 167 | John Moolenaar(R) | Leonard Schwartz(L) | 2.7 | John Moolenaar(R) | 37.4 | (-) |
| lichigan | 5 | 132 | Dan Kildee(D) | Dan Kildee(D) | 32.1 | Allen Hardwick(R) | 61.6 | (-) |
| lichigan | 6 | 142 | Fred Upton(R) | Paul Clements(D) | 61.2 | Fred Upton(R) | 35.1 | (-) |
| lichigan | 7 | 136 | Tim Walberg(R) | Gretchen D. Driskell(D) | 36.4 | Tim Walberg(R) | 58.6 | (-) |
| lichigan | 8 | 151 | Mike Bishop(R) | Suzanna Shkreli(D) | 40.1 | Mike Bishop(R) | 55 | (-) |
| lichigan | 9 | 174 | Sander Levin(D) | Sander Levin(D) | 39.2 | Christopher R. Morse(R) | 56 | (-) |
| fichigan | 10 | 141 | Paul Mitchell(R) | Frank Accavitti Jr.(D) | 32.3 | Paul Mitchell(R) | 63 | (-) |
| | | | | | | | | |
| lichigan | 11 | 134 | David A. Trott(R) | Anil Kumar(D) | 40.2 | David A. Trott(R) | 52.9 | (-) |
| lichigan | 12 | 168 | Debbie Dingell(D) | Debbie Dingell(D) | 64.4 | Jeff Jones(R) | 29.2 | (-) |
| fichigan | 13 | 153 | John Conyers Jr.(D) | John Conyers Jr.(D) | 77 | Jeff Gorman(R) | 15.8 | (-) |
| lichigan | 14 | 143 | Brenda Lawrence(D) | Brenda Lawrence(D) | 78.5 | Howard Klausner(R) | 18.7 | (-) |
| finnesota | 1 | 118 | Tim Walz(D) | Tim Walz(D) | 50.4 | Jim Hagedorn(R) | 49.6 | (-) |
| Innesota | 2 | 130 | open | Angie Craig(D) | 45.2 | Jason Lewis(R) | 47 | (-) |
| | 3 | 151 | | Terri E. Bonoff(D) | 43.1 | | | |
| /innesota | | | Erik Paulsen(R) | | | Erik Paulsen(R) | 56.9 | (-) |
| Iinnesota | 4 | 140 | Betty McCollum(D) | Betty McCollum(D) | 57.8 | Greg Ryan(R) | 34.5 | (-) |
| finnesota | 5 | 172 | Keith Ellison(D) | Keith Ellison(D) | 69.2 | Frank Neslon Drake(R) | 22.3 | (-) |
| Iinnesota | 6 | 126 | Tom Emmer(R) | David Snyder(D) | 34.3 | Tom Emmer(R) | 65.7 | (-) |
| finnesota | 7 | 118 | Collin Peterson(D) | Collin Peterson(D) | 52.5 | Dave Hughes(R) | 47.5 | (-) |
| Iinnesota | 8 | 128 | Rick Nolan(D) | Rick Nolan(D) | 50.3 | Stewart Mills(R) | 49.7 | (-) |
| lississippi | 1 | 89 | Trent Kelly(R) | Jacob Owens(D) | 27.8 | Trent Kelly(R) | 68.8 | (-) |
| 11 | 2 | | | | 66.8 | | | |
| Iississippi | | 115 | Bennie Thompson(D) | Bennie Thompson(D) | | John Bouie II(R) | 29.4 | (-) |
| Iississippi | 3 | 98 | Gregg Harper(R) | Dennis Quinn(D) | 30.3 | Gregg Harper(R) | 66.3 | (-) |
| Iississippi | 4 | 107 | Steven Palazzo(R) | Mark Gladney(D) | 27.7 | Steven Palazzo(R) | 65.2 | (-) |
| Iissouri | 1 | 174 | William Lacy Clay(D) | William Lacy Clay(D) | 75.5 | Steven G. Bailey(R) | 20 | (-) |
| lissouri | 2 | 183 | Ann Wagner(R) | Bill Otto(D) | 37.6 | Ann Wagner(R) | 58.6 | (-) |
| Iissouri | 3 | 143 | Blaine Luetkemeyer(R) | Kevin Miller(D) | 27.9 | Blaine Luetkemeyer(R) | 67.8 | (-) |
| fissouri | 4 | 151 | Vicky Hartzler(R) | Gordon Christensen(D) | 27.8 | Vicky Hartzler(R) | 67.8 | |
| | | | | | | | | (-) |
| fissouri | 5 | 193 | Emanuel Cleaver II(D) | Emanuel Cleaver II(D) | 58.4 | Jacob Turk(R) | 38.5 | (-) |
| fissouri | 6 | 154 | Sam Graves(R) | David M. Blackwell(D) | 28.3 | Sam Graves(R) | 68.1 | (-) |
| Iissouri | 7 | 170 | Billy Long(R) | Genevieve (Gen) Williams(D) | 27.4 | Billy Long(R) | 67.6 | (-) |
| Iissouri | 8 | 141 | Jason Smith(R) | Dave Cowell(D) | 22.7 | Jason Smith(R) | 74.4 | (-) |
| Iontana | 1 | 191 | Ryan Zinke(R) | Denise Juneau(D) | 40.5 | Ryan Zinke(R) | 56.3 | (-) |
| lebraska | 1 | 136 | Jeff Fortenberry(R) | Daniel M. Wik(D) | 30.4 | Jeff Fortenberry(R) | 69.6 | (-) |
| lebraska | 2 | $130 \\ 147$ | Brad Ashford(D) | Brad Ashford(D) | 47.3 | Don $Bacon(R)$ | 49.4 | (-) |
| | | | | | 41.0 | | 49.4 | |
| lebraska | 3 | 87 | Adrian Smith(R) | (-) | a · - | Adrian Smith(R) | | (-) |
| levada | 1 | 152 | Dina Titus(D) | Dina Titus(D) | 61.8 | Mary Perry(R) | 28.8 | (-) |
| levada | 2 | 149 | Mark Amodei(R) | H.D. "Chip" Evans(D) | 36.9 | Mark Amodei(R) | 58.3 | (-) |
| levada | 3 | 210 | Danny Tarkanian(R) | Jacky Rosen(D) | 47.2 | Danny Tarkanian(R) | 46 | (-) |
| evada | 4 | 184 | Cresent Hardy(R) | Ruben Kihuen(D) | 48.5 | Cresent Hardy(R) | 44.5 | (-) |
| lew Hampshire | 1 | 195 | Frank Guinta(R) | Carol Shea-Porter(D) | 44.2 | Frank Guinta(R) | 42.9 | (-) |
| | 2 | 176 | Annie Kuster(D) | Annie Kuster(D) | 44.2 | Jim Lawrence(R) | 42.9 | |
| ew Hampshire | | | | | | | | (-) |
| lew Jersey | 1 | 161 | Donald Norcross(D) | Donald Norcross(D) | 59.8 | Bob Patterson(R) | 36.9 | (-) |
| ew Jersey | 2 | 133 | Frank $LoBiondo(R)$ | David H. Cole(D) | 37.1 | Frank LoBiondo(R) | 59.4 | (-) |
| ew Jersey | 3 | 172 | Tom MacArthur(R) | Fredrick John Lavergne(D) | 38.6 | Tom MacArthur(R) | 59.5 | (-) |
| ew Jersev | 4 | 133 | Christopher H. Smith(R) | Lorna Phillipson(D) | 33.5 | Christopher H. Smith(R) | 63.7 | (-) |
| lew Jersey | 5 | 163 | Scott Garrett(R) | Joshua S. Gottheimer(D) | 50.5 | Scott Garrett(R) | 47.2 | <u>(</u> -) |
| U | | | | | | | | |
| ew Jersey | 6 | 201 | Frank Pallone(D) | Frank Pallone(D) | 63 | Brent Sonnek-Schmelz(R) | 35.7 | (-) |
| ew Jersey | 7 | 155 | Leonard Lance(R) | Peter Jacob(D) | 43 | Leonard Lance(R) | 54.2 | (-) |
| ew Jersey | 8 | 100 | Albio Sires(D) | Albio Sires(D) | 76.9 | Agha Khan(R) | 18.6 | (-) |
| ew Jersey | 9 | 134 | Bill Pascrell(D) | Bill Pascrell(D) | 69.6 | Hector L. Castillo(R) | 28.1 | (-) |
| lew Jersey | 10 | 131 | Donald Payne Jr.(D) | Donald Payne Jr.(D) | 85.6 | David H. Pinckney(R) | 12 | (-) |
| ew Jersey | 11 | 172 | Rodney Frelinghuysen(R) | Joseph M. Wenzel(D) | 38.7 | Rodney Frelinghuysen(R) | 58.2 | (-) |
| w Jersey | 11 | 114 | nouncy riemignuysell(n) | Joseph M. Wenzei(D) | 30.7 | nouncy riemgnuysen(h) | 30.2 | (-) |

| State | CD | Ν | Incumbent | Cand1 - Name, Party, and | d Vote | Cand2 - Name, Party, and | nd Vote | Cand3 - Name, Part | y, and V |
|----------------|---------|--------------|---------------------------|------------------------------|----------------|------------------------------|---------|-----------------------|----------|
| New Jersey | 12 | 176 | Bonnie Watson Coleman(D) | Bonnie Watson Coleman(D) | 62.6 | Steven J. Uccio(R) | 32.3 | (-) | |
| New Mexico | 1 | 172 | Michelle Lujan Grisham(D) | Michelle Lujan Grisham(D) | 65.1 | Richard Gregory Priem(R) | 34.9 | (-) | |
| New Mexico | 2 | 106 | Steve Pearce(R) | Merrie Lee Soules(D) | 37.2 | Steve Pearce(R) | 62.8 | (-) | |
| New Mexico | 3 | 105 | Ben Ray Lujan(D) | Ben Ray Lujan(D) | 62.5 | Michael H. Romero(R) | 37.5 | (-) | |
| New York | 1 | 128 | Lee Zeldin(R) | Anna E. Throne-Holst(D) | 41 | Lee Zeldin(R) | 59 | (-) | |
| lew York | 2 | 138 | Peter King(R) | DuWayne Gregory(D) | 37.6 | Peter King(R) | 62.4 | (-) | |
| lew York | 3 | 120 | open | Thomas R. Suozzi(D) | 52.4 | Jack M. Martins(R) | 47.6 | (-) | |
| lew York | 4 | 145 | Kathleen M. Rice(D) | Kathleen M. Rice(D) | 52.4 59.4 | David H. Gurfein(R) | 40.6 | (-) | |
| lew York | 5 | $143 \\ 124$ | Gregory Meeks(D) | Gregory Meeks(D) | 85.5 | Michael A. O'Reilly(R) | 13 | (-) | |
| lew York | | $124 \\ 121$ | Grace Meng(D) | Grace Meng(D) | | Danniel S. Maio(R) | 27 | | |
| | 6 7 | 135 | Nydia Velazquez(D) | | $71.9 \\ 90.7$ | | 9.3 | (-) | |
| lew York | | | | Nydia Velazquez(D) | | Allan E. Romaguera(R) | | (-) | |
| lew York | 8 | 157 | Hakeem Jeffries(D) | Hakeem Jeffries(D) | 93.2 | Daniel J. Cavanagh(C) | 6.8 | (-) | |
| lew York | 9 | 158 | Yvette Clarke(D) | Yvette Clarke(D) | 92.3 | Alan Bellone(C) | 7.7 | (-) | |
| lew York | 10 | 281 | Jerrold Nadler(D) | Jerrold Nadler(D) | 77.5 | Philip Rosenthal(R) | 22.5 | (-) | |
| lew York | 11 | 168 | Daniel Donovan(R) | Richard A. Reichard(D) | 36.1 | Daniel Donovan(R) | 62.2 | Henry J. Bardel(G) | 1.7 |
| ew York | 12 | 293 | Carolyn Maloney(D) | Carolyn Maloney(D) | 83 | Robert Ardini(R) | 17 | (-) | |
| ew York | 13 | 182 | open | Adriano Espaillat(D) | 88.8 | Tony Evans(R) | 6.9 | Daniel Vila Rivera(G) | 1.4 |
| ew York | 14 | 100 | Joseph Crowley(D) | Joseph Crowley(D) | 82.6 | Frank J. Spotorno(R) | 17.4 | (-) | |
| ew York | 15 | 109 | Jose Serrano(D) | Jose Serrano(D) | 95.2 | Alejandro Vega(R) | 3.6 | Eduardo Ramirez(C) | 1.2 |
| ew York | 16 | 132 | Eliot Engel(D) | Eliot Engel(D) | | (-) | | (-) | |
| ew York | 17 | 122 | Nita Lowey(D) | Nita Lowey(D) | | (-) | | (-) | |
| lew York | 18 | 148 | Sean Patrick Maloney(D) | Sean Patrick Maloney(D) | 55.2 | Phil Oliva(R) | 44.8 | (-) | |
| lew York | 19 | 145 | open | Zephyr Teachout(D) | 45.3 | John J. Faso(R) | 54.7 | (-) | |
| lew York | 20 | 170 | Paul Tonko(D) | Paul Tonko(D) | 67.6 | Francis J. Vitollo(R) | 32.4 | (-) | |
| lew York | 21 | 149 | Elise Stefanik(R) | Mike Derrick(D) | 29.3 | Elise Stefanik(R) | 66.1 | (-) | |
| lew York | 22 | 158 | open | Kim A. Myers(D) | 40.4 | Claudia Tenney(R) | 47 | (-) | |
| lew York | 23 | 169 | Tom Reed(R) | John F. Plumb(D) | 41.9 | Tom Reed(R) | 58.1 | (-) | |
| lew York | 24 | 196 | John Katko(R) | Colleen Deacon(D) | 39 | John Katko(R) | 61 | (-) | |
| lew York | 25 | 181 | Louise Slaughter(D) | Louise Slaughter(D) | 55.8 | Mark W. Assini(R) | 44.2 | (-) | |
| New York | 26 | 225 | Brian Higgins(D) | Brian Higgins(D) | 74.4 | Shelly Schratz(R) | 25.6 | (-) | |
| New York | 27 | 166 | Chris Collins(R) | Diana K. Kastenbaum(D) | 32.3 | Chris Collins(R) | 67.7 | (-) | |
| North Carolina | 1 | 145 | G.K. Butterfield(D) | G.K. Butterfield(D) | 68.6 | H. Powell Dew, Jr.(R) | 29 | (-) | |
| North Carolina | 2 | 183 | George Holding(R) | John P. McNeil(D) | 43.3 | George Holding(R) | 56.7 | (-) | |
| North Carolina | 3 | 145 | Walter B. Jones(R) | Ernest T. Reeves(D) | 32.6 | Walter B. Jones(R) | 67.4 | (-) | |
| North Carolina | 4 | 189 | David Price(D) | David Price(D) | 68.2 | Sue Googe(R) | 31.8 | (-) | |
| North Carolina | 5 | 171 | Virginia Foxx(R) | Josh Brannon(D) | 41.5 | Virginia Foxx(R) | 58.5 | (-) | |
| North Carolina | 6 | 158 | Mark Walker(R) | Pete Glidewell(D) | 40.7 | Mark Walker(R) | 59.3 | (-) | |
| North Carolina | 7 | $138 \\ 147$ | David Rouzer(R) | J. Wesley Casteen(D) | 39 | David Rouzer(R) | 61 | (-) | |
| North Carolina | 8 | 123 | Richard Hudson(R) | Thomas Mills(D) | 41.2 | Richard Hudson(R) | 58.8 | (-) | |
| | | | | | | | | | |
| North Carolina | 9 10 | 119 | Robert Pittenger(R) | Christian Cano(D) | 41.7 | Robert Pittenger(R) | 58.3 | (-) | |
| North Carolina | | 156 | Patrick McHenry(R) | Andy Millard(D) | 36.8 | Patrick McHenry(R) | 63.2 | (-) | |
| North Carolina | 11 | 136 | Mark Meadows(R) | Rick Bryson(D) | 35.8 | Mark Meadows(R) | 64.2 | (-) | |
| North Carolina | 12 | 155 | Alma Adams(D) | Alma Adams(D) | 67 | Leon Threatt(R) | 33 | (-) | |
| North Carolina | 13 | 177 | Ted Budd(R) | Bruce Davis(D) | 43.9 | Ted Budd(R) | 56.1 | (-) | |
| North Dakota | 1 | 126 | Kevin Cramer(R) | Chase Iron Eyes(D) | 23.8 | Kevin Cramer(R) | 69.2 | (-) | |
| Dhio | 1 | 171 | Steve $Chabot(R)$ | Michele Young(D) | 40.4 | Steve Chabot(R) | 59.6 | (-) | |
| Dhio | 2 | 164 | Brad Wenstrup(R) | William R. Smith(D) | 33.4 | Brad Wenstrup (\mathbf{R}) | 66.6 | (-) | |
| Dhio | 3 | 201 | Joyce Beatty(D) | Joyce Beatty(D) | 68.3 | John Adams(R) | 31.7 | (-) | |
| Dhio | 4 | 159 | Jim Jordan(R) | Janet Garrett(D) | 31.9 | Jim Jordan(R) | 68.1 | (-) | |
| Dhio | 5 | 185 | Bob Latta(R) | James Neu Jr.(D) | 29 | Bob Latta(R) | 71 | (-) | |
| Dhio | 6 | 158 | Bill Johnson(R) | Michael L Lorentz(D) | 29.4 | Bill Johnson(R) | 70.6 | (-) | |
| Dhio | 7 | 125 | Bob Gibbs(R) | Roy Rich(D) | 28.9 | Bob Gibbs(R) | 64.1 | (-) | |
| Dhio | 8 | 125 | Warren Davidson(R) | Steve Fought(D) | 26.8 | Warren Davidson(R) | 69 | (-) | |
| Dhio | 9 | 209 | Marcy Kaptur(D) | Marcy Kaptur(D) | 68.5 | Donald P. Larson(R) | 31.5 | (-) | |
| Dhio | 10 | 164 | Michael Turner(R) | Robert Klepinger(D) | 32.4 | Michael Turner(R) | 64.4 | (-) | |
| Dhio | 11 | 197 | Marcia Fudge(D) | Marcia Fudge(D) | 80.1 | Beverly A. Goldstein(R) | 19.9 | (-) | |
| Dhio | 12 | 184 | Patrick Tiberi(R) | Ed Albertson(D) | 29.9 | Patrick Tiberi(R) | 66.6 | (-) | |
| Dhio | 13 | 206 | Tim Ryan(D) | Tim Ryan(D) | 67.6 | Richard A. Morckel(R) | 32.4 | (-) | |
| Dhio | 14 | 141 | David Joyce(R) | Michael Wager(D) | 37.3 | David Joyce(R) | 62.7 | (-) | |
| Dhio | 14 | 137 | Steve Stivers(R) | Scott Wharton(D) | 33.8 | Steve Stivers(R) | 66.2 | (-) | |
| Dhio | 16 | 172 | Jim Renacci(R) | Keith Mundy(D) | 34.6 | Jim Renacci(R) | 65.4 | (-) | |
| Oklahoma | 10 | 141 | Jim Bridenstine(R) | (-) | 54.0 | Jim Bridenstine(R) | 00.4 | (-) | |
| Oklahoma | 2 | $141 \\ 106$ | Markwayne Mullin(R) | (-) Joshua Harris-Till(D) | 23.2 | Markwayne Mullin(R) | 70.6 | (-) | |
| | | 106 95 | | | | | | | |
|)klahoma | 3 | 90 | Frank Lucas(R) | Frankie Robbins(D) | 21.7 | Frank Lucas(R) | 78.3 | (-) | |

| StateCDNLacumberClaudi - Name, Party, and VoteCanda - Name, Party, and Vote <thc< th=""><th></th><th></th><th></th><th></th><th>Table 9 – continued from</th><th></th><th></th><th></th><th>~ 10 11 -</th><th></th></thc<> | | | | | Table 9 – continued from | | | | ~ 10 11 - | |
|--------------------------------------------------------------------------------------------------------------------------------------------------------------------------------------------------------------------------------------------------------------------------------------------------------------------------------------------------------------------------------------------------------------------------------------------------------------------------------------------------------------------------------------------------------------------------------------------------------------------------------------------------------------------------------------------------------------------------------------------------------------------------------------------------------------------------------------------------------------------------------------------------------------------------------------------------------------------------------------------------------------------------------------------------------------------------------------------------------------------------------------------------------------------------------------------------------------------------------------------------------------------------------------------------------------------------------------------------------------------------------------------------------------------------------------------------------------------------------------------------------------------------------------------------------------------------------------------------------------------------------------------------------------------------------------------------------------------------------------|----------------|----|-----|--------------------|--------------------------|-------------|------------------|------|-----------|-------------|
| | State | CD | N | Incumbent | | | | | , | y, and Vote |
| | | | | | | | | | | |
| | | | | | | | | | | |
| | | | | | | | | | | |
| | | | | | | | | | | |
| | | | | | | | | | | |
| | | | | | | | | | | |
| $ \begin{array}{c c c c c c c c c c c c c c c c c c c $ | | | | | | | | | | |
| Pransylvania 4 150 Kink Koly(R) () Kink Koly(R) () () Panagivania 4 157 Scott Perry(R) Riska Enklower(R) 333 Scott Perry(R) 70.6 () Kink Frankower(R) 70.6 () Kink Frankower(R) 70.6 () Kink Koly(R) 70.6 () () Kink Koly(R) Kink Koly(R) Kink Koly(R) 70.6 () () () () () () () () () () () () () () () () () () () () () () () () () () () () () () () () () () () () () () () () () () () () () () () | | | | | | | | | | |
| $ \begin{array}{l l l l l l l l l l l l l l l l l l l $ | | | | | | 90.2 | | 9.8 | | |
| | | | | | | | | | (-) | |
| $ \begin{array}{c c c c c c c c c c c c c c c c c c c $ | | | | | | | | | (-) | |
| | | | | | | | | | | |
| | | | | | | | | | | |
| $ \begin{array}{c c c c c c c c c c c c c c c c c c c $ | | | | () | | | | | | |
| | | | | | | | | | | |
| | | | | | | | | | | |
| Pennsylvania12138Keith Rothfac(R)Erin R. McClelland(D)81.Keith Rothfac(R)17.8(-)Pennsylvania14210Michael F. Doyle(D)Michael F. Doyle(D)34.Cenny McAllister(R)9.8(-)Pennsylvania1516Charler Dent(I)Michael F. Doyle(D)34.Cenny McAllister(R)9.8(-)Pennsylvania17219Matt Cartwright(D)34.Cenny McAllister(R)8.3(-)Pennsylvania1775Tim Murphy(R)(-)Tim Murphy(R)(-)(-)Pennsylvania18104David Ciclline(D)Jun Langvin(D)58.2Matt Cartwright(R)6.3(-)Rhode Island2108Jun Langvin(D)Jun Langvin(D)58.2Kuae Reig(R)6.3(-)(-)South Carolina3124Jor Wilson(R)Arik Bjorn(D)37.1Alue Poinc(R)6.3(-)(-)South Carolina4117Trey Gowdy(R)Chris Fedale(D)31.1Trey Gowdy(R)6.1(-)(-)South Carolina5128Mick Mulvangv(R)Panner Clyntry(D)35.9Jow Wins(R)6.1(-)(-)South Carolina613.8Jamme Clyntry(D)7.3Jamer Clyntry(D)6.1(-)(-)South Carolina613.8Michael F. Doyle(D)35.9Jow Wins(R)6.1(-)(-)South Carolina7.1Jamer Clyntry(D)7.3Jamer Clyntry(D)< | | | | | | | | | | |
| Permsylvania 13 100 Brendan F. Boyle(D) Armond Jamos(R) C C Permsylvania 13 100 Brendar F. Boyle(D) 74.3 Lenny McAlitster(R) 8.8 C Permsylvania 16 100 Christin Hartman(D) 42.7 Looy K Smcker(R) 8.39 C C Permsylvania 18 175 Tim Murphy(R) Holcatveright(D) 8.4 Charlie Deut(R) 8.5 C C Prinsylvania 18 175 Tim Murphy(R) Locatveright(D) 6.4 Tim Murphy(R) 6.6 C Rhode Island 18 170 Daw Mark Sanford(R) 30.8 C C C South Carolina 111 Type Mark Sanford(R) 30.8 Mark Sanford(R) 60.3 C C South Carolina 128 James Clyburn(D) James Clyburn(D) 30.8 Mark Sanford(R) 61.1 C C South Carolina 128 James Clyburn(D) James Clyburn(D) 30.8 Mark Sanford | v | | | | | | | | | |
| | | | | | | 38.1 | | 17.8 | (-) | |
| Pennsylvania 15 180 Charlie Dent(R) 38 Charlie Dent(R) 58.4 () Pennsylvania 17 209 Matt Cartwright(D) 43.7 Lioyal K Suncker(R) 53.9 () Pennsylvania 18 175 Tim Murphy(R) () Tim Murphy(R) 53.5 () Pennsylvania 18 175 Tim Murphy(R) 53.2 () 53.4 () Pennsylvania 18 175 Tim Murphy(R) 53.2 () 53.3 () Rhode Island 2 188 Matk Sanford(R) 35.2 Rhoe Reis(R) 30.8 () () South Carolina 1 13 Jeff Duncan(R) 41.6 () () () () () () () () () () () () () () () () () () () () () () () () () () () () () () | | | | | | | | | (-) | |
| Pennsylvania 16 171 open Christina Tartman(D) 42.7 Llyd K Smucker(R) 5.9 (.) Pennsylvania 18 175 Tim Murphy(R) (.) Tim Murphy(R) (.) Tim Murphy(R) (.) (.) Rhode Island 1 104 David Cicilline(D) Avid Cicilline(D) 3.8 Mate David R) 3.8.4 (.) (.) Rhode Island 1 104 David Cicilline(D) 3.9 Num Rein(R) 3.8.4 (.) (.) South Carolina 3 135 Jeff Duncan(R) Hose Scheedlan(D) 21.1 Jeff Duncan(R) 6.2.2 (.) (.) South Carolina 5 128 Janes Clyburn(D) 3.8.8 Mick Mulvaney(R) 67.2 (.) (.) South Carolina 5 128 Janes Clyburn(D) 3.8.8 Mick Mulvaney(R) 67.1 (.) South Carolina 13 Phin Roe(R) Alas Davis Clyburn(D) 3.9.4 (.) (.) (.) South Carolina </td <td></td> <td></td> <td></td> <td></td> <td></td> <td></td> <td></td> <td></td> <td>(-)</td> <td></td> | | | | | | | | | (-) | |
| Pennsylvania17219Matt Cartwright(D)Matt Cartwright(D)53.8Matt Concolly(R)46.2()Pennsylvania18104David Cicilline(D)David Cicilline(D)64.7Russell Tauls(R)33.3()()Rhode Island1104David Cicilline(D)David Cicilline(D)52.8Rhue Rie(R)30.8()()()South Carolina1129Mark Sanford(R)Dimtri Cherry(D)36.9Mark Sanford(R)56.6()()()South Carolina1129Mark Sanford(R)Dimtri Cherry(D)36.9Mark Sanford(R)70.9()()()()()()()()()()()()()()()()()()()()()()()()()()()()()()()()()()()()()()()()()()()()()()()()()()()()()()()()()()()()()()()()()()()()()()()()()()()()()()()()()()()()()()()()()()()()()()()()()()()()()()()()()() <td< td=""><td></td><td></td><td></td><td>Charlie Dent(R)</td><td></td><td></td><td></td><td></td><td>(-)</td><td></td></td<> | | | | Charlie Dent(R) | | | | | (-) | |
| $ \begin{array}{c c c c c c c c c c c c c c c c c c c $ | Pennsylvania | | | | | 42.7 | | | (-) | |
| Rhode Island1104David Cicilline(D)David Cicilline(D)64.7Russell Tab(R)35.3 $\langle \cdot \rangle$ South Carolina1128Mark Sanford(R)Dimitri Cherny(D)36.9Mark Sanford(R)58.6 $\langle \cdot \rangle$ South Carolina1124Jee Wilson(R)Ark Bjorn(D)36.9Jee Wilson(R)63.1 $\langle \cdot \rangle$ South Carolina3111Jeff Duncan(R)Hesse Cileveland(D)27.1Jeff Duncan(R)72.2 $\langle \cdot \rangle$ South Carolina3112Jeff Duncan(R)Hesse Cileveland(D)27.1Jeff Duncan(R)72.2 $\langle \cdot \rangle$ South Carolina6128Janes Clyburn(D)Janes Clyburn(D)70.2Laura Sterling(R)74.6 $\langle \cdot \rangle$ South Carolina718Tom feer(R)Paula Hawks(D)35.9Krist Noem(R)64.1 $\langle \cdot \rangle$ South Carolina1187Krist Noem(R)Paula Hawks(D)35.9Krist Noem(R)64.1 $\langle \cdot \rangle$ South Carolina1187Krist Noem(R)Alan Bohms(D)14.4Phil Hoe(R)75.6 $\langle \cdot \rangle$ Tennessee2162John J. Duncan Jr.(R)Stuart Starty(D)24.4John J. Duncan Jr.(R) $\langle \cdot \rangle$ $\langle \cdot \rangle$ Tennessee1160Jim Cooper(D)Jim Cooper(D)25.5Starty Risty Ris | Pennsylvania | 17 | 219 | Matt Cartwright(D) | Matt Cartwright(D) | 53.8 | Matt Connolly(R) | 46.2 | (-) | |
| $ \begin{array}{cccccccccccccccccccccccccccccccccccc$ | Pennsylvania | 18 | 175 | Tim Murphy(R) | (-) | | Tim Murphy(R) | | (-) | |
| South Carolina112Mark Sanford(R)Dimitri Čhermy(D)36.9Mark Sanford(R)58.6 $(-)$ South Carolina3113Jeff Duncan(R)Hoses Cleveland(D)27.1Jeff Duncan(R)72.9 $(-)$ South Carolina4117Tree Gowdy(R)Chris Fedale(D)31.1Tree Gowdy(R)67.2 $(-)$ South Carolina5128Mick Mulvaney(R)Fran Person(D)38.8Mick Mulvaney(R)50.1 $(-)$ South Carolina6128James Clyburn(D)30.3Tom Rice(R) $(-)$ $(-)$ South Carolina7118Tom Rice(R)Mal Hyman(D)33.3Tom Rice(R) $(-)$ $(-)$ South Carolina1116Kristi Nearn(R)Paula Hawk S(D)5.4Kristi Nearn(R) $(-)$ $(-)$ Tennessee1107Kristi Nearn(R)Staurt Starr(D)24.4John J. Duncan Jr.(R) $(-)$ $(-)$ Tennessee3136Chocke Fleischmann(R)Melody Sheakr(D)25.8Scott Desalarlai(R)65.4 $(-)$ Tennessee6140Diane Black(R)David W. Kent(D)21.8Diane Black(R)71.1 $(-)$ Tennessee8106David Kustoff(R)Rice Weinhold(R)23.5Marish Black(Burn(R)71.6 $(-)$ Tennessee9108David Kustoff(R)Rice Weinhold(R)23.5Marish Black(Burn(R)73.9 $(-)$ Tennessee1101Loine Gohmert(R)Sa< | Rhode Island | 1 | 104 | David Cicilline(D) | David Cicilline(D) | 64.7 | Russell Taub(R) | 35.3 | (-) | |
| South Carolina112Joke K Sanford(R)Dimitri Čherny(D)36.9Mark Sanford(R)58.6 $(-)$ South Carolina3113Jeff Duncan(R)Hoses Cleveland(D)27.1Jeff Duncan(R)72.9 $(-)$ $(-)$ $(-)$ $(-)$ $(-)$ $(-)$ $(-)$ $(-)$ $(-)$ $(-)$ $(-)$ $(-)$ $(-)$ $(-)$ $(-)$ $(-)$ $(-)$ $(-)$ $(-)$ $(-)$ $(-)$ $(-)$ $(-)$ $(-)$ $(-)$ $(-)$ $(-)$ $(-)$ $(-)$ $(-)$ $(-)$ $(-)$ $(-)$ $(-)$ $(-)$ $(-)$ $(-)$ $(-)$ $(-)$ $(-)$ $(-)$ $(-)$ $(-)$ $(-)$ $(-)$ $(-)$ $(-)$ $(-)$ $(-)$ $(-)$ $(-)$ $(-)$ $(-)$ $(-)$ $(-)$ $(-)$ $(-)$ $(-)$ $(-)$ $(-)$ $(-)$ $(-)$ $(-)$ $(-)$ $(-)$ $(-)$ $(-)$ $(-)$ $(-)$ $(-)$ $(-)$ $(-)$ $(-)$ $(-)$ $(-)$ $(-)$ $(-)$ $(-)$ $(-)$ $(-)$ $(-)$ $(-)$ $(-)$ $(-)$ $(-)$ $(-)$ $(-)$ $(-)$ $(-)$ $(-)$ $(-)$ $(-)$ $(-)$ $(-)$ $(-)$ $(-)$ $(-)$ $(-)$ $(-)$ $(-)$ $(-)$ $(-)$ $(-)$ $(-)$ $(-)$ $(-)$ $(-)$ $(-)$ $(-)$ $(-)$ $(-)$ $(-)$ $(-)$ $(-)$ $(-)$ $(-)$ $(-)$ $(-)$ $(-)$ $(-)$ $(-)$ $(-)$ $(-)$ <td>Rhode Island</td> <td>2</td> <td>108</td> <td>Jim Langevin(D)</td> <td></td> <td>58.2</td> <td></td> <td>30.8</td> <td></td> <td></td> | Rhode Island | 2 | 108 | Jim Langevin(D) | | 58.2 | | 30.8 | | |
| South Carolina2124Joe Wilson(R)Arik Bjorn(D)35.9Joe Wilson(R) (0.3) $(-)$ South Carolina4117Trey Gowdy(R)Chris Fedale(D)31.1Trey Gowdy(R) (7.2) $(-)$ South Carolina4117Trey Gowdy(R)Fran Person(D)38.8Mick Mulvaney(R) (7.2) $(-)$ South Carolina6128James Clyburn(D)James Clyburn(D) 70.2 Laura Sterling(R) 27.6 $(-)$ South Carolina7118Tom Rice(R)Mall Hyma(D) 39.3 Tom Rice(R) (6.1) $(-)$ South Dakota1167Kristi Noem(R)Paula Hawks(D) 35.9 Kristi Noem(R) (6.1) $(-)$ Fennessee1137Phil Roe(R)Stuart Start(D) 24.4 John J. Duncan Jr. (R) (7.6) $(-)$ Tennessee1136Chack Pleischmann(R)Meiody Shearl(D) 28.5 Chack Pleischmann(R) (6.4) $(-)$ Tennessee1136Chack Pleischmann(R)Meiody Shearl(D) 23.5 Start Blackburn(R) 71.1 $(-)$ Tennessee1108Louie Gohmert(R)Tharon Chandler(D) 23.5 Marsha Blackburn(R) 72.2 $(-)$ Tennessee1101Louie Gohmert(R)Shirley Mckellar(D) 24.5 Marsha Blackburn(R) 72.2 $(-)$ Tennessee1103David Kustoff(R)Ruby Fay Woolridg(D) 24.5 Marsha Blackburn(R) 73.9 $(-)$ | South Carolina | 1 | 129 | Mark Sanford(R) | Dimitri Cherny(D) | 36.9 | Mark Sanford(R) | | | |
| South Carolina3113Jeff Duncan(R)Hose $Cleveland(D)$ 27.1Jeff Duncan(R)72.9 $(-)$ South Carolina5128Mick Mulvaney(R)Fran Person(D)38.8Mick Mulvaney(R)67.2 $(-)$ South Carolina6128James Clyburn(D)James Clyburn(D)70.2Laura Sterling(R)27.6 $(-)$ South Carolina7118Tom Rice(R)Mal Hyman(D)39.3Tom Rice(R)64.1 $(-)$ South Dakot1167Kristi Noem(R)Alan Bohms(D)15.4Phil Roc(R)78.4 $(-)$ Tennessee1137Phil Roc(R)Alan Bohms(D)24.4John J. Duncan Jr.(R)Stort Residual(R)66.4 $(-)$ Tennessee3135Cluck Fleischman(R)Melody Shekar(D)28.8Cluck Fleischman(R)66.5 $(-)$ $(-)$ Tennessee4129Scott DesJarlais(R)Stever Reynolds(D)35Scott DesJarlais(R)65 $(-)$ $(-)$ Tennessee5156Jim Cooper(D)Jim Cooper(D)23.5Stars Hies Styder(R)73.5 $(-)$ $(-)$ Tennessee9122Stever Cohen(D)78.8Wayne Alberson(R)88.8 $(-)$ $(-)$ $(-)$ Tennessee9122Stever Cohen(D)78.8Sam Johnson(R)88.8 $(-)$ $(-)$ $(-)$ $(-)$ $(-)$ $(-)$ $(-)$ $(-)$ $(-)$ $(-)$ $(-)$ $(-)$ $(-)$ $(-)$ $(-)$ <td>South Carolina</td> <td>2</td> <td>124</td> <td></td> <td></td> <td>35.9</td> <td></td> <td></td> <td></td> <td></td> | South Carolina | 2 | 124 | | | 35.9 | | | | |
| South Carolina4117Trey Gowdy(R)61.2 $(-)$ South Carolina5128Mick Mulvaney(R)Fran Person(D)38.8Mick Mulvaney(R)51.1 $(-)$ South Carolina6128James Clyburn(D)James Clyburn(D)70.2Laura Sterling(R)27.6 $(-)$ South Carolina7118Tom Rice(R)Mal Hyman(D)39.3Tom Rice(R)61.1 $(-)$ South Dakota1167Kristi Noem(R)Paula Hawks(D)35.9Kristi Noem(R)78.4 $(-)$ Tennessee2162John J. Duncan Jr. (R)Stuart Starr(D)24.4John J. Duncan Jr. (R)Tom Rice(R) $(-)$ Tennessee3135Cotack Pleischman(R)Miclogy Shekari (D)28.8Chuck Pleischman(R)66 $(-)$ Tennessee4129Scott DesJarlais(R)Steven Reynolds(D)55Scott DesJarlais(R)67 $(-)$ Tennessee5140Jim Gover(D)Jim Gover(D)61.8 $(-)$ $(-)$ $(-)$ Tennessee7128Marsha Blackburn(R)Tharon Chandler(D)23.5Marsha Blackburn(R)73.9 $(-)$ Tennessee9122Steve Chen(D)74.8Wayne Alberson(R)18.8 $(-)$ Tennessee101Louie Gohmer(R)Shirly McKellar(D)24.1Louie Gohmer(R)73.9 $(-)$ Tennessee120John Ratcliffe(R)Cody Womack(L)12John Ratcliffe(R)86. $(-)$ <td></td> | | | | | | | | | | |
| | | | | | | | | | | |
| South Carolina6128James Clyburn(D)James Clyburn(D)70.2Laura Sterling(R)27.6(-)South Carolina7118Tom Rice(R)Mal Hyman(D)35.9Kristi Noem(R)61.1(-)South Dakota1137Fhil Roc(R)Alan Bohms(D)15.4Phil Roc(R)61.1(-)Tennessee2162John J. Duncan Jr.(R)Stuart Start(D)24.4John J. Duncan Jr.(R)75.6(-)Tennessee3135Chuck Fleischmann(R)Meldy Shekar(D)28.8Chuck Fleischmann(R)65(-)Tennessee6140Dian Black(R)Steven Reynolds(D)35Scott Deslarlais(R)65(-)Tennessee6140Diane Black(R)David W. Kent(D)21.8Diane Black(R)71.1(-)Tennessee8106David Kustoff(R)Rake Phoson(D)25.1David Kustoff(R)68.8(-)Tennessee9122Stever Cohen(D)Stever Cohen(D)78.8Vayne Alberson(R)73.9(-)Tennessee1<101 | | | | | | | | | (-) | |
| South Carolina 7 118 Tom Rice(R) Mal Hyman(D) 39.3 Tom Rice(R) 60.7 $(-)$ South Dakota 1 167 Kristi Noem(R) Alan Bohms(D) 15.4 Phil Roe(R) 78.4 $(-)$ Tennessee 1 137 Phil Roe(R) Alan Bohms(D) 15.4 Phil Roe(R) 78.4 $(-)$ Tennessee 3 135 Chuck Fleischmann(R) Melody Shekar(D) 28.8 Chuck Fleischmann(R) 66.4 $(-)$ Tennessee 5 166 Jim Cooper(D) 81.8 Sucht Deslavlais(R) 71.1 $(-)$ Tennessee 7 128 Marsh Black(R) 71.1 $(-)$ Tennessee 71.1 $(-)$ Tennessee 71.1 $(-)$ Tennessee 71.28 Marsh Black(R) 71.1 $(-)$ Tennessee 71.18 Tennessee 71.28 Marsh Black(R) 71.1 $(-)$ Tennessee 71.28 Marsh Black(R) 71.1 $(-)$ Tennessee 71.10 David Kurstef(R) <td< td=""><td></td><td></td><td></td><td></td><td></td><td></td><td></td><td></td><td></td><td></td></td<> | | | | | | | | | | |
| South Dakota1167Kristi Noem(R)Paula Hawk (D)35.9Kristi Noem(R)64.1 (\cdot) Tennessee2162John J. Duncan Jr. (R)Stuart Starr (D)24.4John J. Duncan Jr. (R)76.6 (\cdot) Tennessee4129Scothck Fleischmann(R)66.4 (\cdot) Tennessee66.4 (\cdot) Tennessee4129Scott DesJarlais(R)Steven Reynold(D)35Scott DesJarlais(R)66.4 (\cdot) Tennessee6140Diane Black(R)David W. Kent(D)21.8Diane Black(R)71.1 (\cdot) (\cdot) Tennessee7128Marsha Blackburn(R)Tharon Chandler(D)23.5Marsha Blackburn(R)72.2 (\cdot) (\cdot) (\cdot) Tennessee8106David Kustoff(R)Rickey Hobson(D)25.1David Kustoff(R)68.8 $(-)$ $(-)$ $(-)$ $(-)$ $(-)$ $(-)$ $(-)$ $(-)$ $(-)$ $(-)$ $(-)$ $(-)$ $(-)$ $(-)$ $(-)$ $(-)$ $(-)$ $(-)$ $(-)$ $(-)$ $(-)$ $(-)$ $(-)$ $(-)$ $(-)$ $(-)$ $(-)$ $(-)$ $(-)$ $(-)$ $(-)$ $(-)$ $(-)$ $(-)$ $(-)$ $(-)$ $(-)$ $(-)$ $(-)$ $(-)$ $(-)$ $(-)$ $(-)$ $(-)$ $(-)$ $(-)$ $(-)$ $(-)$ $(-)$ $(-)$ $(-)$ $(-)$ $(-$ | | | | | | | | | | |
| | | | | | | | | | | |
| | | | | | | | | | | |
| | | | | | | | | | | |
| $ \begin{array}{cccccccccccccccccccccccccccccccccccc$ | | | | | | | | | | |
| $ \begin{array}{c c c c c c c c c c c c c c c c c c c $ | | | | | | | | | | |
| $ \begin{array}{cccccccccccccccccccccccccccccccccccc$ | | | | | | | | | | |
| $ \begin{array}{cccccccccccccccccccccccccccccccccccc$ | | | | | | | | | | |
| $ \begin{array}{c c c c c c c c c c c c c c c c c c c $ | | | | | | | | | | |
| $ \begin{array}{c c c c c c c c c c c c c c c c c c c $ | | | | | | | | | | |
| Texas1101Louie Gohmert (R)Shirley McKellar (D)24.1Louie Gohmert (R)73.9(-)Texas2136Ted Poe (R)Adam P. Bell (D)36Ted Poe (R) 61.3 (-)Texas3124Sam Johnson (R)Adam P. Bell (D)36.5Sam Johnson (R)80.6(-)Texas4130John Ratcliffe (R)Cody Wommack (L)12John Ratcliffe (R)88.8(-)Texas5118Jeb Hensarling (R)Ken Ashby (L)19.4Jeb Hensarling (R)88.6(-)Texas6128Joe Barton (R)Ruby Fay Woolridge (D)39Joe Barton (R)58.3(-)Texas7170John Culberson (R)James Cargas (D)43.8John Culberson (R)56.2(-)Texas8137Kevin Brady (R)(-)Kevin Brady (R)(-)(-)Texas9131Al Green (D)Al Green (D)80.6Jeff Martin (R)19.4(-)Texas10156Michael McCaul (R)Tawana W. Cadien (D)38.4Michael McCaul (R)57.4(-)Texas12134Kay Granger (R)Bill Bradshaw (D)26.8Kay Granger (R)60.6(-)Texas12134Kay Granger (R)Bill Bradshaw (D)26.8Kay Granger (R)69.4(-)Texas12134Kay Granger (R)Bill Bradshaw (D)26.8Kay Granger (R)69.4(-)Tex | | - | | | | | | | | |
| $ \begin{array}{c ccccccccccccccccccccccccccccccccccc$ | | | | | | | | | | |
| Texas3124Sam Johnson(R)Adam P. Bell(D)34.5Sam Johnson(R)80.6(-)Texas4130John Ratcliffe(R)Cody Wommack(L)12John Ratcliffe(R)88(-)Texas5118Jeb Hensarling(R)Ken Ashby(L)19.4Jeb Hensarling(R)80.6(-)Texas6128Joe Barton(R)Ruby Fay Woolridge(D)39Joe Barton(R)58.3(-)Texas7170John Culberson(R)James Cargas(D)43.8John Culberson(R)(-)(-)Texas8137Kevin Brady(R)(-)(-)Kevin Brady(R)(-)(-)Texas9131Al Green(D)Al Green(D)80.6Jeff Martin(R)19.4(-)Texas10156Michael McCaul(R)Tawana W. Cadien(D)38.4Michael McCaul(R)57.4(-)Texas12134Kay Granger(R)Bill Bradshaw(D)26.8Kay Granger(R)60.6(-)Texas1379Mac Thornberry(R)Calvin DeWees(L)6.7Mac Thornberry(R)88Rusty Tomlinson(G)3.4Texas14124Randy Weber(R)Michael Cole(D)38.1Randy Weber(R)61.9(-)Texas14124Randy Weber(R)Michael Cole(D)38.1Randy Weber(R)61.9(-)Texas1584openVincente Gonzalez(D)57.3Tim Westley(R)37.7(-)Texas <td></td> | | | | | | | | | | |
| Texas4130John Ratcliffe(R)Cody Wommack(L)12John Ratcliffe(R)88 $(-)$ Texas5118Jeb Hensarling(R)Ken Ashby(L)19.4Jeb Hensarling(R)80.6 $(-)$ Texas6128Joe Barton(R)80.6 $(-)$ $(-)$ $(-)$ $(-)$ $(-)$ Texas7170John Culberson(R)James Cargas(D)43.8John Culberson(R) 56.2 $(-)$ $(-)$ Texas8137Kevin Brady(R) $(-)$ Kevin Brady(R) $(-)$ $(-)$ $(-)$ $(-)$ Texas9131Al Green(D)Al Green(D)80.6Jeff Martin(R) 9.4 $(-)$ $(-)$ Texas10156Michael McCaul(R)Tawana W. Cadien(D)38.4Michael McCaul(R) 57.4 $(-)$ Texas1187Mike Conaway(R)Nicholas Landholt(L)10.5Mike Conaway(R) 60.6 $(-)$ Texas12134Kay Granger(R)Bill Bradshaw(D) 26.8 Kay Granger(R) 69.4 $(-)$ Texas14124Randy Weber(R)Michael Cole(D) 38.1 Randy Weber(R) 61.9 $(-)$ Texas1584openVincente Gonzalez(D) 57.3 Tim Westley(R) 37.7 $(-)$ Texas16134Beto O'Rourke(D)Beto O'Rourke(D) 55.2 Bill Flores(R) 60.8 $(-)$ Texas16134Beto O'Rourke(D)Beto O'Rourke(D) 55.2 | | | | | | | | | | |
| $ \begin{array}{c ccccccccccccccccccccccccccccccccccc$ | | | | | | | | | | |
| Texas6128Joe Barton(R)Ruby Fay Woolridge(D)39Joe Barton(R)58.3(-)Texas7170John Culberson(R)James Cargas(D)43.8John Culberson(R)56.2(-)Texas8137Kevin Brady(R)(-)Kevin Brady(R)(-)(-)Texas9131Al Green(D)Al Green(D)80.6Jeff Martin(R)19.4(-)Texas10156Michael McCaul(R)Tawana W. Cadien(D)38.4Michael McCaul(R)57.4(-)Texas1187Mike Conaway(R)Nicholas Landholt(L)10.5Mike Conaway(R)60.6(-)Texas12134Kay Granger(R)Bill Bradshaw(D)26.8Kay Granger(R)69.4(-)Texas1379Mac Thornberry(R)Calvin DeWeese(L)6.7Mac Thornberry(R)88Rusty Tomlinson(G)3.4Texas14124Randy Weber(R)Michael Cole(D)38.1Randy Weber(R)61.9(-)Texas16134Beto O'Rourke(D)Beto O'Rourke(D)85.8Jamie Perez(L)2.4Mary Gourdoux(G)4.3Texas18118Sheila Jackson Lee(D)Sheila Jackson Lee(D)73.5Lori Bratley(R)23.6(-)Texas18118Sheila Jackson Lee(D)Sheila Jackson Lee(D)73.5Lori Bratley(R)23.6(-)Texas18118Sheila Jackson Lee(D)Sheila Jackson Lee(D)73.5< | | | | | | | | | | |
| Texas7170John Culberson(R)James Cargas(D)43.8John Culberson(R)56.2(-)Texas8137Kevin Brady(R)(-)Kevin Brady(R)(-)(-)Texas9131Al Green(D)Al Green(D)80.6Jeff Martin(R)19.4(-)Texas10156Michael McCaul(R)Tawana W. Cadien(D)38.4Michael McCaul(R)57.4(-)Texas1187Mike Conaway(R)Nicholas Landholt(L)10.5Mike Conaway(R)60.6(-)Texas12134Kay Granger(R)Bill Bradshaw(D)26.8Kay Granger(R)69.4(-)Texas1379Mac Thornberry(R)Calvin DeWeese(L)6.7Mac Thornberry(R)88Rusty Tomlinson(G)3.4Texas14124Randy Weber(R)Michael Cole(D)38.1Randy Weber(R)61.9(-)Texas1584openVincente Gonzalez(D)57.3Tim Westley(R)3.7.7(-)Texas16134Beto O'Rourke(D)Beto O'Rourke(D)85.8Jamie Perez(L)2.4Mary Gourdoux(G)4.3Texas17118Bill Flores(R)William Matta(D)35.2Bill Flores(R)60.8(-)Texas18118Sheila Jackson Lee(D)Sheila Jackson Lee(D)73.5Lori Bartley(R)23.6(-)Texas19113openTroy Bonar(L)8.5Jodey Arrington(R)86.7Ma | | | | | | | | | | |
| Texas8137Kevin Brady(R)(-)Kevin Brady(R)(-)Texas9131Al Green(D)Al Green(D)80.6Jeff Martin(R)19.4(-)Texas10156Michael McCaul(R)Tawana W. Cadien(D)38.4Michael McCaul(R)57.4(-)Texas1187Mike Conaway(R)Nicholas Landholt(L)10.5Mike Conaway(R)60.6(-)Texas12134Kay Granger(R)Bill Bradshaw(D)26.8Kay Granger(R)69.4(-)Texas1379Mac Thornberry(R)Calvin DeWesee(L)6.7Mac Thornberry(R)88Rusty Tomlinson(G)3.4Texas14124Randy Weber(R)Michael Cole(D)38.1Randy Weber(R)61.9(-)Texas1584openVincente Gonzalez(D)57.3Tim Westley(R)37.7(-)Texas16134Beto O'Rourke(D)Beto O'Rourke(D)85.8Jamie Perez(L)2.4Mary Gourdoux(G)4.3Texas16118Sheila Jackson Lee(D)Sheila Jackson Lee(D)73.5Lori Bartley(R)20.6(-)Texas18118Sheila Jackson Lee(D)Sheila Jackson Lee(D)73.5Lori Bartley(R)23.6(-)Texas19113openTroy Bonar(L)8.5Jodey Arrington(R)86.7Mark Lawson(G)4.8Texas20160Joaquin Castro(D)Joaquin Castro(D)79.7Jeffrey Blun(L) | | | | | | | | | | |
| Texas9131Al Green(D)Ål Green(D)80.6Jeff Martin(R)19.4 $(-)$ Texas10156Michael McCaul(R)Tawana W. Cadien(D)38.4Michael McCaul(R) 57.4 $(-)$ Texas1187Mike Conaway(R)Nicholas Landholt(L)10.5Mike Conaway(R) 60.6 $(-)$ Texas12134Kay Granger(R)Bill Bradshaw(D)26.8Kay Granger(R) 69.4 $(-)$ Texas1379Mac Thornberry(R)Calvin DeWeese(L) 6.7 Mac Thornberry(R) 88 Rusty Tomlinson(G) 3.4 Texas14124Randy Weber(R)Michael Cole(D) 38.1 Randy Weber(R) 61.9 $(-)$ Texas1584openVincente Gonzalez(D) 57.3 Tim Westley(R) 37.7 $(-)$ Texas16134Beto O'Rourke(D)Beto O'Rourke(D) 85.8 Jamie Perez(L) 2.4 Mary Gourdoux(G) 4.3 Texas18118Sheila Jackson Lee(D)Sheila Jackson Lee(D) 73.5 Lori Bartley(R) 23.6 $(-)$ Texas19113openTroy Bonar(L) 8.5 Jodey Arrington(R) 86.7 Mark Lawson(G) 4.8 Texas20160Joaquin Castro(D)Joaquin Castro(D) 79.7 Jeffrey Blunt(L) 15.5 $(-)$ | | • | | | | 43.0 | | 00.∠ | 2.2 | |
| $ \begin{array}{cccccccccccccccccccccccccccccccccccc$ | | | | | | 00 <i>C</i> | | 10.4 | | |
| $ \begin{array}{c ccccccccccccccccccccccccccccccccccc$ | | | | | | | | | | |
| Texas12134Kay Granger (R)Bill Bradshaw (D)26.8Kay Granger (R) 69.4 $(-)$ Texas1379Mac Thornberry (R)Calvin DeWeese (L) 6.7 Mac Thornberry (R)88Rusty Tomlinson (G) 3.4 Texas14124Randy Weber (R)Michael Cole (D) 38.1 Randy Weber (R) 61.9 $(-)$ Texas1584openVincente Gonzalez (D) 57.3 Tim Westley (R) 37.7 $(-)$ Texas16134Beto O'Rourke (D)Beto O'Rourke (D) 85.8 Jamie Percez (L) 2.4 Mary Gourdoux (G) 4.3 Texas17118Bill Flores (R)William Matta (D) 35.2 Bill Flores (R) 60.8 $(-)$ Texas18118Sheila Jackson Lee (D)Sheila Jackson Lee (D) 73.5 Lori Bartley (R) 23.6 $(-)$ Texas19113openTroy Bonar (L) 8.5 Jodey Arrington (R) 86.7 Mark Lawson (G) 4.8 Texas20160Joaquin Castro (D)Joaquin Castro (D) 79.7 Jeffrey Blunt (L) 15.5 $(-)$ | | | | | | | | | | |
| Texas1379Mac Thornberry(R)Calvin DeWeese(L) 6.7 Mac Thornberry(R)88Rusty Tomlinson(G) 3.4 Texas14124Randy Weber(R)Michael Cole(D) 38.1 Randy Weber(R) 61.9 $(-)$ Texas1584openVincente Gonzalez(D) 57.3 Tim Westley(R) 37.7 $(-)$ Texas16134Beto O'Rourke(D)Beto O'Rourke(D) 85.8 Jamie Perez(L) 2.4 Mary Gourdoux(G) 4.3 Texas17118Bill Flores(R)William Matta(D) 35.2 Bill Flores(R) 60.8 $(-)$ Texas18118Sheila Jackson Lee(D)Sheila Jackson Lee(D) 73.5 Lori Bartley(R) 23.6 $(-)$ Texas19113openTroy Bonar(L) 8.5 Jodey Arrington(R) 86.7 Mark Lawson(G) 4.8 Texas20160Joaquin Castro(D)Joaquin Castro(D) 79.7 Jeffrey Blunt(L) 15.5 $(-)$ | | | | | | | | | | |
| $ \begin{array}{c ccccccccccccccccccccccccccccccccccc$ | | | | | | | | | | 9.4 |
| Texas1584openVincente Gonzalez(D)57.3Tim Westley(R)37.7(-)Texas16134Beto O'Rourke(D)Beto O'Rourke(D)85.8Jamie Perez(L)2.4Mary Gourdoux(G)4.3Texas17118Bill Flores(R)William Matta(D)35.2Bill Flores(R)60.8(-)Texas18118Sheila Jackson Lee(D)Sheila Jackson Lee(D)73.5Lori Bartley(R)23.6(-)Texas19113openTroy Bonar(L)8.5Jodey Arrington(R)86.7Mark Lawson(G)4.8Texas20160Joaquin Castro(D)Joaquin Castro(D)79.7Jeffrey Blunt(L)15.5(-) | | | | | | | | | | 3.4 |
| $ \begin{array}{c ccccccccccccccccccccccccccccccccccc$ | | | | | | | | | | |
| Texas17118Bill Flores(R)William Matta(D)35.2Bill Flores(R) 60.8 $(-)$ Texas18118Sheila Jackson Lee(D)Sheila Jackson Lee(D)73.5Lori Bartley(R)23.6 $(-)$ Texas19113openTroy Bonar(L)8.5Jodey Arrington(R)86.7Mark Lawson(G)4.8Texas20160Joaquin Castro(D)Joaquin Castro(D)79.7Jeffrey Blunt(L)15.5 $(-)$ | | | | | | | | | | |
| Texas18118Sheila Jackson Lee(D)Sheila Jackson Lee(D)73.5Lori Bartley(R)23.6(-)Texas19113openTroy Bonar(L)8.5Jodey Arrington(R)86.7Mark Lawson(G)4.8Texas20160Joaquin Castro(D)Joaquin Castro(D)79.7Jeffrey Blunt(L)15.5(-) | | | | | | | | | | 4.3 |
| Texas19113openTroy Bonar(L)8.5Jodey Arrington(R)86.7Mark Lawson(G)4.8Texas20160Joaquin Castro(D)Joaquin Castro(D)79.7Jeffrey Blunt(L)15.5(-) | | | | | | | | | | |
| Texas 20 160 Joaquin Castro(D) Joaquin Castro(D) 79.7 Jeffrey Blunt(L) 15.5 (-) | | | | | | | | | | |
| | | | | | | | | | | 4.8 |
| | Texas | 20 | 160 | Joaquin Castro(D) | Joaquin Castro(D) | 79.7 | Jeffrey Blunt(L) | 15.5 | | |

| State | CD | N | Incumbent | Table 9 – continued from Cand1 - Name, Party, an | | Cand2 - Name, Party, and | Vote | Cand3 - Name, Pa | ty and Voto |
|-----------------------------|----------|--------------|---------------------------|-----------------------------------------------------|------------|----------------------------|--------------|------------------|--------------|
| Texas | 21 | 175 | Lamar Smith(R) | Thomas Wakely(D) | 36.4 | Lamar Smith(R) | 57 | (-) | ty, and vote |
| Texas | 21 22 | 126 | Pete Olson(R) | Mark Gibson(D) | 40.5 | Pete Olson(R) | 59.5 | | |
| Texas | 22 | 88 | Will Hurd(R) | Pete P. Gallego(D) | 46.8 | Will Hurd(R) | | (-) | |
| | 23 24 | | | Jan McDowell(D) | | Kenny Marchant(R) | 48.5 | (-) | |
| Texas | | 153 | Kenny Marchant(R) | | 39.3 | | 56.2 | (-) | |
| Texas | 25 | 131 | Roger Williams(R) | Kathi Thomas(D) | 37.7 | Roger Williams(R) | 58.4 | (-) | |
| Texas | 26 | 156 | Michael Burgess(R) | Eric Mauck(D) | 29.6 | Michael Burgess(R) | 66.3 | (-) | |
| Texas | 27 | 115 | Blake Farenthold(R) | Raul (Roy) Barrera(D) | 38.3 | Blake Farenthold(R) | 61.7 | (-) | |
| Texas | 28 | 82 | Henry Cuellar(D) | Henry Cuellar(D) | 66.2 | Zeffen Hardin(R) | 31.3 | (-) | |
| Texas | 29 | 82 | Gene Green(D) | Gene Green(D) | 72.5 | Julio Garza(R) | 24 | (-) | |
| Texas | 30 | 108 | Eddie Bernice Johnson(D) | Eddie Bernice Johnson(D) | 77.9 | Charles Lingerfelt (R) | 19 | (-) | |
| Texas | 31 | 198 | John Carter(R) | Mike Clark(D) | 36.5 | John Carter(R) | 58.4 | (-) | |
| Texas | 32 | 166 | Pete Sessions(R) | Ed Rankin(L) | 19 | Pete Sessions(R) | 71.1 | Gary Stuard(G) | 9.9 |
| Texas | 33 | 71 | Marc Veasey(D) | Marc Veasey(D) | 73.7 | M. Mark Mitchell(R) | 26.3 | (-) | |
| Texas | 34 | 92 | Filemon Vela(D) | Filemon Vela(D) | 62.7 | Rey Gonzalez, Jr.(R) | 37.3 | (-) | |
| Texas | 35 | 143 | Lloyd Doggett(D) | Lloyd Doggett(D) | 63.1 | Susan Narvaiz(R) | 31.6 | (-) | |
| Texas | 36 | 94 | Brian Babin(R) | Hal Ridley Jr.(G) | 11.3 | Brian Babin(R) | 88.7 | (-) | |
| Utah | 1 | 125 | Rob Bishop(R) | Peter C. Clemens(D) | 27.2 | Rob Bishop(R) | 65.4 | (-) | |
| Utah | 2 | 153 | Chris Stewart(R) | Charlene Albarran(D) | 34.1 | Chris Stewart(R) | 61.5 | (-) | |
| Utah | 3 | 121 | Jason Chaffetz(R) | Stephen P. Tryon(D) | 26.7 | Jason Chaffetz(R) | 73.3 | (-) | |
| Utah | 4 | 132 | Mia Love(R) | Doug Owens(D) | 41.7 | Mia Love(R) | 53.5 | (-) | |
| Vermont | 1 | 132 | Peter Welch(D) | Peter Welch(D) | 90 | Erica Clawson(LU) | 10 | (-) | |
| Virginia | 1 | 184 | Robert Wittman(R) | Matt Rowe(D) | 35.8 | Robert Wittman(R) | 60.9 | (-) | |
| | 2 | $184 \\ 148$ | | | 38.3 | | 60.9 61.7 | | |
| Virginia | | | open Delet Certt(D) | Shaun D. Brown(D) | | Scott W. Taylor(R) | | (-) | |
| Virginia | 3 | 189 | Robert $Scott(D)$ | Robert Scott(D) | 66.9 | Marty Williams(R) | 33.1 | (-) | |
| Virginia | 4 | 178 | open | A. Donald McEachin(D) | 57.3 | Michael L. "Mike" Wade(R) | 42.7 | (-) | |
| Virginia | 5 | 143 | open | Jane Dittmar(D) | 41.7 | Tom Garrett(R) | 58.3 | (-) | |
| Virginia | 6 | 196 | Bob Goodlatte(R) | Kai Degner(D) | 33.3 | Bob Goodlatte(R) | 66.7 | (-) | |
| Virginia | 7 | 205 | David $Brat(R)$ | Eileen Bedell(D) | 42.1 | David $Brat(R)$ | 57.9 | (-) | |
| Virginia | 8 | 192 | Don Beyer(D) | Don Beyer(D) | 68.6 | Charles Hernick(R) | 27.4 | (-) | |
| Virginia | 9 | 155 | Morgan Griffith(R) | Derek Kitts(D) | 28.4 | Morgan Griffith(R) | 68.7 | (-) | |
| Virginia | 10 | 255 | Barbara Comstock(R) | LuAnn Bennett(D) | 47.1 | Barbara Comstock(R) | 52.9 | (-) | |
| Virginia | 11 | 163 | Gerald Connolly(D) | Gerald Connolly(D) | | (-) | | (-) | |
| Washington | 1 | 128 | Suzan DelBene(D) | Suzan DelBene(D) | 55.5 | Robert J. Sutherland(R) | 44.5 | (-) | |
| Washington | 2 | 114 | Rick Larson(D) | Rick Larson(D) | 64 | Marc Hennemann(R) | 36 | (-) | |
| Washington | 3 | 172 | Jaime Herrera Beutler(R) | Jim Moeller(D) | 38.6 | Jaime Herrera Beutler(R) | 61.4 | (-) | |
| Washington | 4 | 85 | Dan Newhouse(R) | Clint Didier(R) | 42.6 | Dan Newhouse(R) | 57.4 | (-) | |
| Washington | 5 | 172 | Cathy McMorris Rodgers(R) | Joe Pakootas(D) | 40.5 | Cathy McMorris Rodgers(R) | 59.5 | (-) | |
| Washington | 6 | 173 | Derek Kilmer(D) | Derek Kilmer(D) | 61.7 | Todd A. Bloom(R) | 38.3 | (-) | |
| Washington | 7 | 187 | open | Pramila Jayapal(D) | 56.1 | Brady Pinero Walkinshaw(D) | 43.9 | (-) | |
| Washington | 8 | 98 | Dave Reichert(R) | Tony Ventrella(D) | 43.9 | Dave Reichert(R) | 60 | (-) | |
| Washington | 9 | 156 | Adam Smith(D) | Adam Smith(D) | 43.9 | Doug Basler(R) | 27 | (-) | |
| Washington | 10 | 159 | Denny Heck(D) | Denny Heck(D) | 40 73 | Jim Postma(R) | 41.3 | (-) | |
| Washington West Virginia | 10 | $139 \\ 135$ | David McKinley(R) | Mike Manypenny(D) | 73 58.7 | David McKinley(R) | 41.3 69 | | |
| | | | | | | | | (-) | |
| West Virginia | 2 | 146 | Alex Mooney(R) | Mark Hunt(D) | 31 | Alex Mooney(R) | 58.2 | (-) | |
| West Virginia | 3 | 148 | Evan Jenkins(R) | Matt Detch(D) | 41.8 | Evan Jenkins(R) | 67.9 | (-) | 0.1 |
| Wisconsin | 1 | 162 | Paul Ryan(R) | Ryan Solen(D) | 24 | Paul Ryan(R) | 65 | Jason Lebeck(L) | 2.1 |
| Wisconsin | 2 | 203 | Mark Pocan(D) | Mark Pocan(D) | 30.2 | Peter Theron(R) | 31.3 | (-) | |
| Wisconsin | 3 | 158 | Ron Kind(D) | Ron Kind(D) | 68.7 | (-) | | (-) | |
| Wisconsin | 4 | 163 | Gwen Moore(D) | Gwen Moore(D) | 77 | Andy Craig(L) | 11.3 | (-) | |
| Wisconsin | 5 | 161 | Jim Sensenbrenner(R) | Khary Penebaker(D) | 29.3 | Jim Sensenbrenner(R) | 66.8 | (-) | |
| Wisconsin | 6 | 186 | Glenn Grothman(R) | Sarah Lloyd(D) | 37.3 | Glenn Grothman(R) | 57.2 | (-) | |
| Wisconsin | 7 | 147 | Sean Duffy(R) | Mary Hoeft(D) | 38.2 | Sean Duffy(R) | 61.8 | (-) | |
| Wisconsin | 8 | 174 | open | Tom Nelson(D) | 37.3 | Mike Gallagher(R) | 62.7 | (-) | |
| Wyoming | 1 | 99 | open | Ryan Greene(D) | 30.1 | Liz Cheney(R) | 62.2 | (-) | |

Part V

Cross-reference

Variable Listing, in order of appearance in dataset. Open response items included.

| Variable | Label Name |
|-----------------------|-----------------------------------------|
| V101 | Case ID |
| commonweight | Common content weights |
| $common weight_post$ | Common content weights (post survey) |
| lookupzip | Pre Election Survey Respondent Zip Code |
| inputstate | Pre Election State Name |
| cdid113 | CD 113th/114th Congress- post |
| cdid115 | CD 115th Congress - post |
| countyfips | County FIPS code |
| countyname | County Name |
| $inputstate_post$ | Post Election State Name |
| cdid113_post | CD 113th/114th Congress |
| cdid115_post | CD 115th Congress |
| countyfips_post | County FIPS code- post |
| countyname_post | County Name- post |
| birthyr | Birth Year |
| gender | Gender |
| sexuality | Sexual Orientation |
| trans | Transgender |
| educ | Education |
| edloan | Student debtor |
| votereg | Voter Registration Status |
| regzip | Zip code where registered |
| votereg_f | Registered to vote |
| race | Race |

Table 10: List of Variables

| Variable | Label |
|-----------------------|-----------------------------------------------------------------------|
| race_other | Race, other |
| $multrace_1$ | Multi-racial - White |
| multrace_2 | Multi-racial - Black |
| multrace_3 | Multi-racial - Hispanic |
| multrace_4 | Multi-racial - Asian |
| multrace_5 | Multi-racial - Native American |
| multrace_8 | Multi-racial - Middle Eastern |
| multrace_97 | Multi-racial - Other |
| multrace_98 | Multi-racial - Don't know |
| multrace_99 | Multi-racial - None of these |
| hispanic | Spanish, Latino or Hispanic origin or descent |
| Hispanic_origin_1 | Hispanic_origin - No country in Particular |
| Hispanic_origin_2 | Hispanic_origin - United States |
| Hispanic_origin_3 | Hispanic_origin - Mexico |
| Hispanic_origin_4 | Hispanic_origin - Puerto Rico |
| Hispanic_origin_5 | Hispanic_origin - Cuba |
| Hispanic_origin_6 | Hispanic_origin - Dominican Republic |
| Hispanic_origin_7 | Hispanic_origin - South America |
| Hispanic_origin_8 | Hispanic_origin - Central America |
| Hispanic_origin_9 | Hispanic_origin - Caribbean |
| Hispanic_origin_10 | Hispanic_origin - Spain |
| Hispanic_origin_11 | Hispanic_origin - Other |
| Hispanic_origin_12 | Hispanic_origin - I am not of Latino, Hispanic or Spanish Heritage |
| $Hispanic_{origin_t}$ | Hispanic_origin - None |
| Asian_origin_1 | Asian_origin - No Country in Particular |
| Asian_origin_2 | Asian_origin - United States |
| Asian_origin_3 | Asian_origin - China |
| Asian_origin_4 | Asian_origin - Japan |
| Asian_origin_5 | Asian_origin - India |
| | |

| Variable | Label |
|-----------------|-------------------------------------------|
| Asian_origin_6 | Asian_origin - Philippines |
| Asian_origin_7 | Asian_origin - Taiwan |
| Asian_origin_8 | Asian_origin - Korea |
| Asian_origin_9 | Asian_origin - Vietnam |
| Asian_origin_10 | Asian_origin - Pakistan |
| Asian_origin_11 | Asian_origin - Hmong |
| Asian_origin_12 | Asian_origin - Cambodia |
| Asian_origin_13 | Asian_origin - Thailand |
| Asian_origin_14 | Asian_origin - Other |
| Asian_origin_15 | Asian_origin - I am not of Asian Heritage |
| Asian_origin_t | Asian_origin - None |
| employ | Employment Status |
| employ_t | Employment Status - open |
| hadjob | Had a Job |
| whatkindofwork | \$whatkindofworktext |
| jobactivities | \$jobactivitiestext |
| industryclass | Industry classification |
| phone | Phone Service |
| internethome | Internet Access at Home |
| internetwork | Internet Access at Work |
| marstat | Marital Status |
| pid7 | 7 point party ID |
| pid3 | 3 point Party ID |
| pid3_t | 3 point party ID - other |
| ideo5 | Ideology |
| pew_bornagain | Born Again (Pew version) |
| pew_religimp | Importance of Religion (Pew Version) |
| pew_churatd | Church attendance (Pew Version) |
| pew_prayer | Frequency of Prayer (Pew Version) |
| religpew | Pew religion |
| | |

| Variable | Label |
|-----------------------------------|------------------------------------------------|
| religpew_t | Pew religion - open |
| religpew_protestant | Protestant Church |
| $religpew_protestant_t$ | Protestant Church - open |
| religpew_baptist | Baptist Church - open |
| $religpew_baptist_t$ | Baptist Church - open |
| religpew_methodist | Methodist Church |
| religpew_methodist_t | Methodist Church - open |
| religpew_nondenom | Nondenominational or Independent Church |
| religpew_nondenom_t | Nondenominational or Independent Church - open |
| religpew_lutheran | Lutheran Church |
| $religpew_lutheran_t$ | Lutheran Church - open |
| $\operatorname{religpew_presby}$ | Presyterian Church |
| $religpew_presby_t$ | Presyterian Church - open |
| $relignew_pentecost$ | Pentecostal Church |
| religpew_pentecost_t | Pentecostal Church - open |
| religpew_episcop | Episcopal Church |
| religpew_episcop_t | Episcopal Church - open |
| relgipew_christian | Christian Church |
| relgipew_christian_t | Christian Church - open |
| religpew_congreg | Congregational Church |
| religpew_congreg_t | Congregational Church - open |
| religpew_holiness | Holiness Church |
| religpew_holiness_t | Holiness Church - open |
| religpew_reformed | Reformed Church |
| religpew_reformed_t | Reformed Church - open |
| relgipew_advent | Adventist Church |
| $relgipew_advent_t$ | Adventist Church - open |
| religpew_catholic | Catholic Church |
| religpew_catholic_t | Catholic Church - open |
| religpew_mormon | Mormon Church |
| | |

| Variable | Label |
|-------------------------------------|----------------------------------------------------|
| religpew_mormon_t | Mormon Church - open |
| $\operatorname{religpew_orthodox}$ | Orthodox Church |
| $religpew_orthodox_t$ | Orthodox Church - open |
| religpew_jewish | Jewish Group |
| religpew_jewish_t | Jewish Group - open |
| religpew_muslim | Muslim Group |
| religpew_muslim_t | Muslim Group - open |
| religpew_buddhist | Budhist Group |
| religpew_buddhist_t | Budhist Group - open |
| religpew_hindu | Hindu Group |
| religpew_hindu_t | Hindu Group - open |
| child18 | Child under 18 years |
| child18num | Number of children under 18 |
| newsint | Political Interest |
| faminc | Family Income |
| ownhome | Home ownership |
| ownhome_t | Home ownership - open |
| citylength_1 | Current city residence length - Years |
| citylength_2 | Current city residence length - Months |
| milstat_1 | Military Household - I am |
| milstat_2 | Military Household - Family |
| milstat_3 | Military Household - I served previously |
| milstat_4 | Military Household - Family served previously |
| milstat_5 | Military Household - None |
| immstat | Citizen |
| union | Labor union member |
| unionhh | Family labor union member |
| investor | Stock Ownership |
| heathins2 | Purchase health insurance thru exchange |
| $healthins_1$ | Health Insurance - Yes, through my job or a family |
| | |

| Variable | Label | | |
|---------------------|----------------------------------------------------------------------------------|--|--|
| healthins_2 | Health Insurance - Yes, through a government | | |
| healthins_3 | Health Insurance - Yes, through my school | | |
| healthins_4 | Health Insurance - Yes, I purchase my own | | |
| healthins_5 | Health Insurance - Not Sure | | |
| healthins_6 | Health Insurance - No | | |
| CC16_300_1 | Media Use - Blog | | |
| CC16_300_2 | Media Use - TV | | |
| CC16_300_3 | Media Use - Newspaper | | |
| CC16_300_4 | Media Use - Radio | | |
| CC16_300_5 | Media Use - Social Media | | |
| CC16_300_6 | Media Use - None | | |
| CC16_300b | Watch local news, national news or both | | |
| CC16_300c | Read print news, online news or both | | |
| CC16_300d_1 | Social Media - Posted a story, photo, video or link about | | |
| 0010_5000_1 | politics | | |
| CC16_300d_2 | Social Media - Posted a comment about politics | | |
| CC16_300d_3 | Social Media - Read a story or watched a video about politics | | |
| $CC16_{-}300d_{-}4$ | Social Media - Followed a political event | | |
| CC16_300d_5 | Social Media - Forwarded a story, photo, video or link about politics to friends | | |
| CC16_301a | Most Important Problem - Gun control | | |
| CC16_301b | Most Important Problem - Abortion | | |
| CC16_301c | Most Important Problem - Taxes | | |
| CC16_301d | Most Important Problem - Immigration | | |
| CC16_301e | Most Important Problem - Budget deficit | | |
| CC16_301f | Most Important Problem - Defense spending | | |
| CC16_301g | Most Important Problem - Social security | | |
| CC16_301h | Most Important Problem - Environment | | |
| CC16_301i | Most Important Problem - Jobs | | |
| CC16_301j | Most Important Problem - Crime | | |
| | | | |

| Variable | Label |
|-------------|---------------------------------------------------------|
| CC16_301k | Most Important Problem - National security |
| CC16_3011 | Most Important Problem - Race relations |
| CC16_301m | Most Important Problem - Health care |
| CC16_301n | Most Important Problem - Gay marriage |
| CC16_3010 | Most Important Problem - Government Corruption |
| CC16_302 | National Economy |
| CC16_303 | Past year - household income |
| CC16_304 | Next year - household income |
| CC16_305_1 | Past four years - Married |
| CC16_305_2 | Past four years - Lost a job |
| CC16_305_3 | Past four years - Finished school |
| CC16_305_4 | Past four years - Retired |
| CC16_305_5 | Past four years - Divorced |
| CC16_305_6 | Past four years - Had a child |
| CC16_305_7 | Past four years - Taken a new job |
| CC16_305_8 | Past four years - Been issued a traffic ticket |
| CC16_305_9 | Past four years - Been a victim of a crime |
| CC16_305_10 | Past four years - Visited an emergency room |
| CC16_305_11 | Past four years - Received a raise at work |
| CC16_307 | Police make R feel safe |
| CC16_312_1 | Do not get involved |
| CC16_312_2 | Send food, medicine and other aid to countries affected |
| CC16_312_3 | Provide arms to those opposing ISIS |
| CC16_312_4 | Enforce a no-fly zone |
| CC16_312_5 | Use drones and aircraft to bomb ISIS troops |
| CC16_312_6 | Send military support staff (non-combat) |
| CC16_312_7 | Send significant force to fight ISIS |
| CC16_320a | Approve of Job - Obama |
| CC16_320b | Approve of Job - Congress |
| CC16_320c | Approve of Job - Supreme Court |

| Variable | Label |
|------------|----------------------------------------------------------------------------------------------------------------------------------------------------------------------|
| CC16_320d | Approve of Job - Governor |
| CC16_320e | Approve of Job - Legislature |
| CC16_321a | Party of Government Knowledge - Reps |
| CC16_321b | Party of Government Knowledge - Senate |
| CC16_321c | Party of Government Knowledge - State Senate |
| CC16_321d | Party of Government Knowledge - Lower Chamber |
| CC16_322a | Party Recall + Name Recognition - Governor |
| CC16_322b | Party Recall + Name Recognition - Senator 1 |
| CC16_322c | Party Recall + Name Recognition - Senator 2 |
| CC16_322d | Party Recall + Name Recognition - Rep |
| CC16_320f | Approve of Job - Rep |
| CC16_320g | Approve of Job - Senator 1 |
| CC16_320h | Approve of Job - Senator 2 |
| CC16_316 | Vote 2012 |
| CC16_326 | President 2012 |
| CC16_326_t | President 2012 - open |
| CC16_327 | Vote primary 2016 |
| CC16_328 | Vote primary 2016 candidate |
| CC16_330a | Gun Control - Background checks for all sales, including at gun shows and over the Internet |
| CC16_330b | Gun Control - Prohibit state and local governments from pub- lishing the names and addresses of all gun owners |
| CC16_330d | Gun Control - Ban assault rifles |
| CC16_330e | Gun Control - Make it easier for people to obtain concealed- carry permit |
| CC16_331_1 | Immigration - Grant legal status to all illegal immigrants who have held jobs and paid taxes for at least 3 years, and not been convicted of any felony crimes |
| CC16_331_2 | Immigration - Increase the number of border patrols on the U.SMexican border |

| $(T_1)_{10}$ | 1 | C | • | |
|--------------|-----------|------|----------|-------------------|
| Table 10 – | continued | trom | previous | nage |
| 10010 10 | comunaca | mom | provious | Pu _S c |

| Label | | | | |
|-------------------------------------------------------------------------------------------------------------------------------------------------------------------------------------------|--|--|--|--|
| Immigration - Grant legal status to people who were brought to the US illegally as children, but who have graduate from a U.S. high school | | | | |
| Immigration - Fine U.S. businesses that hire illegal immigrants | | | | |
| Immigration - Admit no refugees from Syria | | | | |
| Immigration - Increase the number of visas for overseas work- ers to work in the U.S. | | | | |
| Immigration - Identify and deport illegal immigrants | | | | |
| Immigration - Ban Muslims from immigrating to the U.S. | | | | |
| Immigration - None of these | | | | |
| Abortion Policies - Always allow a woman to obtain an abor- tion as a matter of choice | | | | |
| Abortion Policies - Permit abortion only in case of rape, incest or when the woman's life is in danger | | | | |
| Abortion Policies - Prohibit all abortions after the 20th week of pregnancy | | | | |
| Abortion Policies - Allow employers to decline coverage of abortions in insurance plans | | | | |
| Abortion Policies - Prohibit the expenditure of funds autho- rized or appropriated by federal law for any abortion | | | | |
| Abortion Policies - Make abortions illegal in all circumstances | | | | |
| Environment Policies - Give Environmental Protection Agency power to regulate Carbon Dioxide emissions | | | | |
| Environment Policies - Raise required fuel efficiency for the average automobile from 25 mpg to 35 mpg | | | | |
| Environment Policies - Require a minimum amount of renew- able fuels (wind, solar, and hydroelectric) in the generation of electricity even if electricity prices increase somewhat | | | | |
| Environment Policies - Strengthen enforcement of the Clean Air Act and Clean Water even if it costs US jobs | | | | |
| Crime Policies - Eliminate mandatory minimum sentences for non-violent drug offenders | | | | |
| Crime Policies - Require police officers to wear body cameras that record all of their activities while on duty | | | | |
| | | | | |

| TT 1 1 1 0 | 1 | C | • | |
|------------|-----------|------|-------------|------|
| Table 10 – | continued | trom | previous | page |
| 10010 10 | contracta | | provide and | P~0~ |

| Variable | Label |
|------------|------------------------------------------------------------------------------------------------------------------------------|
| CC16_334c | Crime Policies - Increase the number of police on the street by 10 percent, even if it means fewer funds for other public |
| | services |
| CC16_334d | Crime Policies - Increase prison sentences for felons who have already committed two or more serious or violent crimes |
| CC16_335 | Gay Marriage |
| CC16_337_1 | Budget Priorities - Cut Defense Spending |
| CC16_337_2 | Budget Priorities - Cut Domestic Spending |
| CC16_337_3 | Budget Priorities - Raise Taxes |
| CC16_340a | Ideology - Yourself |
| CC16_340b | Ideology - Governor |
| CC16_340c | Ideology - Obama |
| CC16_340d | Ideology - Hillary Clinton |
| CC16_340e | Ideology - Donald Trump |
| CC16_340f | Ideology- Merrick Garland |
| CC16_340g | Ideology - The Democratic Party |
| CC16_340h | Ideology - The Republican Party |
| CC16_340i | Ideology - The United States Supreme Court |
| CC16_340j | Ideology - \$CurrentSen1Name |
| CC16_340k | Ideology - \$CurrentSen2Name |
| CC16_3401 | Ideology - \$SenCand1Name |
| CC16_340m | Ideology - \$SenCand2Name |
| CC16_340n | Ideology - \$HouseCand1Name |
| CC16_340o | Ideoogy - \$HouseCand2Namde |
| CC16_340p | Ideology - House member |
| CC16_350 | SC_Appointments |
| CC16_351A | For or Against - Congress - Approve Garland Nominations |
| CC16_351B | For or Against - Congress - Trans-Pacific Partnership Act |
| CC16_351C | For or Against - Congress - USA Freedom Act |
| CC16_351D | For or Against - Congress - Trade Adjustment Assistence Act |
| CC16_351E | For or Against - Congress- Education Reform |
| | |

| Variable | Label |
|-------------|----------------------------------------------------------------------------|
| CC16_351F | For or Against - Congress - Highway and Transportation Funding Act |
| CC16_351G | For or Against - Congress - Iran Sanctions Act |
| CC16_351H | For or Against - Congress - Medicare Accountability and Cost Reform Act |
| CC16_351I | For or Against - Congress - Repeal Affordable Care Act |
| CC16_351K | For or Against - Congress - Minimum wage |
| CC16_360 | Party Registration |
| CC16_361 | Residence |
| CC16_364 | Does R Intend to Vote in 2016 |
| CC16_364b | Pres vote |
| CC16_364b_t | Pres vote - open |
| CC16_364c | Pres pref |
| CC16_364c_t | Pres pref - open |
| CC16_365 | Senator pref |
| CC16_365_t | Senator pref - open |
| CC16_365a | Senator pref 2nd choice |
| CC16_365a_t | Senator pref 2nd choice- open |
| CC16_365x | Senate vote |
| CC16_365x_t | Senate vote- open |
| CC16_366 | Governor pref |
| CC16_366_t | Governor pref - open |
| CC16_366x | Governor vote |
| CC16_366x_t | Governor vote- open |
| CC16_366a | Governor pref 2nd choice |
| CC16_366a_t | Governor pref 2nd choice - open |
| CC16_367 | House pref |
| CC16_367_t | House pref - open |
| CC16_367a | House pref 2nd choice |
| CC16_367a_t | House pref 2nd choice - open |
| | |

| Variable | Label |
|--------------|-----------------------------------------------------------|
| CC16_367x | House vote |
| CC16_367x_t | House vote - open |
| votereg_post | Voter Registration Status |
| CC16_401 | Voted 2016 |
| CC16_402a | Main reason didn't vote |
| CC16_402a_t | Main reason didn't vote - open |
| CC16_402b | Second reason didn't vote |
| CC16_402b_t | Second reason didn't vote - open |
| CC16_403 | Vote in person or by mail |
| CC16_403b | Vote at precinct polling place or vote center |
| CC16_404 | Voting length wait time |
| CC16_404_t | Voting length wait time - open |
| CC16_405 | Registered to vote on Election Day |
| CC16_406a | Problem with voter registration or ID when trying to vote |
| CC16_406b_1 | Problem with voting - ID |
| CC16_406b_2 | Problem with voting - Registration |
| CC16_406b_3 | Problem with voting - Wrong Place |
| CC16_406b_4 | Problem with voting - Other |
| CC16_406b_t | Problem with voting - open |
| CC16_406c | Allowed to vote |
| CC16_407a | Feel intimidated voting |
| CC16_407b | Why intimidated voting |
| CC16_410a | President vote |
| CC16_410a_t | President vote |
| CC16_410b | Senator vote |
| CC16_410b_t | Senator vote - open |
| CC16_411 | Governor vote |
| CC16_411_t | governor vote - open |
| CC16_412 | House vote |
| CC16_412_t | House vote - open |
| | |

| Variable | Label |
|----------------|------------------------------------------------------------------------|
| CC16_410a_nv | President prefer |
| CC16_410a_nv_t | President prefer - open |
| CC16_410b_nv | Senator prefer |
| CC16_410b_nv_t | Senator prefer - open |
| CC16_411_nv | Governor prefer |
| CC16_411_nv_t | Governor prefer |
| CC16_412_nv | House vote |
| CC16_412_nv_t | House vote - open |
| CC16_413a | Vote in state elections - Attorney General |
| CC16_413b | Vote in state elections - Secretary of State |
| CC16_413c | Vote in state elections - \$inputstate State Senator |
| CC16_413d | Vote in state elections - \$LowerChamberName |
| CC16_414_1 | Approve use of US military - ensure the supply of oil |
| CC16_414_2 | Approve use of US military - destroy a terrorist camp |
| CC16_414_3 | Approve use of US military - Intervene in a region |
| CC16_414_4 | Approve use of US military - assist the spread of democracy |
| CC16_414_5 | Approve use of US military - Protect allies from foreign attack |
| CC16_414_6 | Approve use of US military - Help the UN uphold interna- tional law |
| CC16_414_7 | Approve use of US military - None of the above |
| CC16_415r | Budget deficit - spending cuts vs tax increases |
| CC16_416r | Raise taxes - income tax vs sales tax |
| CC16_417a_1 | Past Year - Attend local political meetings |
| CC16_417a_2 | Past Year - Put up a politcal sign |
| CC16_417a_3 | Past Year - Work for a candidate or campaign |
| CC16_417a_4 | Past Year - Donate money to a candidate, campaign or polit- |
| 0010_1118_1 | ical organization |
| CC16_417a_5 | Past Year - Donate blood |
| CC16_417a_6 | Past Year - None of these |
| $CC16_417bx_1$ | Donated Money to - Candidate for President |

| Variable | Label |
|---------------|-------------------------------------------------------------------------------------|
| CC16_417bx_2 | Donated Money to - Candidate for U.S. Senate in my state |
| CC16_417bx_3 | Donated Money to - Candidate for U.S. Senate in another state |
| CC16_417bx_4 | Donated Money to - Candidate for U.S. House in my state |
| CC16_417bx_5 | Donated Money to - Candidate for U.S. House in another state |
| CC16_417bx_6 | Donated Money to - Candidate for state office |
| CC16_417bx_7 | Donated Money to - Political party committee (such as the DNC or RNC) |
| CC16_417bx_8 | Donated Money to - Political action committee at work |
| CC16_417bx_9 | Donated Money to - Political group (not at your work) |
| CC16_417bx_10 | Donated Money to - Other [CC417bx_t] |
| CC16_417bx_t1 | Donate money - Political group not at work - open |
| CC16_417bx_t2 | Donate money - other - open |
| CC16_417c | Amount contribute to all candidates/committees |
| CC16_417d_1 | How many of the above statements are true for you? |
| CC16_417d_2 | How many of the above statements are true for you? |
| CC16_417e_1 | Campaign contributions are an effective way to influence pub- lic policy |
| CC16_417e_2 | Campaign contributions are an effective way to help my business/industry |
| CC16_417e_3 | Campaign contributions allow me to be part of a network with other contributors |
| CC16_417e_4 | I prefer to give directly to candidates rather than contribute money to a politi |
| CC16_417e_5 | For anyone who can afford to contribute, it is a civic duty to contribute financ |
| CC16_425a | Contacted by candidate/political org |
| CC416_25b_1 | Candidate/campaign contact - in person |
| CC416_25b_2 | Candidate/campaign contact - Phone call |
| CC416_25b_3 | Candidate/campaign contact - Email or text message |
| CC416_25b_4 | Candidate/campaign contact - Letter or post card |

| TT 11 10 | . • 1 | C | • | |
|--------------|-----------|---------|----------|------|
| Table $10 -$ | continued | trom | previous | page |
| 10010 10 | comunaca | II OIII | provious | Pase |

| Variable | Label |
|-------------------|---------------------------------------------------------------------------|
| CC16_418a | Ever run for elective office |
| $CC16_418bx_1$ | Run for Office - School Board |
| CC16_418bx_2 | Run for Office - Other local board or commission (e.g. zoning commission) |
| CC16_418bx_3 | Run for Office - City Council |
| CC16_418bx_4 | Run for Office - Mayor |
| CC16_418bx_5 | Run for Office - City or District Attorney |
| CC16_418bx_6 | Run for Office - Countywide office (e.g. supervisor) |
| CC16_418bx_7 | Run for Office - State legislature |
| CC16_418bx_8 | Run for Office - Statewide office |
| CC16_418bx_9 | Run for Office - Federal legislature (U.S. House or Senate) |
| CC16_418bx_10 | Run for Office - Judge |
| CC16_418bx_11 | Run for Office - Other |
| CC16_418b_t | Run for office - open |
| CC16_421a | 3 pt party ID |
| CC16_421_t | 3 pt party ID- open |
| CC16_421_dem | Party ID Dem Strength |
| CC16_421_rep | Party ID Rep Strength |
| CC16_421b | Party ID lean |
| CC16_422c | Racism - angry racist exists |
| CC16_422d | Racism - white people have advantages |
| CC16_422e | Racism - fearful of people of other races |
| CC16_422f | Racism - racial problems are rare, isoluated situations |
| CC16_423a | Race/ethnicity politicians - \$HouseCand1Name |
| CC16_423b | Race/ethnicity politicians - \$HouseCand2Name |
| CC16_423c | Race/ethnicity politicans - \$CurrentHouseName |
| $CC16_423a_other$ | Race/ethnicity politicians - \$HouseCand1Name - open |
| $CC16_423b_other$ | Race/ethnicity politicians - \$HouseCand2Name - open |
| CC16_423c_other | Race/ethnicity politicans - \$CurrentHouseName - open |
| CC16_426_1 | State spending - Welfare |

| Variable | Label |
|---------------------|--------------------------------------------------------|
| CC16_426_2 | State spending - health care |
| CC16_426_3 | State spending - education |
| CC16_426_4 | State spending - law enforcement |
| CC16_426_5 | State spending - transportation/infrastructure |
| CC16_427_a | Grade local community - the schools |
| CC16_427_b | Grade local community - the police |
| CC16_427_c | Grade local community - the roads |
| CC16_427_d | Grade local community - zoning and development |
| CC16_427_e | Grade local community - the mayor or town/city manager |
| CC16_427_f | Grade local community - the town/city council |
| CurrentGovName | Current Governor Name |
| CurrentGovParty | Current Governor Party |
| CurrentHouseGender | Current House Gender |
| CurrentHouseName | Current House Name |
| CurrentHouseParty | Current House Party |
| CurrentSen1Gender | Current Senate 1 Gender |
| CurrentSen1Name | Current Senate 1 Name |
| CurrentSen1Party | Current Senate 1 Party |
| CurrentSen2Gender | Current Senate 2 Gender |
| CurrentSen2Name | Current Senate 2 Name |
| CurrentSen2Party | Current Senate 2 Party |
| GovCand1Incumbent | Governor Candidate 1 Incumbent |
| GovCand1Name | Governor Candidate 1 Name |
| GovCand1Party | Governor Candidate 1 Party |
| GovCand2Name | Governor Candidate 2 Name |
| GovCand2Party | Governor Candidate 2 Party |
| GovCand3Name | Governor Candidate 3 Name |
| GovCand3Party | Governor Candidate 3 Party |
| HouseCand1Incumbent | House Candidate 1 Incumbent |
| HouseCand1Name | House Candidate 1 Name |
| | |

| | Table 10 – continued from previous page |
|---------------------|-----------------------------------------|
| Variable | Label |
| HouseCand1Party | House Candidate 1 Party |
| HouseCand2Incumbent | House Candidate 2 Incumbent |
| HouseCand2Name | House Candidate 2 Name |
| HouseCand2Party | House Candidate 2 Party |
| HouseCand3Name | House Candidate 3 Name |
| HouseCand3Party | House Candidate 3 Party |
| HouseCand4Name | House Candidate 4 Name |
| HouseCand4Party | House Candidate 4 Party |
| HouseCand5Name | House Candidate 5 Name |
| HouseCand5Party | House Candidate 5 Party |
| HouseCand6Name | House Candidate 6 Name |
| HouseCand6Party | House Candidate 6 Party |
| HouseCand7Name | House Candidate 7 Name |
| HouseCand7Party | House Candidate 7 Party |
| HouseCand8Name | House Candidate 8 Name |
| HouseCand8Party | House Candidate 8 Party |
| HouseCand9Name | House Candidate 9 Name |
| HouseCand9Party | House Candidate 9 Party |
| HouseCand10Name | House Candidate 10 Name |
| HouseCand10Party | House Candidate 10 Party |
| HouseCand11Name | House Candidate 11 Name |
| HouseCand11Party | House Candidate 11 Party |
| LegName | Legislature name |
| LowerChamberName | Lower chamber name |
| SenCand1Incumbent | Senate Candidate 1 Incumbent |
| SenCand1Name | Senate Candidate 1 Name |
| SenCand1Party | Senate Candidate 1 Party |
| SenCand2Incumbent | Senate Candidate 2 Incumbent |
| SenCand2Name | Senate Candidate 2 Name |
| SenCand2Party | Senate Candidate 2 Party |
| | |

| Variable | Label |
|--------------------------|---------------------------------------|
| SenCand3Name | Senate Candidate 3 Name |
| SenCand3Party | Senate Candidate 3 Party |
| SenCand4Name | Senate Candidate 4 Name |
| SenCand4Party | Senate Candidate 4 Party |
| CurrentGovParty_post | Current Governor Party - post |
| CurrentHouseGender_post | Current House Gender - post |
| CurrentHouseName_post | Current House Name - post |
| CurrentHouseParty_post | Current House Party - post |
| CurrentSen1Gender_post | Current Senate 1 Gender - post |
| CurrentSen1Name_post | Current Senate 1 Name - post |
| CurrentSen1Party_post | Current Senate 1 Party - post |
| CurrentSen2Gender_post | Current Senate 2 Gender - post |
| CurrentSen2Name_post | Current Senate 2 Name - post |
| CurrentSen2Party_post | Current Senate 2 Party - post |
| GovCand1Incumbent_post | Governor Candidate 1 Incumbent - post |
| GovCand1Name_post | Governor Candidate 1 Name - post |
| GovCand1Party_post | Governor Candidate 1 Party - post |
| GovCand2Incumbent_post | Governor Candidate 2 Incumbent - post |
| GovCand2Name_post | Governor Candidate 2 Name - post |
| GovCand2Party_post | Governor Candidate 2 Party - post |
| GovCand3Name_post | Governor Candidate 3 Name - post |
| GovCand3Party_post | Governor Candidate 3 Party - post |
| HouseCand1Incumbent_post | House Candidate 1 Incumbent - post |
| HouseCand1Name_post | House Candidate 1 Name - post |
| HouseCand1Party_post | House Candidate 1 Party - post |
| HouseCand2Incumbent_post | House Candidate 2 Incumbent - post |
| HouseCand2Name_post | House Candidate 2 Name - post |
| HouseCand2Party_post | House Candidate 2 Party - post |
| HouseCand3Name_post | House Candidate 3 Name - post |
| HouseCand3Party_post | House Candidate 3 Party - post |
| | |

| Variable | Label |
|-------------------------------|-------------------------------------|
| HouseCand4Name_post | House Candidate 4 Name - post |
| $House Cand4 Party_post$ | House Candidate 4 Party - post |
| $House Cand5 Name_post$ | House Candidate 5 Name - post |
| $House Cand5 Party_post$ | House Candidate 5 Party - post |
| ${\rm HouseCand6Name_post}$ | House Candidate 6 Name - post |
| ${\rm HouseCand6Party_post}$ | House Candidate 6 Party - post |
| $House Cand7 Name_post$ | House Candidate 7 Name - post |
| $House Cand7 Party_post$ | House Candidate 7 Party - post |
| $House Cand8 Name_post$ | House Candidate 8 Name - post |
| $House Cand8 Party_post$ | House Candidate 8 Party - post |
| $House Cand8 Name_post$ | House Candidate 9 Name - post |
| $House Cand9 Party_post$ | House Candidate 9 Party - post |
| $House Cand9 Name_post$ | House Candidate 10 Name - post |
| $House Cand 10 Party_post$ | House Candidate 10 Party - post |
| $House Cand 10 Name_post$ | House Candidate 11 Name - post |
| $House Cand 11 Party_post$ | House Candidate 11 Party - post |
| $House Cand 11 Name_post$ | House Candidate 4 Name - post |
| $LegName_post$ | Legislature name - post |
| LowerChamberName_post | Lower chamber name - post |
| $SenCand1Incumbent_post$ | Senate Candidate 1 Incumbent - post |
| SenCand1Name_post | Senate Candidate 1 Name - post |
| SenCand1Party_post | Senate Candidate 1 Party - post |
| $SenCand2Incumbent_post$ | Senate Candidate 2 Incumbent - post |
| SenCand2Name_post | Senate Candidate 2 Name - post |
| $SenCand2Party_post$ | Senate Candidate 2 Party - post |
| $SenCand3Name_post$ | Senate Candidate 3 Name - post |
| $SenCand3Party_post$ | Senate Candidate 3 Party - post |
| $SenCand4Name_post$ | Senate Candidate 4 Name - post |
| SenCand4Party_post | Senate Candidate 4 Party - post |
| $starttime_post$ | Interview Start Time- post |
| | |

| Table | 10 - | – continued | from | nrevious | nage |
|-------|------|-------------|------|----------|------|
| Table | 10 | commutu | nom | previous | page |

| Variable | Label | |
|------------------|--------------------------|--|
| $endttime_post$ | Interview End Time- post | |
| $starttime_pre$ | Interview Start Time | |